Big Walnut Local School District

Monthly Financial Report

for the month ended April 30, 2023



Prepared By: Darren Jenkins Treasurer

Table of Contents

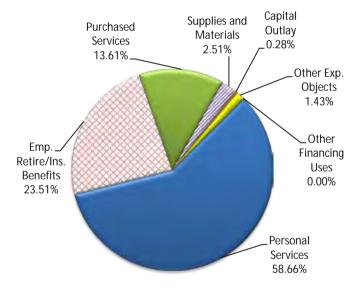
<u>Description</u>	<u>Page</u>
Pie Chart of Estimated Revenue and Expenditures for fiscal years 2022-23 and 2012-13	1
Comparison of Fiscal Year 2023 YTD Estimated Revenue and Expenditures with Fiscal Year 2023 YTD Actuals	2
Variance Analysis	
Comparison of Monthly Ending Cash Balances	4 & 5
Comparison of Monthly and Total Revenues & Other Financing Sources	6 & 7
Comparison of Monthly and Total General Property Tax (Real Estate)	8 & 9
Comparison of Monthly and Total Tangible Personal Property Tax (PUPP)	10 & 11
Comparison of Monthly and Total Income Tax	12 & 13
Comparison of Monthly and Total State Grants-in-Aid (Unrestricted & Restricted)	14 & 15
Comparison of Monthly and Total State Property Tax Allocations	16 & 17
Comparison of Monthly and Total Other Revenues & Other Financing Sources	18 & 19
Comparison of Monthly and Total Expenditures & Other Financing Uses	20 & 21
Comparison of Monthly and Total Personal Services (Salaries & Wages)	22 & 23
Comparison of Monthly and Total Employees' Retirement/Insurance Benefits	24 & 25
Comparison of Monthly and Total Purchased Services	26 & 27
Comparison of Monthly and Total Supplies and Materials	28 & 29
Comparison of Monthly and Total Capital Outlay	30 & 31
Comparison of Monthly and Total Other Expenditure Objects & Other Financing Uses	32 & 33
All Funds Reports	
Receipts, Expenditures and Fund Balances All Funds (Fund Report)	35
Summary Check Register (Disbursement Report)	36 - 45
Comparison of Fiscal Year 2023 YTD Appropriations with Fiscal YTD Actual Expenditures – All Funds (excluding General Fund)	47
Investments - All Funds	48 - 50



EST. GENERAL FUND REVENUE FY23 \$50,140,878

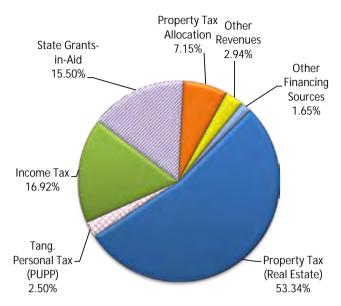
Property Tax Other State Grants-Revenues Allocation in-Aid 3.86% 6.01%. 13.54%_ Other Financing Sources 0.03% Income Tax. 23.57% Tang. Property Tax Personal Tax (Real Estate) (PUPP) 44.51% 8.48%

EST. GENERAL FUND EXPENDITURES FY23 \$48,310,050

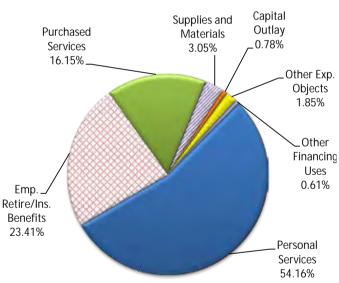


Enrollment FY 2022 4,281 as of 8/17/2022

EST. GENERAL FUND REVENUE FY13 \$29,096,581



EST. GENERAL FUND EXPENDITURES FY13 \$28,179,296



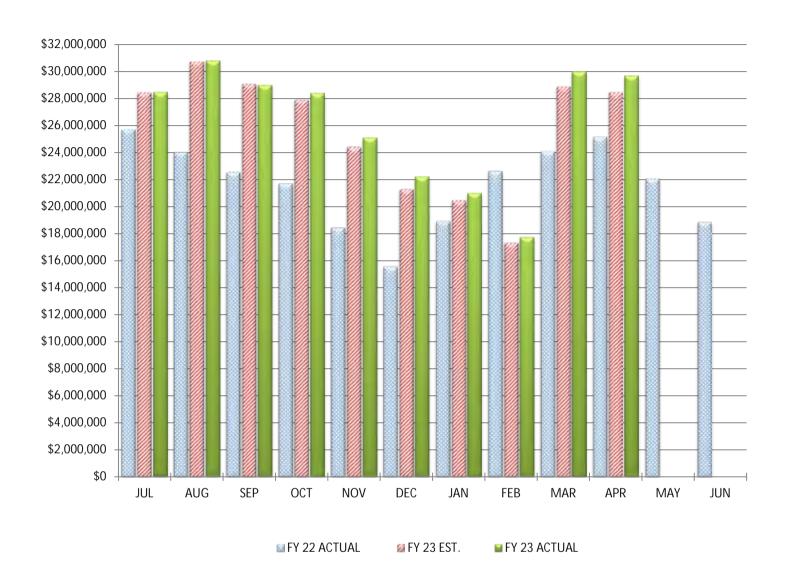
COMPARISON OF FISCAL YEAR 2023 YEAR-TO-DATE ESTIMATED REVENUES AND EXPENDITURES WITH FISCAL YEAR 2023 YEAR-TO-DATE ACTUALS GENERAL & REQUIRED DEBT SERVICE FUNDS ONLY

CATEGORY	FY 23 EST.	FY 23 ACTUAL	VARIANCE	PERCENTAGE
Revenues				
General Property Tax (Real Estate)	\$23,585,882	\$24,022,638	\$436,756	1.9%
Tangible Personal Property (PUPP)	4,493,097	4,492,050	(1,046)	0.0%
Income Tax	12,493,658	12,175,411	(318,247)	-2.5%
Unrestricted State Grants-in-Aid	4,422,057	5,682,299	1,260,242	28.5%
Restricted State Grants-in-Aid	1,218,657	52,625	(1,166,032)	-95.7%
Property Tax Allocation (Reimb.)	1,576,827	1,580,802	3,976	0.3%
All Other Revenues	1,898,995	2,304,115	405,119	21.3%
Total Revenues	49,689,173	50,309,941	620,768	1.2%
Other Financing Sources				
Advances-In	\$0	\$0	\$0	0.0%
All Other Financing Sources	10,800	4,874	(5,926)	-54.9%
Total Other Financing Sources	10,800	4,874	(5,926)	-54.9%
Total Revenues & Other Fin. Sources	\$49,699,973	\$50,314,815	\$614,842	1.2%
Expenditures				
Personal Services (Salaries & Wages)	\$23,390,135	\$22,512,645	(\$877,490)	-3.8%
Retirement/Insurance Benefits	9,533,234	9,081,501	(451,733)	-4.7%
Purchased Services	5,320,751	5,856,277	535,526	10.1%
Supplies and Materials	1,053,043	1,165,249	112,206	10.7%
Capital Outlay	122,000	162,356	40,356	33.1%
Other Expenditure Objects	651,125	688,966	37,841	5.8%
Total Expenditures	40,070,287	39,466,995	(603,292)	-1.5%
Other Financing Uses				
Operating Transfers-Out	\$0	\$0	\$0	0.0%
Advances-Out	0	0	0	0.0%
All Other Financing Uses	0	0	0	0.0%
Total Other Financing Uses	\$0	\$0	\$0	0.0%
Total Expenditures & Other Fin. Uses	\$40,070,287	\$39,466,995	(\$603,292)	-1.5%
Excess of Revenues & Other Fin.				
Sources over (under) Expenditures &	10 (00 (0)	***		10 (0)
Other Fin. Uses	\$9,629,686	\$10,847,820	\$1,218,134	12.6%
Beginning Cash Balance July 1	\$18,858,472	\$18,858,472	\$0	0.0%
Ending Cash Balance	\$28,488,159	\$29,706,292	\$1,218,134	4.3%
Estimated Encumbrances	\$0	\$1,258,418	(\$1,258,418)	
Unreserved Fund Balance	\$28,488,159	\$28,447,875	(\$40,284)	



VARIANCE ANALYSIS - GENERAL FUND

COMPARISON OF MONTHLY ENDING CASH BALANCES

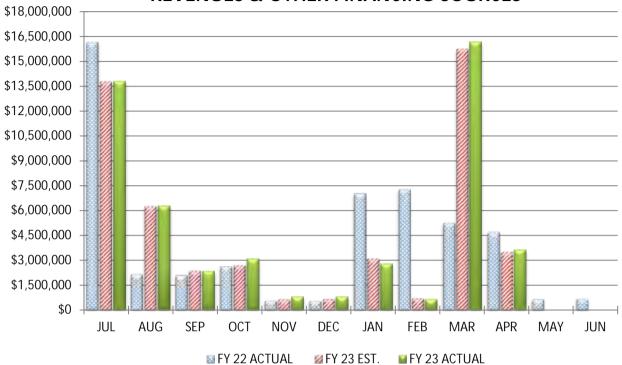


COMPARISON OF MONTHLY ENDING CASH BALANCES

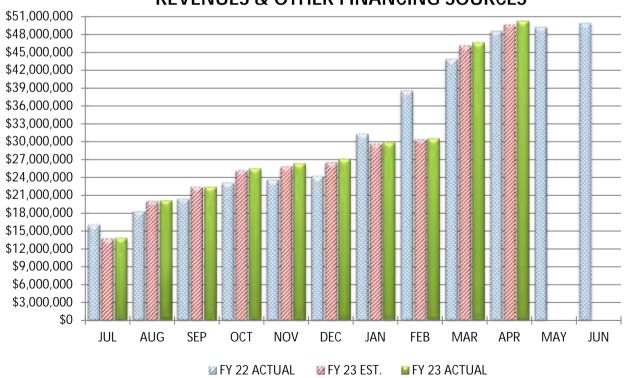
April 30, 2023

Actual Cash Balance		\$29,706,292
Estimated Cash Balance		\$28,488,159
Variance From Estimate	OVER	\$1,218,134
Percent Variance From Estimate	OVER	4.28%
Previous Year Cash Balance		\$25,173,179

COMPARISON OF TOTAL MONTHLY REVENUES & OTHER FINANCING SOURCES



COMPARISON OF TOTAL YEAR-TO-DATE REVENUES & OTHER FINANCING SOURCES

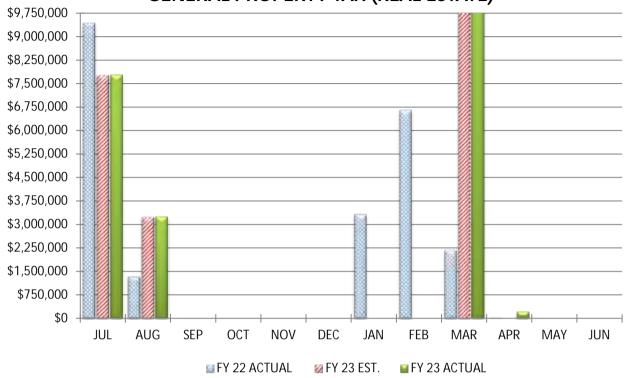


COMPARISON TOTAL REVENUES & OTHER FINANCING SOURCES

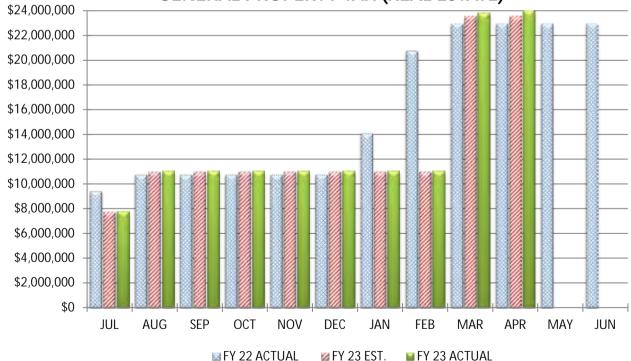
April 30, 2023

		MONTH		YEAR-TO-DATE
Actual Receipts		\$3,619,479		\$50,314,815
Estimated Receipts		\$3,524,573		\$49,699,973
Variance From Estimate	OVER	\$94,906	OVER	\$614,842
Variance From Estimate	OVER	2.69%	OVER	1.24%
Actual Prior Year		\$4,715,936		\$48,628,559
Total 2022-2023 Estimate				\$52,995,910
Percent Of Total Estimate Re	eceived			94.94%
Percent Of Budget Year Com	pleted	10 [Months	83.33%

COMPARISON OF TOTAL MONTHLY GENERAL PROPERTY TAX (REAL ESTATE)



COMPARISON OF TOTAL YEAR-TO-DATE GENERAL PROPERTY TAX (REAL ESTATE)

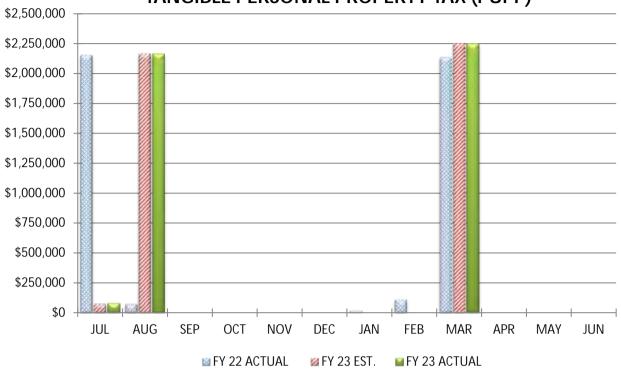


COMPARISON OF GENERAL PROPERTY TAX (REAL ESTATE)

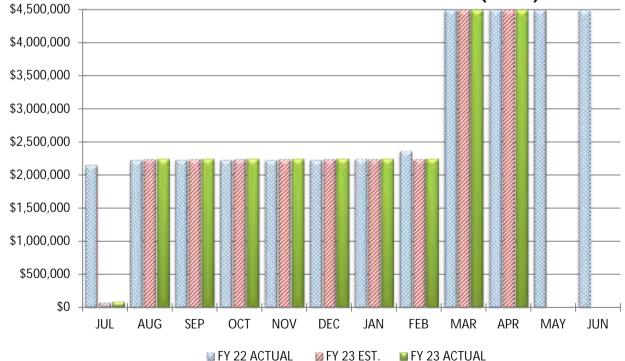
April 30, 2023

		MONTH		YEAR-TO-DATE
Actual Real Estate Tax Receipts	5	\$211,985		\$24,022,638
Estimated Real Estate Tax Rece	eipts	\$0		\$23,585,882
Variance From Estimate	OVER	\$211,985	OVER	\$436,756
Variance From Estimate	OVER	0.00%	OVER	1.85%
Actual Prior Year		\$17,044		\$22,993,047
Total 2022-2023 Estimate				\$23,585,881
Percent Of Total Estimate Rece	eived			101.85%
Percent Of Budget Year Compl	eted	10 ו	months	83.33%

COMPARISON OF TOTAL MONTHLY TANGIBLE PERSONAL PROPERTY TAX (PUPP)



COMPARISON OF TOTAL YEAR-TO-DATE TANGIBLE PERSONAL PROPERTY TAX (PUPP)

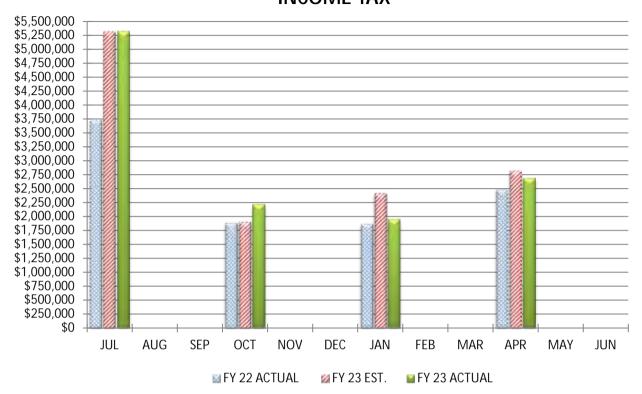


COMPARISON OF TANGIBLE PERSONAL PROPERTY TAX (PUPP)

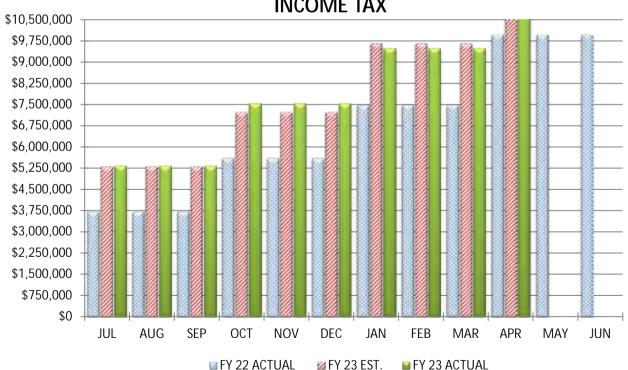
April 30, 2023

	MONTH		YEAR-TO-DATE
Actual PUPP Tax Receipts	\$0		\$4,492,050
Estimated PUPP Tax Receipts	\$0		\$4,493,097
Variance From Estimate	\$0	UNDER	(\$1,046)
Variance From Estimate	0.00%	UNDER	-0.02%
Actual Prior Year	\$0		\$4,496,663
Total 2022-2023 Estimate			\$4,493,097
Percent Of Total Estimate Received			99.98%
Percent Of Budget Year Completed	10	months	83.33%

COMPARISON OF TOTAL MONTHLY INCOME TAX



COMPARISON OF TOTAL YEAR-TO-DATE INCOME TAX

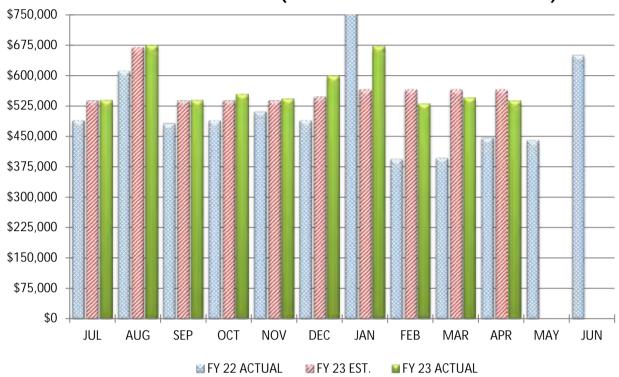


COMPARISON OF INCOME TAX

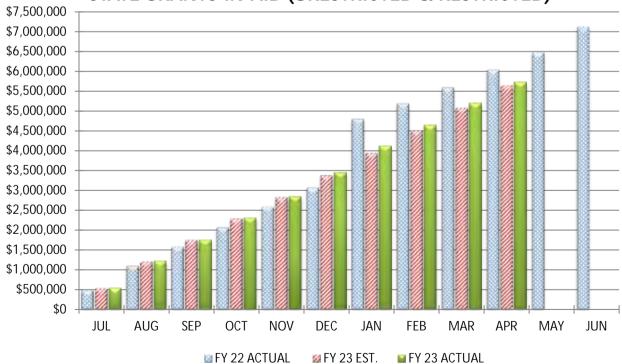
April 30, 2023

	_	MONTH		YEAR-TO-DATE
Actual State Receipts		\$2,685,751		\$12,175,411
Estimated State Receipts		\$2,827,588		\$12,493,658
Variance From Estimate	UNDER	(\$141,837)	UNDER	(\$318,247)
Variance From Estimate	UNDER	-5.02%	UNDER	-2.55%
Actual Prior Year		\$2,491,886		\$9,983,767
Total 2022-2023 Estimate				\$12,493,658
Percent Of Total Estimate Rec	eived			97.45%
Percent Of Budget Year Comp	leted	10	months	83.33%

COMPARISON OF TOTAL MONTHLY STATE GRANTS-IN-AID (UNRESTRICTED & RESTRICTED)



COMPARISON OF TOTAL YEAR-TO-DATE STATE GRANTS-IN-AID (URESTRICTED & RESTRICTED)

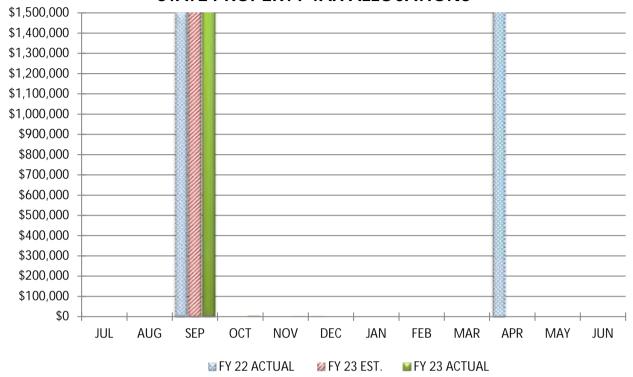


COMPARISON OF STATE GRANTS-IN-AID (UNRESTRICTED & RESTRICTED)

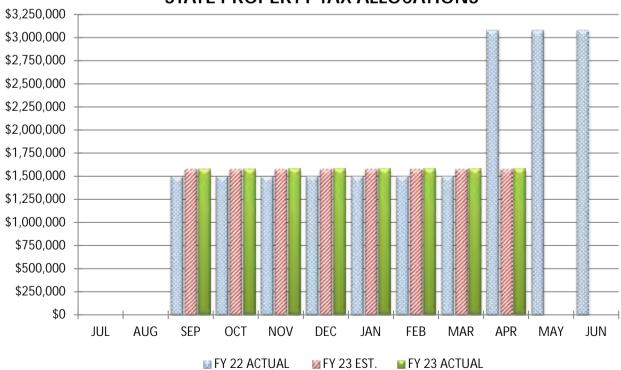
April 30, 2023

	_	MONTH		YEAR-TO-DATE
Actual State Receipts		\$537,634		\$5,734,924
Estimated State Receipts		\$566,250		\$5,640,714
Variance From Estimate	UNDER	(\$28,615)	OVER	\$94,210
Variance From Estimate	UNDER	-5.05%	OVER	1.67%
Actual Prior Year		\$447,417		\$6,040,455
Total 2022-2023 Estimate				\$7,177,664
Percent Of Total Estimate Rec	eived			79.90%
Percent Of Budget Year Comp	leted	10 :	months	83.33%

COMPARISON OF TOTAL MONTHLY STATE PROPERTY TAX ALLOCATIONS



COMPARISON OF TOTAL YEAR-TO-DATE STATE PROPERTY TAX ALLOCATIONS

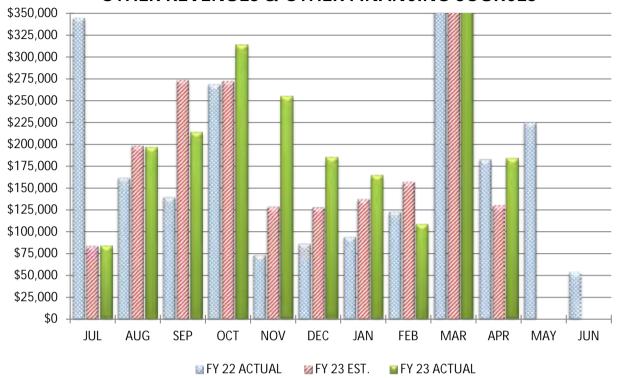


COMPARISON OF STATE PROPERTY TAX ALLOCATIONS

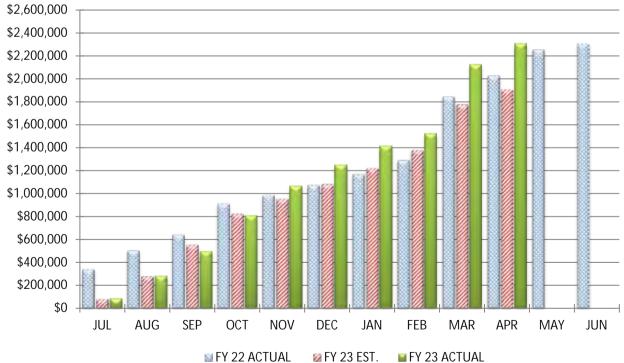
April 30, 2023

_	MONTH		YEAR-TO-DATE
Actual Tax Allocation Receipts	\$0		\$1,580,802
Estimated Tax Allocation Receipts	\$0		\$1,576,827
Variance From Estimate	\$0	OVER	\$3,976
Variance From Estimate	0.00%	OVER	0.25%
Actual Prior Year	\$1,576,454		\$3,084,552
Total 2022-2023 Estimate			\$3,185,099
Percent Of Total Estimate Received			49.63%
Percent Of Budget Year Completed	10	months	83.33%

COMPARISON OF TOTAL MONTHLY OTHER REVENUES & OTHER FINANCING SOURCES



COMPARISON OF TOTAL YEAR-TO-DATE OTHER REVENUES & OTHER FINANCING SOURCES

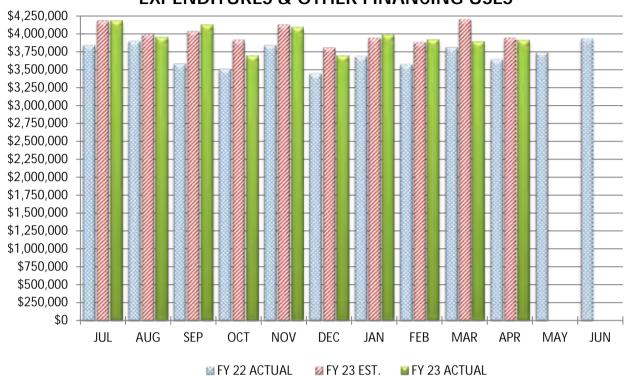


COMPARISON OF OTHER REVENUES & OTHER FINANCING SOURCES

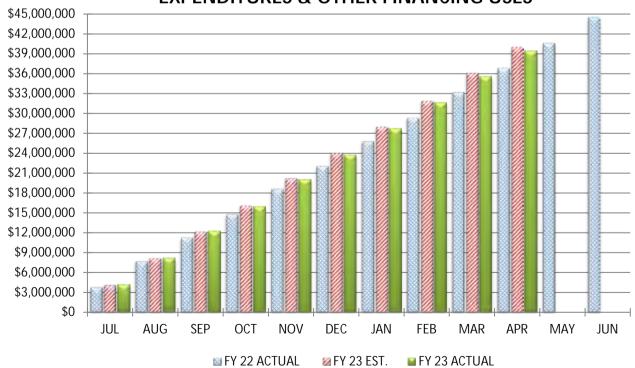
April 30, 2023

	-	MONTH		YEAR-TO-DATE
Actual Other Receipts		\$184,108		\$2,308,989
Estimated Other Receipts		\$130,735		\$1,909,796
Variance From Estimate	OVER	\$53,373	OVER	\$399,193
Variance From Estimate	OVER	40.83%	OVER	20.90%
Actual Prior Year		\$183,135		\$2,030,076
Total 2022-2023 Estimate				\$2,060,511
Percent Of Total Estimate Rec	eived			112.06%
Percent Of Budget Year Comp	leted	10 1	months	83.33%

COMPARISON OF TOTAL MONTHLY EXPENDITURES & OTHER FINANCING USES



COMPARISON OF TOTAL YEAR-TO-DATE EXPENDITURES & OTHER FINANCING USES

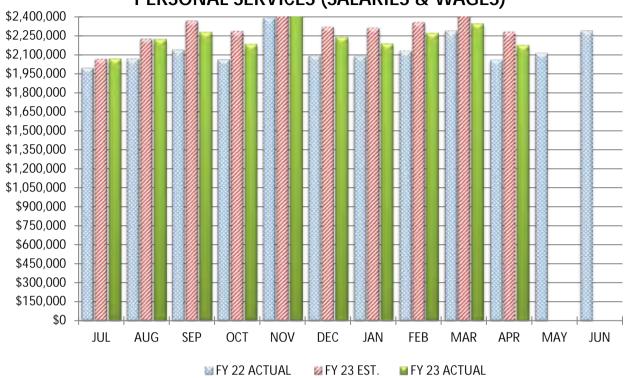


COMPARISON OF TOTAL EXPENDITURES & OTHER FINANCING USES

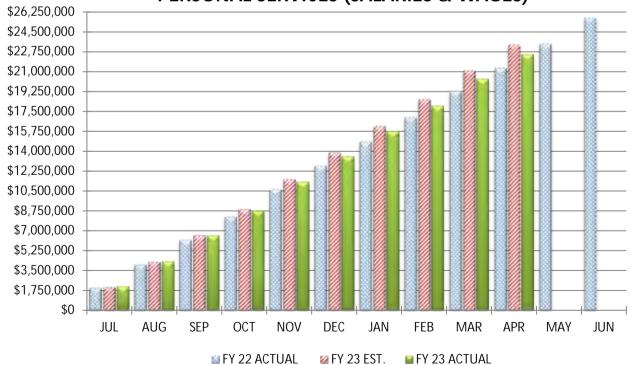
April 30, 2023

	_	MONTH		YEAR-TO-DATE
Actual Expenditures		\$3,912,723		\$39,466,995
Estimated Expenditures		\$3,946,481		\$40,070,287
Variance From Estimate	UNDER	(\$33,758)	UNDER	(\$603,292)
Variance From Estimate	UNDER	-0.86%	UNDER	-1.51%
Actual Prior Year		\$3,644,825		\$36,867,960
Total 2022-2023 Estimate				\$48,244,242
Percent Of Total Estimate Spe	ent			81.81%
Percent Of Budget Year Comp	leted	10	months	83.33%

COMPARISON OF TOTAL MONTHLY PERSONAL SERVICES (SALARIES & WAGES)



COMPARISON OF TOTAL YEAR-TO-DATE PERSONAL SERVICES (SALARIES & WAGES)

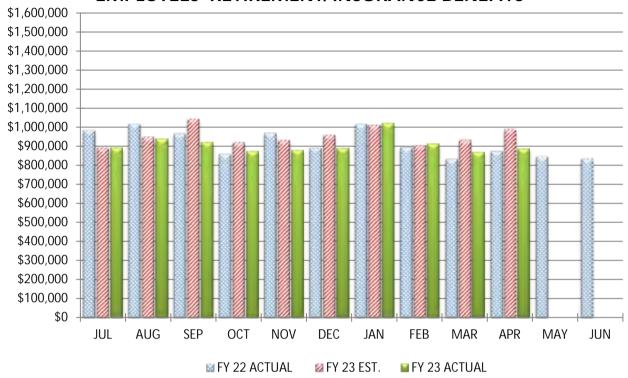


COMPARISON OF PERSONAL SERVICES (SALARIES & WAGES)

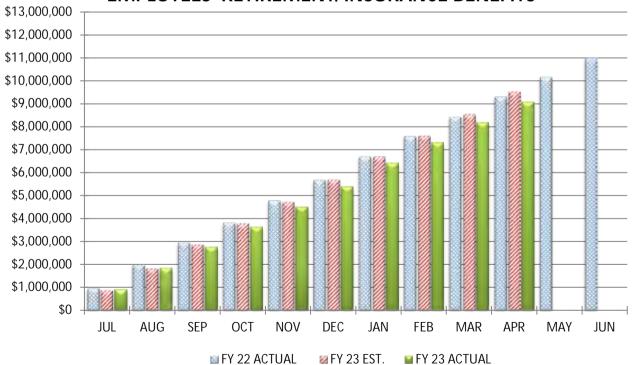
April 30, 2023

	_	MONTH		YEAR-TO-DATE
Actual Wage Expenditures		\$2,175,167		\$22,512,645
Estimated Wage Expenditures		\$2,282,470		\$23,390,135
Variance From Estimate	UNDER	(\$107,303)	UNDER	(\$877,490)
Variance From Estimate	UNDER	-4.70%	UNDER	-3.75%
Actual Prior Year		\$2,061,489		\$21,353,400
Total 2022-2023 Estimate				\$28,297,774
Percent Of Total Estimate Spe	nt			79.56%
Percent Of Budget Year Completed		10	months	83.33%

COMPARISON OF TOTAL MONTHLY EMPLOYEES' RETIREMENT/INSURANCE BENEFITS



COMPARISON OF TOTAL YEAR-TO-DATE EMPLOYEES' RETIREMENT/INSURANCE BENEFITS

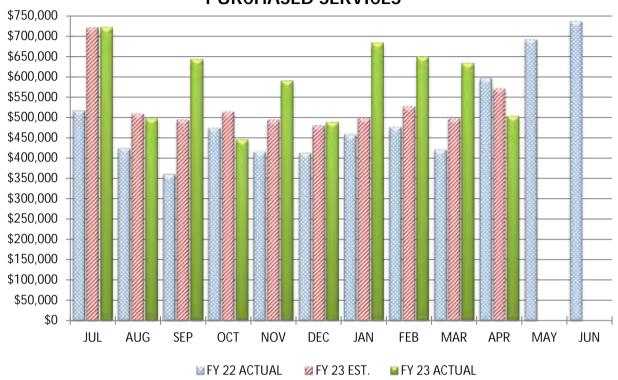


COMPARISON OF EMPLOYEES' RETIREMENT/INSURANCE BENEFITS

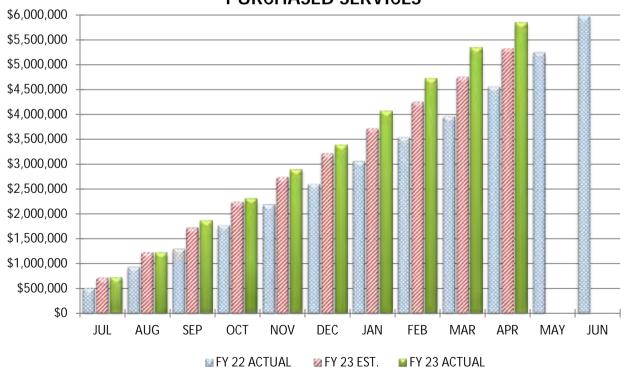
April 30, 2023

	_	MONTH		YEAR-TO-DATE
Actual Fringe Benefit Expenditures		\$886,158	\$886,158	
Estimated Fringe Benefit Expenditures		\$989,364		\$9,533,234
Variance From Estimate	UNDER	(\$103,206)	UNDER	(\$451,733)
Variance From Estimate	UNDER	-10.43%	UNDER	-4.74%
Actual Prior Year		\$874,697		\$9,311,977
Total 2022-2023 Estimate				\$11,342,931
Percent Of Total Estimate Sper	nt			80.06%
Percent Of Budget Year Completed		10	months	83.33%

COMPARISON OF TOTAL MONTHLY PURCHASED SERVICES



COMPARISON OF TOTAL YEAR-TO-DATE PURCHASED SERVICES



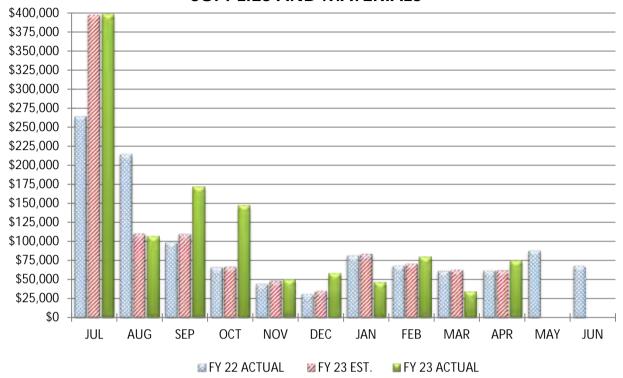
COMPARISON OF PURCHASED SERVICES

April 30, 2023

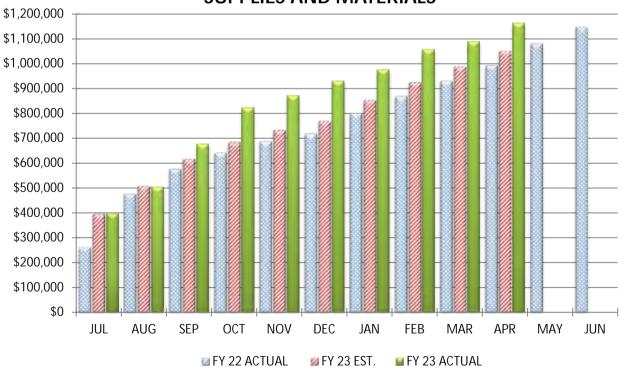
		MONTH		YEAR-TO-DATE
Actual Service Expenditures		\$502,913		\$5,856,277
Estimated Service Expenditures		\$571,772		\$5,320,751
Variance From Estimate	UNDER	(\$68,859)	OVER	\$535,526
Variance From Estimate	UNDER	-12.04%	OVER	10.06%
Actual Prior Year		\$597,200		\$4,562,574
Total 2022-2023 Estimate				\$6,566,943
Percent Of Total Estimate Sp	pent			89.18%
Percent Of Budget Year Con	npleted	10 ו	months	83.33%

COMMENTS: We are on target with our annual estimates. We are noting significant increases compared to last year in this line due to increases in utilities and insurance costs for our additional buildings on top of general inflationary increases from most service providers. We have planned for increases in these areas in our fiscal year 2023 budget, but we will have to watch this cost area throughout the year.

COMPARISON OF TOTAL MONTHLY SUPPLIES AND MATERIALS



COMPARISON OF TOTAL YEAR-TO-DATE SUPPLIES AND MATERIALS



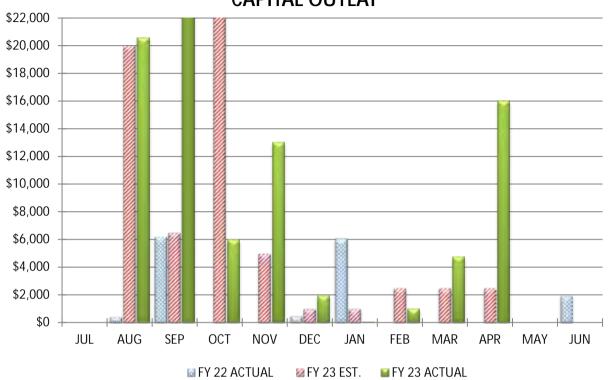
COMPARISON OF SUPPLIES AND MATERIALS

April 30, 2023

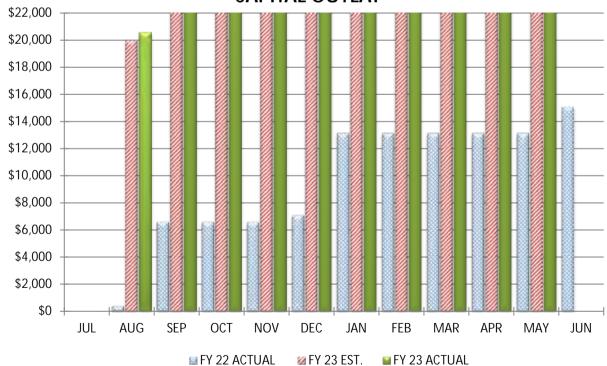
	_	MONTH		YEAR-TO-DATE
Actual Material Expenditures		\$74,514		\$1,165,249
Estimated Material Expenditures		\$62,685	\$62,685	
Variance From Estimate	OVER	\$11,829	OVER	\$112,206
Variance From Estimate	OVER	18.87%	OVER	10.66%
Actual Prior Year		\$62,104		\$994,366
Total 2022-2023 Estimate				\$1,211,985
Percent Of Total Estimate Spen	it			96.14%
Percent Of Budget Year Comple	eted	10	months	83.33%

COMMENTS: We are on target with our annual estimates. We are noting significant increases compared to last year in this line specifically due to bus fuel and our software subscriptions on top of general inflationary increases for many supply and material items. We have planned for increases in these areas in our fiscal year 2023 budget, but we will have to watch this cost area throughout the year.

COMPARISON OF TOTAL MONTHLY CAPITAL OUTLAY



COMPARISON OF TOTAL YEAR-TO-DATE CAPITAL OUTLAY

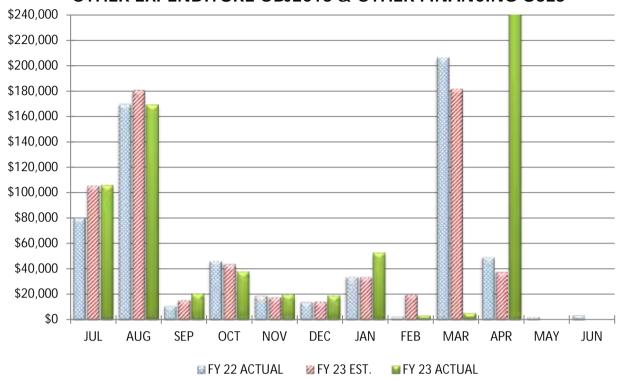


COMPARISON OF CAPITAL OUTLAY

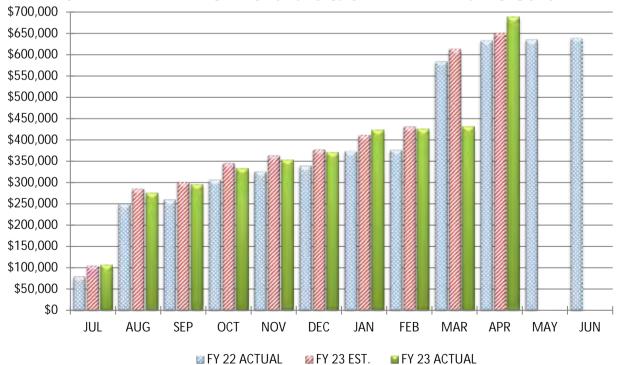
April 30, 2023

	_	MONTH		YEAR-TO-DATE
Actual Equipment Expenditures	S	\$16,000		\$162,356
Estimated Equipment Expenditures		\$2,500		\$122,000
Variance From Estimate	OVER	\$13,500	OVER	\$40,356
Variance From Estimate	OVER	540.00%	OVER	33.08%
Actual Prior Year		\$0		\$13,135
Total 2022-2023 Estimate				\$135,090
Percent Of Total Estimate Spent				120.18%
Percent Of Budget Year Comple	eted	10	months	83.33%

COMPARISON OF TOTAL MONTHLY OTHER EXPENDITURE OBJECTS & OTHER FINANCING USES



COMPARISON OF TOTAL YEAR-TO-DATE OTHER EXPENDITURE OBJECTS & OTHER FINANCING USES



COMPARISON OF OTHER EXPENDITURE OBJECTS & OTHER FINANCING USES

April 30, 2023

		MONTH		YEAR-TO-DATE
Actual Other Expenditures		\$257,972		\$688,966
Estimated Other Expenditures		\$37,690		\$651,125
Variance From Estimate	OVER	\$220,282	OVER	\$37,841
Variance From Estimate	OVER	584.46%	OVER	5.81%
Actual Prior Year		\$49,335		\$632,509
Total 2022-2023 Estimate				\$689,519
Percent Of Total Estimate Sper	nt			99.92%
Percent Of Budget Year Compl	eted	10 :	months	83.33%

COMMENTS: We are on target with our annual estimates.



RECEIPTS, EXPENDITURES, AND FUND BALANCES REPORT AND

MONTHLY SUMMARY CHECK REGISTER

Big Walnut Local Schools Fund Report - April 30, 2023

Code	Fund Description	FY Beginning Balance	MTD Actual Receipts	FYTD Actual Receipts	MTD Expended	FYTD Expended	Current Balance	FY Encumbrances	FYTD Unencumbered
001	GENERAL	\$ 18,858,472.45	\$ 3,619,479.07	\$ 50,314,814.56	\$ 3,912,723.12	\$ 39,466,994.51	\$ 29,706,292.50	\$ 1,258,417.72	\$ 28,447,874.78
002	BOND RETIREMENT	5,528,250.23	64,138.61	9,352,837.61	64,138.61	6,451,847.29	8,429,240.55	2,471,020.13	5,958,220.42
003	PERMANENT IMPROVEMENT	1,464,281.22	56,183.76	1,554,360.91	(43,437.31)		1,635,515.02	316,607.30	1,318,907.72
004	BUILDING	6,006,997.01	12,555.26	133,211.80	30,967.07	3,604,651.78	2,535,557.03	2,021,312.98	514,244.05
006	FOOD SERVICE	823,548.76	289,417.50	1,582,078.24	145,178.04	1,505,614.17	900,012.83	253,178.65	646,834.18
012	ADULT EDUCATION	4,019.80	0.00	0.00	0.00	0.00	4,019.80	0.00	4,019.80
014	ROTARY-INTERNAL SERVICES	10,960.92	2,048.00	21,131.40	0.00	5,129.28	26,963.04	16,199.12	10,763.92
018	PUBLIC SCHOOL SUPPORT	125,267.22	8,361.42	89,125.34	4,668.28	52,007.77	162,384.79	46,247.67	116,137.12
019	OTHER GRANT	6,921.44	0.00	8,085.00	175.35	4,367.05	10,639.39	5,945.04	4,694.35
022	DISTRICT CUSTODIAL	75,922.54	20.07	268,895.70	4,590.97	168,105.05	176,713.19	8,442.37	168,270.82
028	SPECIAL EDUCATION FUND	892.58	0.00	0.00	0.00	0.00	892.58	0.00	892.58
070	CAPITAL PROJECTS	103,922.70	0.00	0.00	0.00	46,662.52	57,260.18	4,943.84	52,316.34
200	STUDENT MANAGED ACTIVITY	161,859.57	15,076.73	102,789.65	13,508.65	84,875.44	179,773.78	62,010.50	117,763.28
300	DISTRICT MANAGED ACTIVITY	149,841.68	55,576.41	430,442.32	32,037.21	389,189.03	191,094.97	62,936.80	128,158.17
401	AUXILIARY SERVICES	138,656.54	757.47	442,550.27	26,528.84	296,409.23	284,797.58	242,045.54	42,752.04
451	DATA COMMUNICATION FUND	0.00	0.00	12,600.00	0.00	0.00	12,600.00	0.00	12,600.00
467	Student Wellness and Success Fund	3,025.05	0.00	0.00	26.79	1,999.77	1,025.28	1,045.20	(19.92)
499	MISCELLANEOUS STATE GRANT FUND	39,285.16	0.00	348,575.00	0.00	52,299.09	335,561.07	14,283.02	321,278.05
507	ELEMENTARY AND SECONDARY SCHOOL EMERGENCY RELIEF FUND	(70,303.41)	18,760.34	687,799.88	96,339.46	1,192,342.58	(574,846.11)	226,313.00	(801,159.11)
516	IDEA PART B GRANTS	(28,625.76)	91,395.46	695,811.01	77,667.22	720,967.89	(53,782.64)	93,826.44	(147,609.08)
572	TITLE I DISADVANTAGED CHILDREN	(11,132.19)	16,081.95	161,852.64	16,081.95	166,802.40	(16,081.95)	0.00	(16,081.95)
584	DRUG FREE SCHOOL GRANT FUND	(1,548.54)	566.89	14,060.28	607.46	12,856.05	(344.31)	0.00	(344.31)
587	IDEA PRESCHOOL- HANDICAPPED	(14,387.31)	2,954.72	36,547.71	2,954.72	23,637.76	(1,477.36)	0.00	(1,477.36)
590	IMPROVING TEACHER QUALITY	(16,035.28)	13,985.80	81,630.52	952.87	66,188.11	(592.87)	23,660.28	(24,253.15)
Grand Total	I	\$ 33,360,092.38	\$ 4,267,359.46	\$ 66,339,199.84	\$ 4,385,709.30	\$ 55,696,073.88	\$ 44,003,218.34	\$ 7,128,435.60	\$ 36,874,782.74

O Electronic	Check # Check Type	Vendor # Primary Name	Date	Amount	Reconcile Date Status	Void Date	Туре
O Electronic	0 Electronic		4/13/2023	\$ 1,164,720.14	OUTSTANDING		PAYROLL
Selectronic	0 Electronic						ACCOUNTS_PAYA
BLE	0 Electronic	920000 SCHOOL	4/14/2023	39,654.39	OUTSTANDING		ACCOUNTS_PAYA BLE
Credit Union 900001 PNC Bank - Visa 4/26/2023 10,913.15 OUTSTANDING ACCOUN BLE	0 Electronic	900500 Payroll Account	4/14/2023	31,448.29	OUTSTANDING		ACCOUNTS_PAYA BLE
BLE	0 Electronic		4/14/2023	850.00	OUTSTANDING		ACCOUNTS_PAYA BLE
Insurance Co	0 Electronic	900001 PNC Bank - Visa	4/26/2023	10,913.15	OUTSTANDING		ACCOUNTS_PAYA BLE
TEACHERS O Electronic 900500 Payroll Account 4/28/2023 15,784.92 OUTSTANDING ACCOUN BLE	0 Electronic		4/26/2023	1,616.08	OUTSTANDING		ACCOUNTS_PAYA BLE
BLE	0 Electronic		4/28/2023	10,901.42	OUTSTANDING		ACCOUNTS_PAYA BLE
EMPLOYEES 900500 Payroll Account 4/28/2023 4,888.19 OUTSTANDING ACCOUN BLE	0 Electronic	900500 Payroll Account	4/28/2023	15,784.92	OUTSTANDING		ACCOUNTS_PAYA BLE
129696 Electronic 991997 Ohio Dept of Taxation - Sales Tax 129697 Electronic 991997 Ohio Dept of Taxation - Sales Tax 129697 Electronic 991997 Ohio Dept of Taxation - Sales Tax 129698 Electronic 991997 Ohio Dept of Taxation - Sales Tax 129698 Electronic 4/28/2023 1,172,904.06 OUTSTANDING PAYROLI 129699 Electronic 900025 Dearborn Life 4/28/2023 1,533.47 OUTSTANDING ACCOUN BLE 129700 Electronic 900500 Payroll Account 4/28/2023 26,686.34 VOID 4/28/2023 ACCOUN BLE 129701 Electronic 900800 Delta Dental Plan of Ohio, Inc 129702 Electronic 910000 STATE 4/28/2023 130,326.75 OUTSTANDING ACCOUN BLE 129703 Electronic 920000 SCHOOL 4/28/2023 59,325.80 VOID 4/28/2023 ACCOUN BLE 129703 Electronic 920000 SCHOOL 4/28/2023 59,325.80 VOID 4/28/2023 ACCOUN BLE 129703 Electronic 920000 SCHOOL 4/28/2023 59,325.80 VOID 4/28/2023 ACCOUN BLE 129703 Electronic 920000 SCHOOL 4/28/2023 59,325.80 VOID 4/28/2023 ACCOUN BLE 129703 Electronic 920000 SCHOOL 4/28/2023 59,325.80 VOID 4/28/2023 ACCOUN BLE 129703 Electronic 920000 SCHOOL 4/28/2023 59,325.80 VOID 4/28/2023 ACCOUN BLE 129703 Electronic 920000 SCHOOL 4/28/2023 59,325.80 VOID 4/28/2023 ACCOUN BLE 129703 Electronic 920000 SCHOOL 4/28/2023 59,325.80 VOID 4/28/2023 ACCOUN BLE 129703 Electronic 920000 SCHOOL 4/28/2023 59,325.80 VOID 4/28/2023 ACCOUN 4/28/2023 ACCOUN 4/28/2023 4/28/2	0 Electronic		4/28/2023	54,437.61	OUTSTANDING		ACCOUNTS_PAYA BLE
$ \begin{array}{c ccccccccccccccccccccccccccccccccccc$	0 Electronic	900500 Payroll Account	4/28/2023	4,888.19	OUTSTANDING		
Taxation - Sales Tax	129696 Electronic	Taxation - Sales	4/28/2023	25.00	OUTSTANDING		REFUND
129699 Electronic 900025 Dearborn Life Insurance Co 4/28/2023 1,533.47 OUTSTANDING ACCOUN BLE 129700 Electronic 900500 Payroll Account 4/28/2023 26,686.34 VOID 4/28/2023 ACCOUN BLE 129701 Electronic 900800 Delta Dental Plan of Ohio, Inc 4/28/2023 13,733.64 OUTSTANDING ACCOUN BLE 129702 Electronic 910000 STATE teachers 4/28/2023 130,326.75 OUTSTANDING ACCOUN BLE 129703 Electronic 920000 SCHOOL 4/28/2023 59,325.80 VOID 4/28/2023 ACCOUN ACCOUNTSTANDING	129697 Electronic	Taxation - Sales	4/28/2023	231.29	OUTSTANDING		REFUND
Insurance Co	129698 Electronic		4/28/2023	1,172,904.06	OUTSTANDING		PAYROLL
BLE 129701 Electronic 900800 Delta Dental Plan 4/28/2023 13,733.64 OUTSTANDING ACCOUN	129699 Electronic		4/28/2023	1,533.47	OUTSTANDING		ACCOUNTS_PAYA BLE
of Ohio, Inc 129702 Electronic 910000 STATE 4/28/2023 130,326.75 OUTSTANDING ACCOUN TEACHERS BLE 129703 Electronic 920000 SCHOOL 4/28/2023 59,325.80 VOID 4/28/2023 ACCOUN	129700 Electronic	900500 Payroll Account	4/28/2023	26,686.34	VOID	4/28/2023	ACCOUNTS_PAYA BLE
TEACHERS BLE 129703 Electronic 920000 SCHOOL 4/28/2023 59,325.80 VOID 4/28/2023 ACCOUN	129701 Electronic		4/28/2023	13,733.64	OUTSTANDING		
				130,326.75	OUTSTANDING		
	129703 Electronic	EMPLOYEES	4/28/2023	59,325.80	VOID	4/28/2023	ACCOUNTS_PAYA BLE
Cross Blue Sheild BLE	129704 Electronic			515,780.76	OUTSTANDING		
BLE	129504 Check	132 Wolf, Mary B.	4/14/2023				ACCOUNTS_PAYA BLE
High School BLE	129505 Check		4/14/2023	225.00	OUTSTANDING		
& SERVICE BLE			4/14/2023	111.12	OUTSTANDING		
Limited BLE	129507 Check		4/14/2023	·	OUTSTANDING		ACCOUNTS_PAYA BLE
129508 Check 1115 Del-Co Water Co. 4/14/2023 3,178.15 OUTSTANDING ACCOUNT BLE	129508 Check	1115 Del-Co Water Co.	4/14/2023	3,178.15	OUTSTANDING		ACCOUNTS_PAYA BLE

Check # Check Type	Vendor # Primary Name	Date	Amount	Reconcile Date Status	Void Date	Туре
129509 Check	2502 VILLAGE OF SUNBURY	4/14/2023	\$ 6,914.95	OUTSTANDING		ACCOUNTS_PAYA BLE
129510 Check	3036 NASCO	4/14/2023	27.54	OUTSTANDING		ACCOUNTS_PAYA BLE
129511 Check	3058 Stanton's Sheet Music, Inc.	4/14/2023	52.00	OUTSTANDING		ACCOUNTS_PAYA BLE
129512 Check	5237 ESC of Central Ohio	4/14/2023	49,040.68	OUTSTANDING		ACCOUNTS_PAYA BLE
129513 Check	5830 Lakeshore Learning Materials	4/14/2023	135.91	OUTSTANDING		ACCOUNTS_PAYA BLE
129514 Check		4/14/2023	98.71	OUTSTANDING		ACCOUNTS_PAYA BLE
129515 Check	6457 Delaware County Sheriff's Offc	4/14/2023	5,416.28	OUTSTANDING		ACCOUNTS_PAYA BLE
129516 Check	8551 Professional Binding Products	4/14/2023	245.63	OUTSTANDING		ACCOUNTS_PAYA BLE
129517 Check	8898 Office Depot Dept #34063345	4/14/2023	17.66	OUTSTANDING		ACCOUNTS_PAYA BLE
129518 Check	70181 UNITED ART & EDUCATION	4/14/2023	225.88	OUTSTANDING		ACCOUNTS_PAYA BLE
129519 Check	789683 Hay, Melissa	4/14/2023	300.00	OUTSTANDING		ACCOUNTS_PAYA BLE
129520 Check	789905 Von Almen, Scott	4/14/2023	237.00	OUTSTANDING		ACCOUNTS_PAYA BLE
129521 Check	790333 Newark City Schools	4/14/2023	400.00	VOID	4/24/2023	ACCOUNTS_PAYA BLE
129522 Check	791343 Lee, Tamera	4/14/2023	74.84	OUTSTANDING		ACCOUNTS_PAYA BLE
129523 Check	791495 Professional Speech Services	4/14/2023	44,147.25	OUTSTANDING		ACCOUNTS_PAYA BLE
129524 Check	791599 Jostens, Inc.	4/14/2023	118.26	OUTSTANDING		ACCOUNTS_PAYA BLE
129525 Check	792253 OSBA Central Region	4/14/2023	360.00	OUTSTANDING		ACCOUNTS_PAYA BLE
129526 Check	792517 Denton, Mike	4/14/2023	398.99	OUTSTANDING		ACCOUNTS_PAYA BLE
129527 Check	792556 Consolidated Electric Coop Inc	4/14/2023	36,443.00	OUTSTANDING		ACCOUNTS_PAYA BLE
129528 Check	793117 Meacham, Christopher Allen	4/14/2023	123.00	OUTSTANDING		ACCOUNTS_PAYA BLE
129529 Check	793169 Grieger, Jody	4/14/2023	198.00	OUTSTANDING		ACCOUNTS_PAYA BLE
129530 Check	793649 Franklin Computer Srvs Group	4/14/2023	8,256.40	OUTSTANDING		ACCOUNTS_PAYA BLE
129531 Check	793894 United Dairy, Inc.	4/14/2023	1,705.76	OUTSTANDING		ACCOUNTS_PAYA BLE
129532 Check	793909 Porta Kleen	4/14/2023	165.00	OUTSTANDING		ACCOUNTS_PAYA BLE

Check # Check Type	Vendor # Primary Name	Date	Amount Reconci	e Date Status Voi	d Date Type
129533 Check	794068 Roger E. Howard	4/14/2023	\$ 493.99	OUTSTANDING	ACCOUNTS_PAYA BLE
129534 Check	794374 Boehm, Dawn	4/14/2023	9.24	OUTSTANDING	ACCOUNTS_PAYA BLE
129535 Check	794413 Senior Class Graduation	4/14/2023	307.95	OUTSTANDING	ACCOUNTS_PAYA BLE
129536 Check	795116 R & R Services Plus LLC	4/14/2023	290.00	OUTSTANDING	ACCOUNTS_PAYA BLE
129537 Check	795181 Time Warner/Spectrum Enterpris	4/14/2023	1,132.68	OUTSTANDING	ACCOUNTS_PAYA BLE
129538 Check	795283 PaySchools	4/14/2023	1,039.34	OUTSTANDING	ACCOUNTS_PAYA BLE
129539 Check	795298 Big Walnut Apparel	4/14/2023	637.52	OUTSTANDING	ACCOUNTS_PAYA BLE
129540 Check	795339 Whiteside, Justin	4/14/2023	123.00	OUTSTANDING	ACCOUNTS_PAYA BLE
129541 Check	795553 Background InvestigationBure au	4/14/2023	1,305.15	OUTSTANDING	ACCOUNTS_PAYA BLE
129542 Check	795654 Mark Cantrell Plumbing	4/14/2023	5,200.00	OUTSTANDING	ACCOUNTS_PAYA BLE
129543 Check	795667 Flourish Integrated Therapy, LLC	4/14/2023	160.00	OUTSTANDING	ACCOUNTS_PAYA BLE
129544 Check	795701 Patridge, Melanie	4/14/2023	100.00	OUTSTANDING	ACCOUNTS_PAYA BLE
129545 Check	991547 The K Company, Inc.	4/14/2023	1,580.00	OUTSTANDING	ACCOUNTS_PAYA BLE
129546 Check	991584 Hydra Aquatics, Inc.	4/14/2023	1,120.00	OUTSTANDING	ACCOUNTS_PAYA BLE
129547 Check	991607 Haskins, Christina	4/14/2023	17.55	OUTSTANDING	ACCOUNTS_PAYA BLE
129548 Check	991681 Mason, Caylib	4/14/2023	61.05	OUTSTANDING	ACCOUNTS_PAYA BLE
129549 Check	991728 Beam, Tyler	4/14/2023	532.50	OUTSTANDING	ACCOUNTS_PAYA BLE
129550 Check	991797 Bodnar, Michelle	4/14/2023	668.10	OUTSTANDING	ACCOUNTS_PAYA BLE
129551 Check	991829 Mansfield City Schools	4/14/2023	150.00	OUTSTANDING	ACCOUNTS_PAYA BLE
129552 Check	991833 The Chillicothe Telephone Company, dba: Horizon Telcom	4/14/2023	1,800.00	OUTSTANDING	ACCOUNTS_PAYA BLE
129553 Check	991856 Maxim Healthcare Staffing Services Inc.	4/14/2023	2,206.80	OUTSTANDING	ACCOUNTS_PAYA BLE
129554 Check	991861 Reed, Kylie	4/14/2023	187.50	OUTSTANDING	ACCOUNTS_PAYA BLE

Check # Check Type	Vendor # Primary Name	Date	Amount	Reconcile Date Status	Void Date Type
129555 Check	991862 Mitchell, Roman	4/14/2023	\$ 162.50	OUTSTANDING	ACCOUNTS_PAYA BLE
129556 Check	991868 Baker, Julie	4/14/2023	162.90	OUTSTANDING	ACCOUNTS_PAYA BLE
129557 Check		4/14/2023	985.65	OUTSTANDING	ACCOUNTS_PAYA
129558 Check	Renee 991878 Byahatti, Brittanie	4/14/2023	143.77	OUTSTANDING	BLE ACCOUNTS_PAYA
129559 Check	991898 Columbus Running Co. LLC	4/14/2023	1,100.00	OUTSTANDING	BLE ACCOUNTS_PAYA BLE
129560 Check		4/14/2023	62.88	OUTSTANDING	ACCOUNTS_PAYA BLE
129561 Check	991919 Hutchins, Riley	4/14/2023	622.50	OUTSTANDING	ACCOUNTS_PAYA BLE
129562 Check	991926 Borgman Athletics Group LLC	4/14/2023	300.00	OUTSTANDING	ACCOUNTS_PAYA BLE
129563 Check	991928 Quench USA, Inc.	4/14/2023	189.48	OUTSTANDING	ACCOUNTS_PAYA BLE
129564 Check	991935 Young, Nicole	4/14/2023	65.63	OUTSTANDING	ACCOUNTS_PAYA BLE
129565 Check	991968 Zindler-Mollett, Laura E.	4/14/2023	134.14	OUTSTANDING	ACCOUNTS_PAYA BLE
129566 Check		4/14/2023	45.00	OUTSTANDING	ACCOUNTS_PAYA BLE
129567 Check	991980 S&S Midwest Fire Protection LLC	4/14/2023	3,172.00	OUTSTANDING	ACCOUNTS_PAYA BLE
129568 Check		4/14/2023	24,053.20	OUTSTANDING	ACCOUNTS_PAYA BLE
129569 Check		4/14/2023	350.00	OUTSTANDING	ACCOUNTS_PAYA BLE
129570 Check		4/14/2023	68.50	OUTSTANDING	ACCOUNTS_PAYA BLE
129571 Check		4/14/2023	110.00	OUTSTANDING	ACCOUNTS_PAYA BLE
129572 Check	992014 Gratz, Briana	4/14/2023	125.00	OUTSTANDING	ACCOUNTS_PAYA BLE
129573 Check	991724 Irongate Events & Catering Inc.	4/17/2023	4,456.00	OUTSTANDING	ACCOUNTS_PAYA BLE
129574 Check		4/18/2023	145.00	OUTSTANDING	REFUND
129575 Check	-	4/18/2023	200.00	OUTSTANDING	REFUND
129576 Check	v v	4/18/2023	200.00	OUTSTANDING	REFUND
129577 Check	•	4/18/2023	75.00	OUTSTANDING	REFUND
129578 Check		4/18/2023	565.00	OUTSTANDING	REFUND
129579 Check	•	4/18/2023	60.00	OUTSTANDING	REFUND
129580 Check		4/18/2023	60.00	OUTSTANDING	REFUND
129581 Check		4/18/2023	115.50	OUTSTANDING	REFUND
129582 Check		4/18/2023	55.00	OUTSTANDING	REFUND
12002 0110011	ocean blown, billing	_, _ 0, _ 0 _ 0	55.00	33777751143	TEL CITE

Check # Check Type	Vendor # Primary Name	Date	Amount P	Reconcile Date Status	Void Date Type
129583 Check	992002 Elwell, Mariana	4/18/2023	\$ 55.00	OUTSTANDING	REFUND
129584 Check	992003 Cruz, Livny	4/18/2023	55.00	OUTSTANDING	REFUND
129585 Check	992004 Hall, Erin	4/18/2023	35.00	OUTSTANDING	REFUND
129586 Check	992005 Hall, Heidi	4/18/2023	55.00	OUTSTANDING	REFUND
129587 Check	992006 Abukar, Asha	4/18/2023	200.00	OUTSTANDING	REFUND
129588 Check	992007 Wu, Chun	4/18/2023	110.00	OUTSTANDING	REFUND
129589 Check	992008 Meigs, Theresa	4/18/2023	172.50	OUTSTANDING	REFUND
129590 Check	992009 Moseley, Nicole	4/18/2023	200.00	OUTSTANDING	REFUND
129591 Check	992010 Rahimy, Christine	4/18/2023	43.00	OUTSTANDING	REFUND
129592 Check	992011 LaCourse, Kate	4/18/2023	145.00	OUTSTANDING	REFUND
129593 Check	992012 Jenkins, Ashley	4/18/2023	145.00	OUTSTANDING	REFUND
129594 Check	992013 Vance, Jacob	4/18/2023	137.50	OUTSTANDING	REFUND
129595 Check	117 Buckeye Scientific	4/24/2023	1,000.00	OUTSTANDING	ACCOUNTS_PAYA
120506 (1)	LLC	4 /0 4 /0 000	450.05	OLITECTANDING	BLE ACCOUNTS DAVA
129596 Check	122 Lieurance, Margaret A	4/24/2023	152.25	OUTSTANDING	ACCOUNTS_PAYA BLE
129597 Check	335 Graves Piano and Organ	4/24/2023	16,435.00	OUTSTANDING	ACCOUNTS_PAYA BLE
129598 Check	737 School Health Corporation	4/24/2023	127.78	OUTSTANDING	ACCOUNTS_PAYA BLE
129599 Check	1046 KE-WA-PA SALES & SERVICE	4/24/2023	19,517.65	OUTSTANDING	ACCOUNTS_PAYA BLE
129600 Check	1122 MT Business Technologies Inc	4/24/2023	293.65	OUTSTANDING	ACCOUNTS_PAYA BLE
129601 Check	1536 Transportation Accessories Co	4/24/2023	6,113.32	OUTSTANDING	ACCOUNTS_PAYA BLE
129602 Check	1557 TruckPro, LLC	4/24/2023	3,158.71	OUTSTANDING	ACCOUNTS_PAYA BLE
129603 Check	2038 Gordon Food Service	4/24/2023	40,540.80	OUTSTANDING	ACCOUNTS_PAYA BLE
129604 Check		4/24/2023	6,122.85	OUTSTANDING	ACCOUNTS_PAYA BLE
129605 Check	3058 Stanton's Sheet Music, Inc.	4/24/2023	1,544.98	OUTSTANDING	ACCOUNTS_PAYA BLE
129606 Check	3102 CAROLINA BIOLOGICAL SUPPLY	4/24/2023	279.61	OUTSTANDING	ACCOUNTS_PAYA BLE
129607 Check	5237 ESC of Central Ohio	4/24/2023	54,436.23	OUTSTANDING	ACCOUNTS_PAYA BLE
129608 Check	5264 Ohio Department Of Commerce	4/24/2023	346.25	OUTSTANDING	ACCOUNTS_PAYA BLE
129609 Check	5725 BRICKER Graydon LLP	4/24/2023	8,659.42	OUTSTANDING	ACCOUNTS_PAYA BLE
129610 Check	5830 Lakeshore Learning Materials	4/24/2023	2,246.39	OUTSTANDING	ACCOUNTS_PAYA BLE
129611 Check	6372 Cintas Corp. Location #003	4/24/2023	200.28	OUTSTANDING	ACCOUNTS_PAYA BLE

Section	Check # Check Type	Vendor # Primary Name	Date	Amount	Reconcile Date Status	Void Date Type
129613 Check	129612 Check		4/24/2023	\$ 286.12	OUTSTANDING	ACCOUNTS_PAYA
129614 Check	129613 Check	7028 Thomas Worthington High	4/24/2023	525.00	OUTSTANDING	ACCOUNTS_PAYA
129615 Check	129614 Check	7109 Central Ohio Gymnastics	4/24/2023	2,200.00	OUTSTANDING	ACCOUNTS_PAYA BLE
129616 Check	129615 Check	7741 DAVIS MIDDLE	4/24/2023	200.00	OUTSTANDING	ACCOUNTS_PAYA BLE
129617 Check	129616 Check	7804 BIG WALNUT ATHLETIC	4/24/2023	505.00	OUTSTANDING	ACCOUNTS_PAYA
129618 Check	129617 Check	7852 Really Good Stuff,	4/24/2023	1,679.30	OUTSTANDING	ACCOUNTS_PAYA BLE
129619 Check	129618 Check	8898 Office Depot Dept	4/24/2023	48.21	OUTSTANDING	ACCOUNTS_PAYA
129620 Check	129619 Check	70203 Music & Arts	4/24/2023	45.58	OUTSTANDING	ACCOUNTS_PAYA
129621 Check	129620 Check		4/24/2023	337.90	OUTSTANDING	ACCOUNTS_PAYA
129622 Check	129621 Check		4/24/2023	786.34	OUTSTANDING	ACCOUNTS_PAYA
129623 Check	129622 Check	70312 Ohio FFA	4/24/2023	110.00	OUTSTANDING	ACCOUNTS_PAYA
129624 Check	129623 Check		4/24/2023	96.70	OUTSTANDING	ACCOUNTS_PAYA
129625 Check	129624 Check		4/24/2023	471.60	OUTSTANDING	ACCOUNTS_PAYA
129626 Check 789590 Adams, Nadine 4/24/2023 75.80 OUTSTANDING ACCC BLE	129625 Check	723780 Direct Energy	4/24/2023	4,112.46	OUTSTANDING	ACCOUNTS_PAYA
129627 Check 790333 Newark City Schools 4/24/2023 150.00 OUTSTANDING ACCC BLE 129628 Check 790360 Kuhn, Charleen 4/24/2023 31.70 OUTSTANDING ACCC BLE 129629 Check 790367 Strategic Management Solutions 4/24/2023 2,365.52 OUTSTANDING ACCC BLE 129630 Check 790702 Kerns, Kelly 4/24/2023 47.50 OUTSTANDING ACCC BLE 129631 Check 790734 Easton Telecom Services, LLC 4/24/2023 546.40 OUTSTANDING ACCC BLE 129632 Check 790857 WorkHealth 4/24/2023 638.00 OUTSTANDING ACCC BLE 129633 Check 791690 Westerville City School Dist. 4/24/2023 100.00 OUTSTANDING ACCC BLE 129634 Check 792230 The Learning 4/24/2023 13,376.87 OUTSTANDING ACCC	129626 Check		4/24/2023	75.80	OUTSTANDING	ACCOUNTS_PAYA
129628 Check 790360 Kuhn, Charleen 4/24/2023 31.70 OUTSTANDING ACCC BLE 129629 Check 790367 Strategic Management Solutions 4/24/2023 2,365.52 OUTSTANDING ACCC BLE 129630 Check 790702 Kerns, Kelly 4/24/2023 47.50 OUTSTANDING ACCC BLE 129631 Check 790734 Easton Telecom Services, LLC 4/24/2023 546.40 OUTSTANDING ACCC BLE 129632 Check 790857 WorkHealth 4/24/2023 638.00 OUTSTANDING ACCC BLE 129633 Check 791690 Westerville City School Dist. 4/24/2023 100.00 OUTSTANDING ACCC BLE 129634 Check 79230 The Learning 4/24/2023 13,376.87 OUTSTANDING ACCC	129627 Check		4/24/2023	150.00	OUTSTANDING	ACCOUNTS_PAYA
129629 Check 790367 Strategic Management Solutions 4/24/2023 2,365.52 OUTSTANDING ACCC BLE 129630 Check 790702 Kerns, Kelly 4/24/2023 47.50 OUTSTANDING ACCC BLE 129631 Check 790734 Easton Telecom Services, LLC 4/24/2023 546.40 OUTSTANDING ACCC BLE 129632 Check 790857 WorkHealth 4/24/2023 638.00 OUTSTANDING ACCC BLE 129633 Check 791690 Westerville City School Dist. 4/24/2023 100.00 OUTSTANDING ACCC BLE 129634 Check 792230 The Learning 4/24/2023 13,376.87 OUTSTANDING ACCC	129628 Check		4/24/2023	31.70	OUTSTANDING	ACCOUNTS_PAYA
129630 Check 790702 Kerns, Kelly 4/24/2023 47.50 OUTSTANDING ACCC BLE 129631 Check 790734 Easton Telecom Services, LLC 4/24/2023 546.40 OUTSTANDING ACCC BLE 129632 Check 790857 WorkHealth 4/24/2023 638.00 OUTSTANDING ACCC BLE 129633 Check 791690 Westerville City School Dist. 4/24/2023 100.00 OUTSTANDING ACCC BLE 129634 Check 792230 The Learning 4/24/2023 13,376.87 OUTSTANDING ACCC	129629 Check	Management	4/24/2023	2,365.52	OUTSTANDING	ACCOUNTS_PAYA
129631 Check 790734 Easton Telecom Services, LLC 4/24/2023 546.40 OUTSTANDING ACCC BLE 129632 Check 790857 WorkHealth 4/24/2023 638.00 OUTSTANDING ACCC BLE 129633 Check 791690 Westerville City School Dist. 4/24/2023 100.00 OUTSTANDING ACCC BLE 129634 Check 79230 The Learning 4/24/2023 13,376.87 OUTSTANDING ACCC	129630 Check		4/24/2023	47.50	OUTSTANDING	ACCOUNTS_PAYA
129632 Check 790857 WorkHealth 4/24/2023 638.00 OUTSTANDING ACCC BLE 129633 Check 791690 Westerville City 4/24/2023 100.00 OUTSTANDING ACCC School Dist. BLE 129634 Check 792230 The Learning 4/24/2023 13,376.87 OUTSTANDING ACCC	129631 Check		4/24/2023	546.40	OUTSTANDING	ACCOUNTS_PAYA
129633 Check 791690 Westerville City 4/24/2023 100.00 OUTSTANDING ACCC School Dist. BLE 129634 Check 792230 The Learning 4/24/2023 13,376.87 OUTSTANDING ACCC	129632 Check		4/24/2023	638.00	OUTSTANDING	ACCOUNTS_PAYA
129634 Check 792230 The Learning 4/24/2023 13,376.87 OUTSTANDING ACCO	129633 Check		4/24/2023	100.00	OUTSTANDING	ACCOUNTS_PAYA
Spectrum, Ltd. BLE	129634 Check		4/24/2023	13,376.87	OUTSTANDING	ACCOUNTS_PAYA BLE

Check # Check Type	Vendor # Primary Name	Date	Amount Reconc	ile Date Status V	oid Date Type
129635 Check	792286 Britenstine Environmental	4/24/2023	\$ 881.20	OUTSTANDING	ACCOUNTS_PAYA BLE
129636 Check	792393 State Security, LLC	4/24/2023	2,935.00	OUTSTANDING	ACCOUNTS_PAYA BLE
129637 Check	792443 Batteries Plus	4/24/2023	463.52	OUTSTANDING	ACCOUNTS_PAYA BLE
129638 Check	792640 Beem's BP Distributing, Inc.	4/24/2023	8,744.05	OUTSTANDING	ACCOUNTS_PAYA BLE
129639 Check	792842 Erjavec, Erin	4/24/2023	352.50	OUTSTANDING	ACCOUNTS_PAYA BLE
129640 Check	793024 McGraw-Hill Education, Inc.	4/24/2023	3,151.61	OUTSTANDING	ACCOUNTS_PAYA BLE
129641 Check	793376 Sherwin-Williams Store #1383	4/24/2023	55.60	OUTSTANDING	ACCOUNTS_PAYA BLE
129642 Check	793710 Rush Truck Centers of Ohio, Inc.	4/24/2023	20.75	OUTSTANDING	ACCOUNTS_PAYA BLE
129643 Check	793732 Jet's Pizza	4/24/2023	4,104.00	OUTSTANDING	ACCOUNTS_PAYA BLE
129644 Check	793894 United Dairy, Inc.	4/24/2023	5,824.86	OUTSTANDING	ACCOUNTS_PAYA BLE
129645 Check	793906 Valley Tire Company	4/24/2023	2,343.00	OUTSTANDING	ACCOUNTS_PAYA BLE
129646 Check	793909 Porta Kleen	4/24/2023	115.00	OUTSTANDING	ACCOUNTS_PAYA BLE
129647 Check	794068 Roger E. Howard	4/24/2023	11,153.64	OUTSTANDING	ACCOUNTS_PAYA BLE
129648 Check	794384 Lakewood High School	4/24/2023	250.00	OUTSTANDING	ACCOUNTS_PAYA BLE
129649 Check	794800 Heller, Rachael R	4/24/2023	100.00	OUTSTANDING	ACCOUNTS_PAYA BLE
129650 Check	795186 W.W.Williams Company LLC (The)	4/24/2023	1,744.08	OUTSTANDING	ACCOUNTS_PAYA BLE
129651 Check	795223 Olentangy Local Schools	4/24/2023	300.00	OUTSTANDING	ACCOUNTS_PAYA BLE
129652 Check	795287 Varsity News Network, Inc.	4/24/2023	413.90	OUTSTANDING	ACCOUNTS_PAYA BLE
129653 Check	795298 Big Walnut Apparel	4/24/2023	298.19	OUTSTANDING	ACCOUNTS_PAYA BLE
129654 Check	795393 Reida, Teresa	4/24/2023	31.70	OUTSTANDING	ACCOUNTS_PAYA BLE
129655 Check	795449 J & J Enterprises- Westerville	4/24/2023	115.36	OUTSTANDING	ACCOUNTS_PAYA BLE
129656 Check	795469 Viau, Alaine	4/24/2023	468.58	OUTSTANDING	ACCOUNTS_PAYA BLE
129657 Check	795685 US Bank National Association	4/24/2023	10,472.27	OUTSTANDING	ACCOUNTS_PAYA BLE
129658 Check	795704 Payne, Layne	4/24/2023	23.95	OUTSTANDING	ACCOUNTS_PAYA BLE

Check # Check Type	Vendor # Primary Name	Date	Amount	Reconcile Date Status	Void Date Type
129659 Check	795712 Hard Eight LLC	4/24/2023	\$ 460.00	OUTSTANDING	ACCOUNTS_PAYA BLE
129660 Check	795842 Coulson, Grant Goodwin	4/24/2023	600.00	OUTSTANDING	ACCOUNTS_PAYA BLE
129661 Check	795853 The Brewer- Garrett Company	4/24/2023	20,800.00	OUTSTANDING	ACCOUNTS_PAYA BLE
129662 Check	795867 Moore, Sydney	4/24/2023	59.88	OUTSTANDING	ACCOUNTS_PAYA BLE
129663 Check	795884 Moroz, Madelyn	4/24/2023	400.00	OUTSTANDING	ACCOUNTS_PAYA BLE
129664 Check	795905 CRH OHIO LTD	4/24/2023	23.97	OUTSTANDING	ACCOUNTS_PAYA BLE
129665 Check	991318 Quadient Leasing USA, Inc.	4/24/2023	998.10	OUTSTANDING	ACCOUNTS_PAYA BLE
129666 Check	991327 Precision Fields, LLC	4/24/2023	14,846.37	OUTSTANDING	ACCOUNTS_PAYA BLE
129667 Check	991599 WEX Health, Inc.	4/24/2023	989.55	OUTSTANDING	ACCOUNTS_PAYA BLE
129668 Check	991630 Garland/DBS, Inc.	4/24/2023	22,061.48	OUTSTANDING	ACCOUNTS_PAYA BLE
129669 Check	991658 Chardon Laboratories, Inc.	4/24/2023	710.00	OUTSTANDING	ACCOUNTS_PAYA BLE
129670 Check	991712 Parker, Francesca	4/24/2023	235.42	OUTSTANDING	ACCOUNTS_PAYA BLE
129671 Check	991725 The Powell Company	4/24/2023	2,486.91	OUTSTANDING	ACCOUNTS_PAYA BLE
129672 Check	991726 Fujii, Samuel	4/24/2023	400.00	OUTSTANDING	ACCOUNTS_PAYA BLE
129673 Check	991768 AGParts Worldwide, Inc	4/24/2023	299.00	OUTSTANDING	ACCOUNTS_PAYA BLE
129674 Check	991769 National Automotive Parts Association	4/24/2023	1,733.33	OUTSTANDING	ACCOUNTS_PAYA BLE
129675 Check	991788 Glass, Lee Anthony	4/24/2023	100.00	OUTSTANDING	ACCOUNTS_PAYA BLE
129676 Check	991797 Bodnar, Michelle	4/24/2023	668.10	OUTSTANDING	ACCOUNTS_PAYA BLE
129677 Check	991806 Krasky, Meghan	4/24/2023	68.47	OUTSTANDING	ACCOUNTS_PAYA BLE
129678 Check	991849 United States Awards, Inc.	4/24/2023	2,307.93	OUTSTANDING	ACCOUNTS_PAYA BLE
129679 Check	991856 Maxim Healthcare Staffing Services Inc.	4/24/2023	1,581.60	OUTSTANDING	ACCOUNTS_PAYA BLE
129680 Check	991859 Dalchem Corp	4/24/2023	74.00	OUTSTANDING	ACCOUNTS_PAYA BLE
129681 Check	991862 Mitchell, Roman	4/24/2023	150.00	OUTSTANDING	ACCOUNTS_PAYA BLE
129682 Check	991879 Erndt, Sophia	4/24/2023	400.00	OUTSTANDING	ACCOUNTS_PAYA BLE

Check # Check Type	Vendor # Primary Name	Date	Amount	Reconcile Date Status	Void Date Type
129683 Check	991900 Johns, James D. (Jay)	4/24/2023	\$ 1,500.00	OUTSTANDING	ACCOUNTS_PAYA BLE
129684 Check	991957 Convergint Technologies, LLC	4/24/2023	974.20	OUTSTANDING	ACCOUNTS_PAYA BLE
129685 Check	991959 Service Lighting and Electrical Supplies, DBA:1000Bulbs.co	4/24/2023	493.90	OUTSTANDING	ACCOUNTS_PAYA BLE
129686 Check	991962 Vaughn Industries, LLC	4/24/2023	10,047.67	OUTSTANDING	ACCOUNTS_PAYA BLE
129687 Check	991964 D'Amico, Brian T. DBA: Meeko Entertainment, LLC	4/24/2023	500.00	OUTSTANDING	ACCOUNTS_PAYA BLE
129688 Check	991968 Zindler-Mollett, Laura E.	4/24/2023	301.82	OUTSTANDING	ACCOUNTS_PAYA BLE
129689 Check	991976 Mott, John W.	4/24/2023	500.00	OUTSTANDING	ACCOUNTS_PAYA BLE
129690 Check	991996 Wagner Costume Collective LLC	4/24/2023	235.00	OUTSTANDING	ACCOUNTS_PAYA BLE
129691 Check	991998 Sunbury Florist, LLC	4/24/2023	125.00	OUTSTANDING	ACCOUNTS_PAYA BLE
129692 Check	992019 Kaylor, Mya	4/24/2023	400.00	OUTSTANDING	ACCOUNTS_PAYA BLE
129693 Check	1008 Rumpke of Ohio, Inc.	4/26/2023	6,102.74	OUTSTANDING	ACCOUNTS_PAYA BLE
129694 Check	1115 Del-Co Water Co.	4/26/2023	220.00	OUTSTANDING	ACCOUNTS_PAYA BLE
129695 Check	723780 Direct Energy Business, LLC	4/26/2023	6,355.15	OUTSTANDING	ACCOUNTS_PAYA BLE

Grand Total \$ 3,970,584.17





COMPARISON OF FISCAL YEAR 2023 YTD APPROPRIATIONS WITH FISCAL YTD ACTUAL -ALL FUNDS (EXCLUDING GENERAL FUND)

AND

INVESTMENT REPORT FOR ALL FUNDS

	BOE Approved Notes Appropriation	Prior FY Encumbrance	FYTD Expendable	FYTD Expenditures	Current Encumbrances	Unencumbered Balance	Unencumbered Percent
001 - GENERAL FUND	48,244,242	675,718	48,919,960	39,466,995	1,258,418	8,194,548	17%
002 - BOND RETIREMENT	8,935,502	-	8,935,502	6,451,847	2,471,020	12,635	0%
003 - PERMANENT IMPROVEMENT	2,249,935	824,611	3,074,546	1,383,127	316,607	1,374,812	45%
004 - BUILDING IMPROVEMENT	727,000	5,293,810	6,020,810	3,604,652	2,021,313	394,845	7%
006 - FOOD SERVICE	2,035,120	18,101	2,053,220	1,505,614	253,179	294,427	14%
014 - ROTARY-INTERNAL SERVICES	21,936	-	21,936	5,129	16,199	607	3%
018 - PUBLIC SCHOOL SUPPORT	148,408	5,043	153,451	52,008	46,248	55,196	36%
019 - OTHER GRANT	15,006	-	15,006	4,367	5,945	4,694	31%
022 - DISTRICT AGENCY	231,274	2,149	233,423	168,105	8,442	56,876	24%
070 - CAPITAL PROJECTS	74,000	30,984	104,984	46,663	4,944	53,378	51%
200 - STUDENT MANAGED ACTIVITY	132,749	26,166	158,915	84,875	62,011	12,029	8%
300 - DISTRICT MANAGED STUDENT ACTIVITY	478,581	6,036	484,617	389,189	62,937	32,491	7%
401 - AUXILLIARY SERVICES	559,412	20,972	580,384	296,409	242,046	41,929	7%
451 - DATA COMMUNICATION FUND	12,600	-	12,600	-	-	12,600	100%
467 - STUDENT WELLNESS AND SUCCESS	3,025	-	3,025	2,000	1,045	(20)	-1%
499 - MISCELLANEOUS STATE GRANT FUND	372,457	21,335	393,792	52,299	14,283	327,210	83%
507 - ESSER FUND	2,865,873	-	2,865,873	1,192,343	226,313	1,447,217	0%
516 - IDEA PART-B GRANT	1,290,714	36,770	1,327,484	720,968	93,826	512,690	39%
551 LIMITED ENGLISH PROFICIENCY	10,791	-	10,791	-	-	10,791	100%
572 - TITLE I	178,988	5,983	184,971	166,802	-	18,168	10%
584 - TITLE IV ACADEMIC ENRICHMENT	32,024	-	32,024	12,856	-	19,168	60%
587 - EARLY CHILDHOOD SPECIAL EDUCATION GRANT	26,635	-	26,635	23,638	-	2,997	11%
590 - TITLE II-A IMPROVING TEACHER QUALITY	139,867	13,782	153,649	66,188	23,660	63,800	42%
599 - MISCELLANEOUS FEDERAL GRANTS		<u> </u>					100%
TOTAL ALL FUNDS	20,541,896	6,305,742	26,847,638	16,229,079	5,870,018	4,748,541	18%
# - The accounts have adequate current or anticinated re-	68,786,137.97	6,981,460	75,767,598	55,696,074	7,128,436	12,943,089	

^{# -} The accounts have adequate current or anticipated resources and appropriation modifications will be made to account for this and other necessary appropriations.

BIG WALNUT LOCAL SCHOOL DISTRICT INVESTMENT PORTFOLIO

April 30, 2023

Institution Instrument Type Cost Basis Date Rate Date Maturity Remaining Funds	est_
### Fifth Third Securities, Inc Investments 4) U.S. Treasury Note U.S. Treasurer \$516,621.09 12/15/2021 0.46% 6/30/2023 61 \$659 5) U.S. Treasury Note U.S. Treasurer \$520,019.53 12/15/2021 0.65% 12/31/2023 245 \$3,671 6) U.S. Treasury Note U.S. Treasurer \$511,816.41 12/15/2021 0.81% 6/30/2024 427 \$7,652 7) U.S. Treasury Note U.S. Treasurer \$394,556.25 12/15/2021 0.88% 9/15/2024 504 \$9,193 #### Fifth Third Investment Total Subtotal \$1,943,013.28 ###################################	y
4) U.S. Treasury Note U.S. Treasurer \$516,621.09 12/15/2021 0.46% 6/30/2023 61 \$659 5) U.S. Treasury Note U.S. Treasurer \$520,019.53 12/15/2021 0.65% 12/31/2023 245 \$3,671 6) U.S. Treasury Note U.S. Treasurer \$511,816.41 12/15/2021 0.81% 6/30/2024 427 \$7,652 7) U.S. Treasury Note U.S. Treasurer \$394,556.25 12/15/2021 0.88% 9/15/2024 504 \$9,193 Fifth Third Investment Total Subtotal \$1,943,013.28 RedTree Investment Group - Investments City National Bank Certificates of Deposit \$243,756.00 11/23/2022 4.85% 11/25/2024 575 \$23,654 Univest Bank & Trust Co Certificates of Deposit \$248,751.00 12/29/2022 4.40% 12/30/2024 610 \$19,173 JP Morgan Commercial Paper \$296,144.83 9/12/2022 4.02% 6/7/2023 38 \$8,855	
5) U.S. Treasury Note U.S. Treasurer \$520,019.53 12/15/2021 0.65% 12/31/2023 245 \$3,671 6) U.S. Treasury Note U.S. Treasurer \$511,816.41 12/15/2021 0.81% 6/30/2024 427 \$7,652 7) U.S. Treasury Note U.S. Treasurer \$394,556.25 12/15/2021 0.88% 9/15/2024 504 \$9,193 Fifth Third Investment Total Subtotal \$1,943,013.28 RedTree Investment Group - Investments City National Bank Certificates of Deposit Univest Bank & Trust Co Certificates of Deposit \$243,756.00 11/23/2022 4.85% 11/25/2024 575 \$23,654 Univest Bank & Trust Co Certificates of Deposit \$248,751.00 12/29/2022 4.40% 12/30/2024 610 \$19,173 JP Morgan Commercial Paper \$296,144.83 9/12/2022 4.02% 6/7/2023 38 \$8,855	10
6) U.S. Treasury Note U.S. Treasurer \$511,816.41 12/15/2021 0.81% 6/30/2024 427 \$7,652 7) U.S. Treasury Note U.S. Treasurer \$394,556.25 12/15/2021 0.88% 9/15/2024 504 \$9,193 **RedTree Investment Group - Investments City National Bank Certificates of Deposit Univest Bank & Trust Co Certificates of Deposit JP Morgan Commercial Paper \$296,144.83 9/12/2022 4.02% 6/7/2023 38 \$8,855	
7) U.S. Treasury Note U.S. Treasurer \$394,556.25 12/15/2021 0.88% 9/15/2024 504 \$9,193 Fifth Third Investment Total Subtotal \$1,943,013.28 RedTree Investment Group - Investments City National Bank Certificates of Deposit Univest Bank & Trust Co Certificates of Deposit \$243,756.00 11/23/2022 4.85% 11/25/2024 575 \$23,654 Univest Bank & Trust Co Certificates of Deposit \$248,751.00 12/29/2022 4.40% 12/30/2024 610 \$19,173 JP Morgan Commercial Paper \$296,144.83 9/12/2022 4.02% 6/7/2023 38 \$8,855	
Fifth Third Investment Total Subtotal \$1,943,013.28 RedTree Investment Group - Investments City National Bank Certificates of Deposit \$243,756.00 11/23/2022 4.85% 11/25/2024 575 \$23,654 Univest Bank & Trust Co Certificates of Deposit \$248,751.00 12/29/2022 4.40% 12/30/2024 610 \$19,173 JP Morgan Commercial Paper \$296,144.83 9/12/2022 4.02% 6/7/2023 38 \$8,855	
RedTree Investment Group - Investments City National Bank Certificates of Deposit \$243,756.00 11/23/2022 4.85% 11/25/2024 575 \$23,654 Univest Bank & Trust Co Certificates of Deposit \$248,751.00 12/29/2022 4.40% 12/30/2024 610 \$19,173 JP Morgan Commercial Paper \$296,144.83 9/12/2022 4.02% 6/7/2023 38 \$8,855	.75
City National Bank Certificates of Deposit \$243,756.00 11/23/2022 4.85% 11/25/2024 575 \$23,654 Univest Bank & Trust Co Certificates of Deposit \$248,751.00 12/29/2022 4.40% 12/30/2024 610 \$19,173 JP Morgan Commercial Paper \$296,144.83 9/12/2022 4.02% 6/7/2023 38 \$8,855	
Univest Bank & Trust Co Certificates of Deposit \$248,751.00 12/29/2022 4.40% 12/30/2024 610 \$19,173 JP Morgan Commercial Paper \$296,144.83 9/12/2022 4.02% 6/7/2023 38 \$8,855	
JP Morgan Commercial Paper \$296,144.83 9/12/2022 4.02% 6/7/2023 38 \$8,855	.55
	.00
	.17
Toyota Motor Credit Commercial Paper \$291,112.50 9/12/2022 4.07% 6/9/2023 40 \$8,887	.50
TD USA Commercial Paper \$387,790.00 9/15/2022 4.20% 6/12/2023 43 \$12,210	
Canadian Imp Holding Commercial Paper \$299,923.71 9/20/2022 4.50% 6/16/2023 47 \$10,076	.29
1) Bethel Local School District Municipal Bond \$217,154.25 7/28/2020 1.11% 11/1/2023 185 \$7,845	.75
2) City of Farview Park Municipal Bond \$165,000.00 7/1/2021 0.35% 12/1/2023 215 \$858	.84
3) Federal Home Loan Bank U.S. Gov't Agency Note \$150,000.00 6/28/2021 0.40% 6/28/2024 425 \$1,095	.00
4) Federal Home Loan Bank U.S. Gov't Agency Note \$260,000.00 8/26/2021 0.54% 8/26/2024 484 \$2,782	.00
Federal Home Loan Bank U.S. Gov't Agency Note \$134,046.50 9/30/2022 4.25% 9/30/2025 884 \$14,343	.75
Federal Home Loan Bank U.S. Gov't Agency Note \$343,320.35 12/5/2022 4.64% 5/5/2023 5 \$6,679	.65
Federal Home Loan Bank U.S. Gov't Agency Note \$189,910.70 1/26/2023 4.75% 3/8/2024 313 \$9,025	.00
Federal Home Loan Bank U.S. Gov't Agency Note \$250,000.00 1/30/2023 5.00% 1/26/2024 271 \$12,361	.11
Federal Home Loan Bank U.S. Gov't Agency Note \$495,723.57 1/31/2023 4.78% 6/21/2023 52 \$9,276	.43
Federal Home Loan Bank U.S. Gov't Agency Note \$330,000.00 3/30/2023 6.00% 3/30/2025 700 \$39,600	.00
Federal Home Loan Bank U.S. Gov't Agency Note \$298,137.00 3/30/2023 3.88% 3/30/2026 1065 \$34,875	.00
1) U.S. Treasury Note U.S. Treasurer \$249,658.20 6/30/2021 0.42% 4/15/2024 351 \$1,875	.00
2) U.S. Treasury Note U.S. Treasurer \$498,750.00 12/3/2021 0.63% 11/30/2023 214 \$3,750	.00
3) U.S. Treasury Note U.S. Treasurer \$497,792.97 12/6/2021 0.61% 10/31/2023 184 \$2,812	.50
U.S. Treasury Note U.S. Treasurer Bill \$716,541.60 3/9/2023 5.10% 9/7/2023 130 \$18,458	.40
1) U.S. Treasury Note U.S. Treasurer \$496,757.81 12/15/2021 0.61% 9/30/2023 153 \$1,875	
Government Debt - Federal Agency Subtotal \$7,060,270.99	
Cook Accounts	
<u>Cash Accounts</u> 1) First Commonwealth Bank Checking - SM \$118,181.71 4/30/2023 0.06% 5/1/2023 1 \$0	.19
·	
2) Federated Govt Obligations Is Money Market \$1,684,958.38 4/30/2023 2.10% 5/1/2023 1 \$96	
	.66
4) Star Ohio - General Money Market \$10,114,398.48 4/30/2023 2.28% 5/1/2023 1 \$631	.80
Cash Account Subtotal \$11,928,989.70	
Total Interim Funds \$20,932,273.97	
ACTIVE FUNDS - General Operating Funds	
1) First Commonwealth Bank Checking - General \$20,225,875.01 4/30/2023 0.02% 5/1/2023 1 \$11	
· · · · · · · · · · · · · · · · · · ·	.08
Total Active Funds \$20,430,797.60	.08 .00
Total Active and Interim Funds - General Operating \$41,363,071.57 1.23% 60 \$2,680,819	

BIG WALNUT LOCAL SCHOOL DISTRICT CONSTRUCTION - INVESTMENT PORTFOLIO April 30, 2023

<u>Institut</u>	<u>ion</u>	Instrument Type	<u>Cost Basis</u>	<u>Purchase</u> <u>Date</u>	<u>Yield</u> <u>Rate</u>	<u>Maturity</u> <u>Date</u>	<u>Days to</u> <u>Maturity</u>	Est. Earnings Remaining
May 2019 - Bond Proc	<u>eeds</u>							
8) First American Tre Obligations Fund	easury	Money Market	\$3,672,267.08 +	4/30/2023	2.10%	5/1/2023	1	\$211.28
9) Star Ohio - Constr	uction Fund	Money Market	\$84,894.50 +	4/30/2023	2.28%	5/1/2023	1	\$5.30
Subtotal			\$3,757,161.58					
Total May 2019 - Bond	d Proceeds		\$3,757,161.58					
Grand Total Construct	ion Proceeds		\$3,757,161.58		2.10%		1	\$5,010,216.58

BIG WALNUT LOCAL SCHOOL DISTRICT INVESTMENT EARNINGS REVENUE

April 30, 2023

Fund	Month to Date	Year to Date
General Fund (001)	\$101,094.67	\$585,733.49
Building Project Fund (004-9017)	\$12,555.26	\$99,413.40
Food Service Fund (006)	\$0.00	\$10,564.33
Sunbury Meadows CDA (022-9200)	\$20.07	\$67.76
Auxillary Services Fund (401)	\$0.00	\$2,527.52
Total All Funds	\$113,670.00	\$698,306.50

Thank you for your review of the April 2023 Big Walnut Local School District Financial Report.



Big Walnut Local School District 110 Tippett Court Sunbury, OH 43074