Big Walnut Local School District

Monthly Financial Report

for the month ended December 31, 2022



Prepared By: Darren Jenkins Treasurer

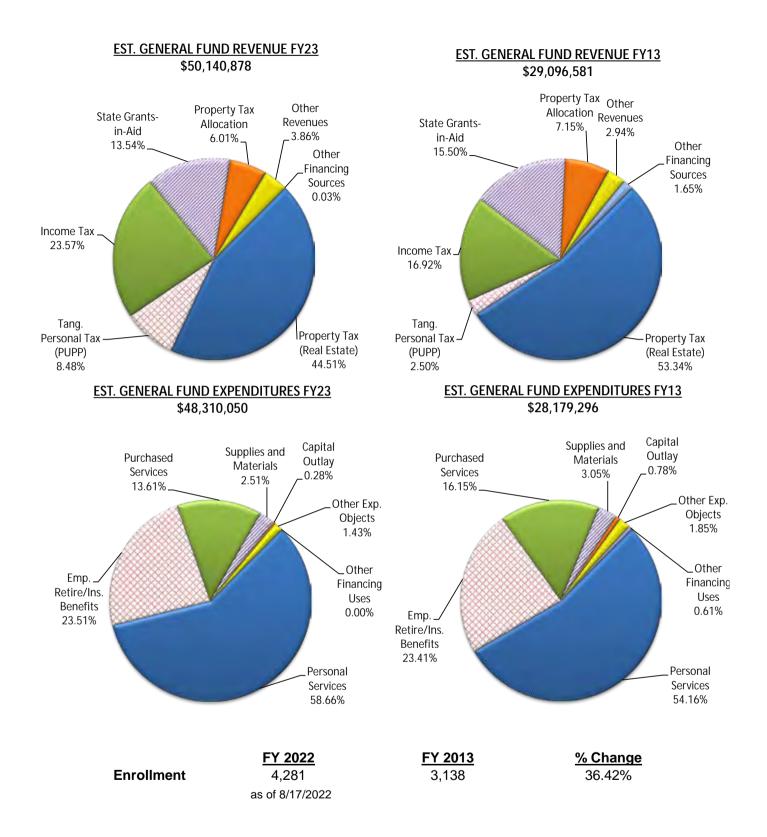
Description Page 1 Pie Chart of Estimated Revenue and Expenditures for fiscal years 2022-23 and 2012-13 Comparison of Fiscal Year 2023 YTD Estimated Revenue and 2 Expenditures with Fiscal Year 2023 YTD Actuals Variance Analysis 4 & 5 Comparison of Monthly Ending Cash Balances Comparison of Monthly and Total Revenues & Other Financing Sources 6&7 8&9 Comparison of Monthly and Total General Property Tax (Real Estate) 10 & 11 Comparison of Monthly and Total Tangible Personal Property Tax (PUPP) Comparison of Monthly and Total Income Tax 12 & 13 Comparison of Monthly and Total State Grants-in-Aid (Unrestricted & Restricted) 14 & 15 Comparison of Monthly and Total State Property Tax Allocations 16 & 17 18 & 19 Comparison of Monthly and Total Other Revenues & Other Financing Sources 20 & 21 Comparison of Monthly and Total Expenditures & Other Financing Uses Comparison of Monthly and Total Personal Services (Salaries & Wages) 22 & 23 Comparison of Monthly and Total Employees' Retirement/Insurance Benefits 24 & 25 26 & 27 Comparison of Monthly and Total Purchased Services 28 & 29 Comparison of Monthly and Total Supplies and Materials Comparison of Monthly and Total Capital Outlay 30 & 31 Comparison of Monthly and Total Other Expenditure Objects & Other Financing Uses 32 & 33

Table of Contents

All Funds Reports

| Receipts, Expenditures and Fund Balances All Funds (Fund Report) | 35 |
|---|---------|
| Summary Check Register (Disbursement Report) | 36 - 44 |
| Comparison of Fiscal Year 2023 YTD Appropriations with Fiscal YTD Actual Expenditures – All Funds (excluding General Fund) | 46 |
| Investments - All Funds | 47 - 49 |

Page Intentionally Left Blank



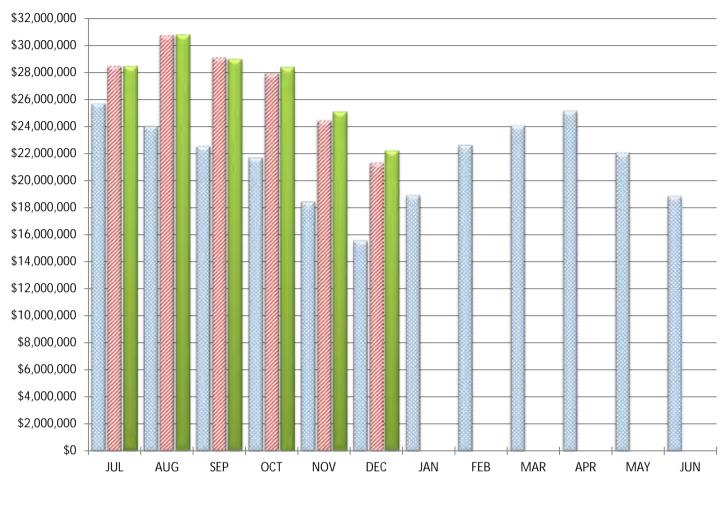
COMPARISON OF FISCAL YEAR 2023 YEAR-TO-DATE ESTIMATED REVENUES AND EXPENDITURES WITH FISCAL YEAR 2023 YEAR-TO-DATE ACTUALS GENERAL & REQUIRED DEBT SERVICE FUNDS ONLY

| CATEGORY | FY 23 EST. | FY 23 ACTUAL | VARIANCE | PERCENTAGE |
|--------------------------------------|--------------|--------------|---------------|------------|
| Revenues | | | | |
| General Property Tax (Real Estate) | \$11,031,077 | \$11,028,971 | (\$2,106) | 0.0% |
| Tangible Personal Property (PUPP) | 2,241,402 | 2,241,402 | 0 | 0.0% |
| Income Tax | 7,235,870 | 7,539,703 | 303,833 | 4.2% |
| Unrestricted State Grants-in-Aid | 2,262,281 | 3,396,354 | 1,134,073 | 50.1% |
| Restricted State Grants-in-Aid | 1,113,436 | 52,625 | (1,060,811) | -95.3% |
| Property Tax Allocation (Reimb.) | 1,576,827 | 1,580,802 | 3,976 | 0.3% |
| All Other Revenues | 1,078,460 | 1,244,619 | 166,158 | 15.4% |
| Total Revenues | 26,539,352 | 27,084,476 | 545,123 | 2.1% |
| Other Financing Sources | | | | |
| Advances-In | \$0 | \$0 | \$0 | 0.0% |
| All Other Financing Sources | 7,550 | 4,874 | (2,676) | -35.4% |
| Total Other Financing Sources | 7,550 | 4,874 | (2,676) | -35.4% |
| Total Revenues & Other Fin. Sources | \$26,546,903 | \$27,089,350 | \$542,447 | 2.0% |
| Expenditures | | | | |
| Personal Services (Salaries & Wages) | \$13,908,970 | \$13,529,206 | (\$379,764) | -2.7% |
| Retirement/Insurance Benefits | 5,694,952 | 5,392,670 | (302,282) | -5.3% |
| Purchased Services | 3,221,315 | 3,387,225 | 165,910 | 5.2% |
| Supplies and Materials | 771,298 | 931,586 | 160,288 | 20.8% |
| Capital Outlay | 113,500 | 140,555 | 27,055 | 23.8% |
| Other Expenditure Objects | 378,122 | 370,811 | (7,310) | -1.9% |
| Total Expenditures | 24,088,156 | 23,752,052 | (336,104) | -1.4% |
| Other Financing Uses | | | | |
| Operating Transfers-Out | \$0 | \$0 | \$0 | 0.0% |
| Advances-Out | 0 | 0 | 0 | 0.0% |
| All Other Financing Uses | 0 | 0 | 0 | 0.0% |
| Total Other Financing Uses | \$0 | \$0 | \$0 | 0.0% |
| Total Expenditures & Other Fin. Uses | \$24,088,156 | \$23,752,052 | (\$336,104) | -1.4% |
| Excess of Revenues & Other Fin. | | | | |
| Sources over (under) Expenditures & | | | | |
| Other Fin. Uses | \$2,458,747 | \$3,337,298 | \$878,551 | 35.7% |
| Beginning Cash Balance July 1 | \$18,858,472 | \$18,858,472 | \$0 | 0.0% |
| Ending Cash Balance | \$21,317,220 | \$22,195,770 | \$878,551 | 4.1% |
| Estimated Encumbrances | \$0 | \$2,701,553 | (\$2,701,553) | |
| Unreserved Fund Balance | \$21,317,220 | \$19,494,217 | (\$1,823,003) | |
| | | | | |



VARIANCE ANALYSIS - GENERAL FUND

COMPARISON OF MONTHLY ENDING CASH BALANCES



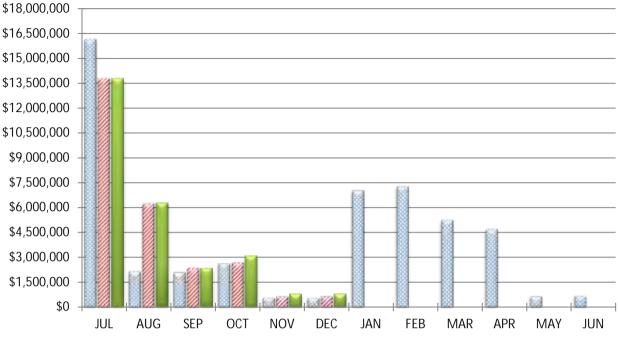
🖬 FY 22 ACTUAL 🛛 🖉 FY 23 EST.

FY 23 ACTUAL

COMPARISON OF MONTHLY ENDING CASH BALANCES

December 31, 2022

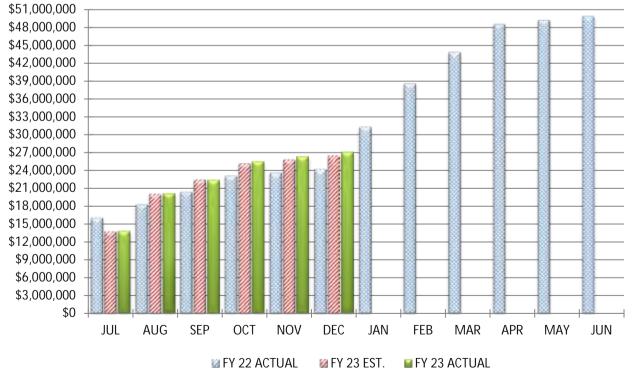
| Actual Cash Balance | | \$22,195,770 |
|--------------------------------|------|--------------|
| Estimated Cash Balance | | \$21,317,220 |
| Variance From Estimate | OVER | \$878,551 |
| Percent Variance From Estimate | OVER | 4.12% |
| Previous Year Cash Balance | | \$15,578,795 |



COMPARISON OF TOTAL MONTHLY REVENUES & OTHER FINANCING SOURCES

S FY 22 ACTUAL S FY 23 EST. S FY 23 ACTUAL

COMPARISON OF TOTAL YEAR-TO-DATE REVENUES & OTHER FINANCING SOURCES

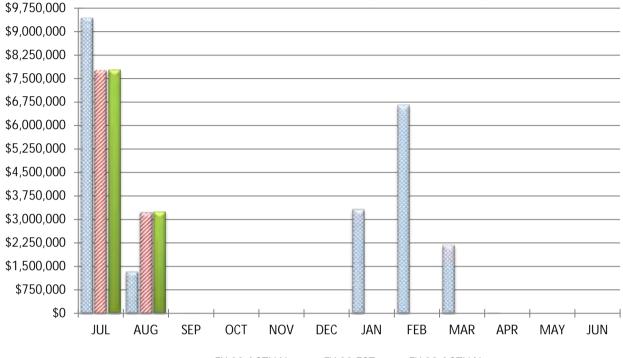


COMPARISON TOTAL REVENUES & OTHER FINANCING SOURCES

December 31, 2022

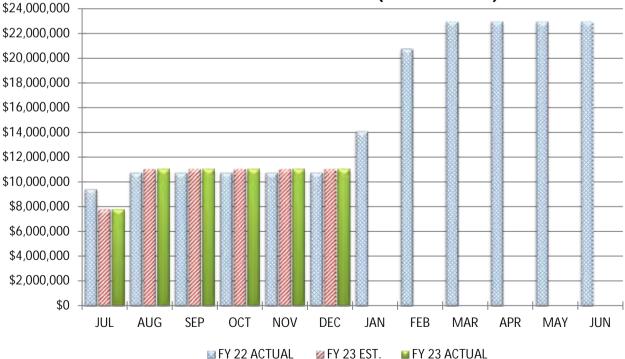
| | | MONTH | | YEAR-TO-DATE |
|------------------------------|---------|-----------|--------|--------------|
| Actual Receipts | | \$785,197 | | \$27,089,350 |
| Estimated Receipts | | \$676,323 | | \$26,546,903 |
| | | | | |
| Variance From Estimate | OVER | \$108,874 | OVER | \$542,447 |
| Variance From Estimate | OVER | 16.10% | OVER | 2.04% |
| Actual Prior Year | | \$580,811 | | \$24,305,594 |
| Total 2022-2023 Estimate | | | | \$52,995,910 |
| Percent Of Total Estimate Re | eceived | | | 51.12% |
| Percent Of Budget Year Com | pleted | 6 1 | Months | 50.00% |

COMPARISON OF TOTAL MONTHLY GENERAL PROPERTY TAX (REAL ESTATE)



STATES FY 22 ACTUAL STATES FY 23 EST. STATUAL

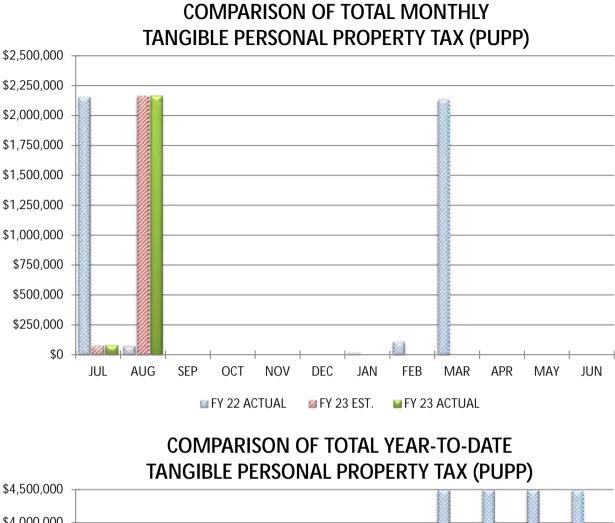
COMPARISON OF TOTAL YEAR-TO-DATE GENERAL PROPERTY TAX (REAL ESTATE)

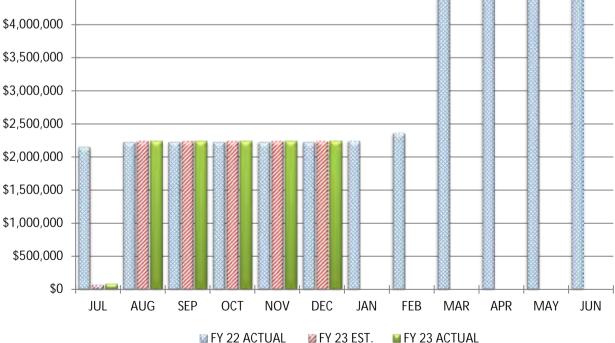


COMPARISON OF GENERAL PROPERTY TAX (REAL ESTATE)

December 31, 2022

| | MONTH | | YEAR-TO-DATE |
|------------------------------------|-------|--------|--------------|
| Actual Real Estate Tax Receipts | \$0 | | \$11,028,971 |
| Estimated Real Estate Tax Receipts | \$0 | | \$11,031,077 |
| | | | |
| Variance From Estimate | \$0 | UNDER | (\$2,106) |
| Variance From Estimate | 0.00% | UNDER | -0.02% |
| Actual Prior Year | \$0 | | \$10,792,180 |
| Total 2022-2023 Estimate | | | \$23,585,881 |
| Percent Of Total Estimate Received | | | 46.76% |
| Percent Of Budget Year Completed | 6 | months | 50.00% |



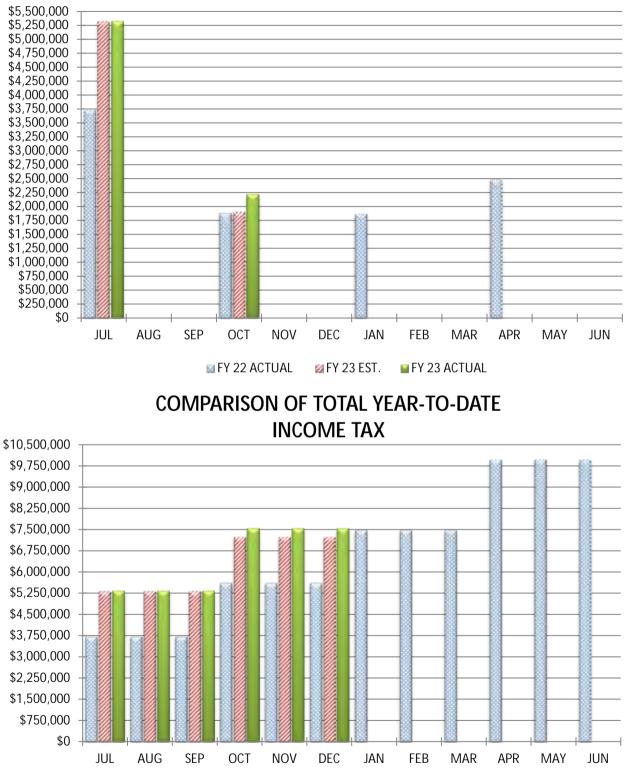


COMPARISON OF TANGIBLE PERSONAL PROPERTY TAX (PUPP)

December 31, 2022

| | MONTH | YEAR-TO-DATE |
|------------------------------------|----------|--------------|
| Actual PUPP Tax Receipts | \$0 | \$2,241,402 |
| Estimated PUPP Tax Receipts | \$0 | \$2,241,402 |
| | | |
| Variance From Estimate | \$0 | \$0 |
| Variance From Estimate | 0.00% | 0.00% |
| Actual Prior Year | \$0 | \$2,231,099 |
| Total 2022-2023 Estimate | | \$4,493,097 |
| Percent Of Total Estimate Received | | 49.89% |
| Percent Of Budget Year Completed | 6 months | 50.00% |

COMPARISON OF TOTAL MONTHLY INCOME TAX

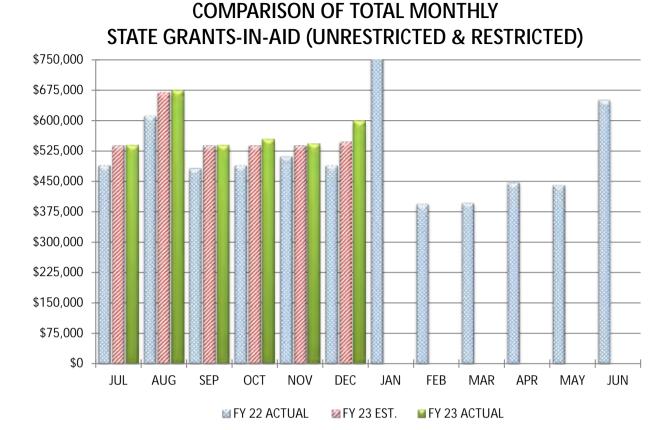


🔤 FY 22 ACTUAL 🛛 🔤 FY 23 EST. 🛛 📓 FY 23 ACTUAL

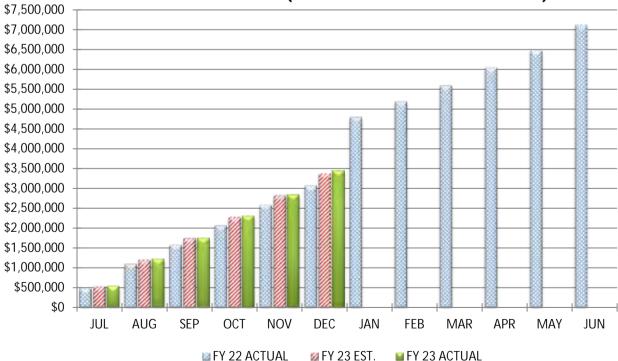
COMPARISON OF INCOME TAX

December 31, 2022

| | MONTH | | YEAR-TO-DATE |
|------------------------------------|-------|--------|--------------|
| Actual State Receipts | \$0 | | \$7,539,703 |
| Estimated State Receipts | \$0 | | \$7,235,870 |
| | | | |
| Variance From Estimate | \$0 | OVER | \$303,833 |
| Variance From Estimate | 0.00% | OVER | 4.20% |
| Actual Prior Year | \$0 | | \$5,619,809 |
| Total 2022-2023 Estimate | | | \$12,493,658 |
| Percent Of Total Estimate Received | | | 60.35% |
| Percent Of Budget Year Completed | 6 | months | 50.00% |



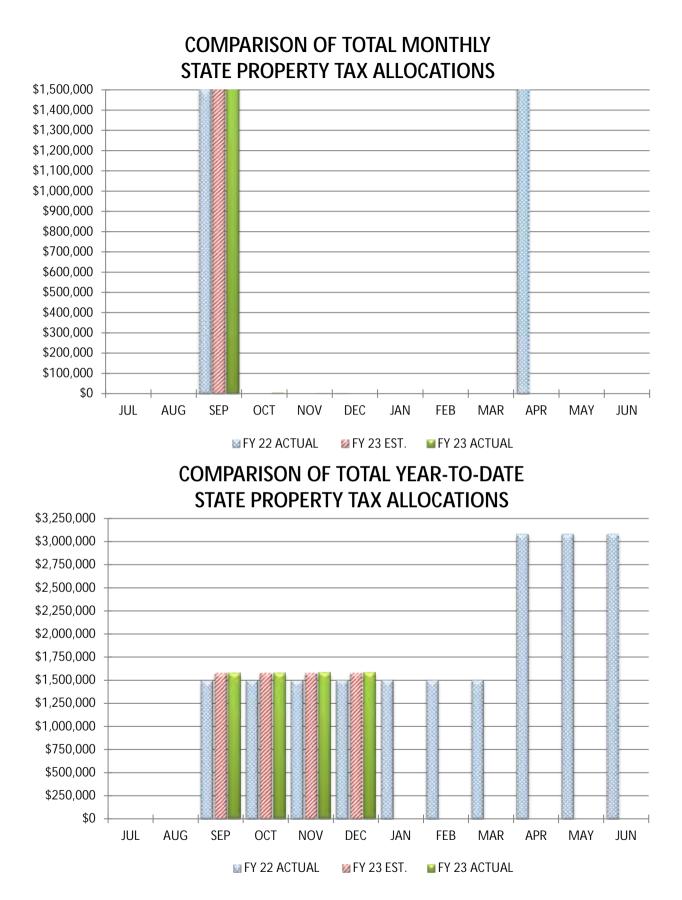
COMPARISON OF TOTAL YEAR-TO-DATE STATE GRANTS-IN-AID (URESTRICTED & RESTRICTED)



COMPARISON OF STATE GRANTS-IN-AID (UNRESTRICTED & RESTRICTED)

December 31, 2022

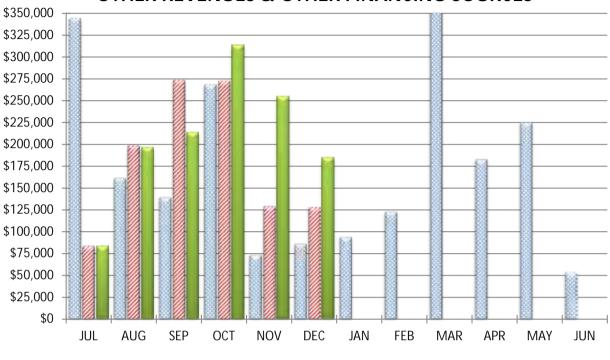
| | - | MONTH | | YEAR-TO-DATE |
|--------------------------------|-------|-----------|--------|--------------|
| Actual State Receipts | | \$599,722 | | \$3,448,980 |
| Estimated State Receipts | | \$548,113 | | \$3,375,718 |
| | | | | |
| Variance From Estimate | OVER | \$51,609 | OVER | \$73,262 |
| Variance From Estimate | OVER | 9.42% | OVER | 2.17% |
| Actual Prior Year | | \$490,267 | | \$3,078,206 |
| Total 2022-2023 Estimate | | | | \$7,177,664 |
| Percent Of Total Estimate Rece | eived | | | 48.05% |
| Percent Of Budget Year Compl | eted | 6 1 | months | 50.00% |



COMPARISON OF STATE PROPERTY TAX ALLOCATIONS

December 31, 2022

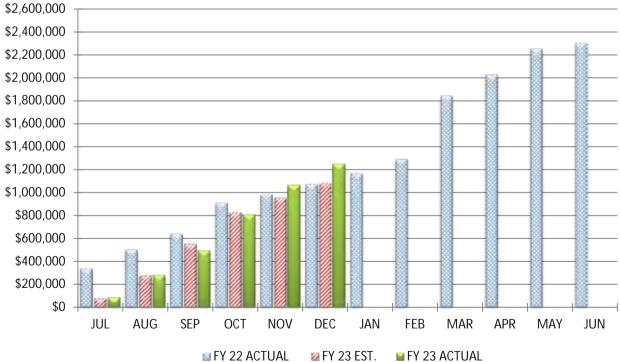
| - | MONTH | | YEAR-TO-DATE |
|------------------------------------|---------|--------|--------------|
| Actual Tax Allocation Receipts | \$0 | | \$1,580,802 |
| Estimated Tax Allocation Receipts | \$0 | | \$1,576,827 |
| | | | |
| Variance From Estimate | \$0 | OVER | \$3,976 |
| Variance From Estimate | 0.00% | OVER | 0.25% |
| Actual Prior Year | \$3,834 | | \$1,508,098 |
| Total 2022-2023 Estimate | | | \$3,185,099 |
| Percent Of Total Estimate Received | | | 49.63% |
| Percent Of Budget Year Completed | 6 | months | 50.00% |



COMPARISON OF TOTAL MONTHLY OTHER REVENUES & OTHER FINANCING SOURCES

📓 FY 22 ACTUAL 🛛 🖉 FY 23 EST. 🛛 📓 FY 23 ACTUAL

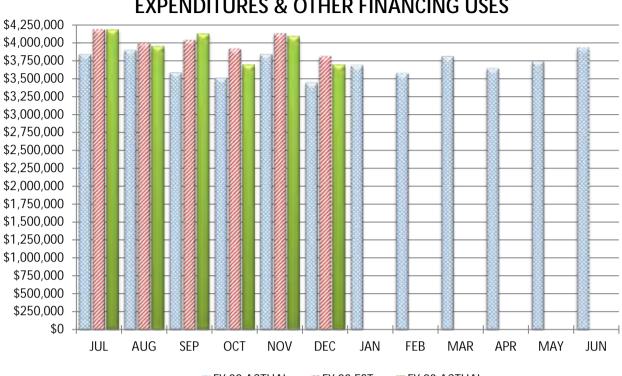
COMPARISON OF TOTAL YEAR-TO-DATE OTHER REVENUES & OTHER FINANCING SOURCES



COMPARISON OF OTHER REVENUES & OTHER FINANCING SOURCES

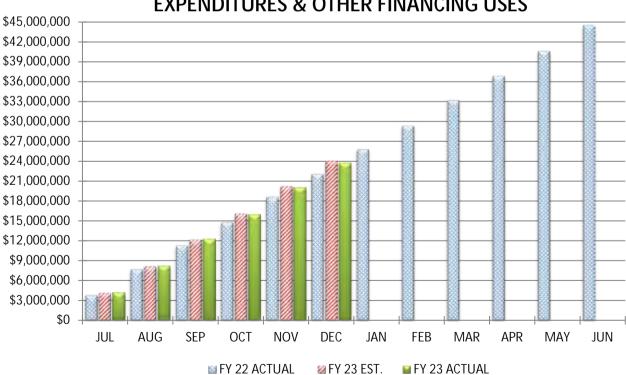
December 31, 2022

| | _ | MONTH | | YEAR-TO-DATE |
|--------------------------------|-------|-----------|--------|--------------|
| Actual Other Receipts | | \$185,475 | | \$1,249,493 |
| Estimated Other Receipts | | \$128,210 | | \$1,086,011 |
| | | | | |
| Variance From Estimate | OVER | \$57,265 | OVER | \$163,482 |
| Variance From Estimate | OVER | 44.67% | OVER | 15.05% |
| Actual Prior Year | | \$86,710 | | \$1,076,203 |
| Total 2022-2023 Estimate | | | | \$2,060,511 |
| Percent Of Total Estimate Reco | eived | | | 60.64% |
| Percent Of Budget Year Compl | eted | 6 r | nonths | 50.00% |



COMPARISON OF TOTAL MONTHLY EXPENDITURES & OTHER FINANCING USES

📓 FY 22 ACTUAL 🛛 🖉 FY 23 EST. 🛛 📓 FY 23 ACTUAL

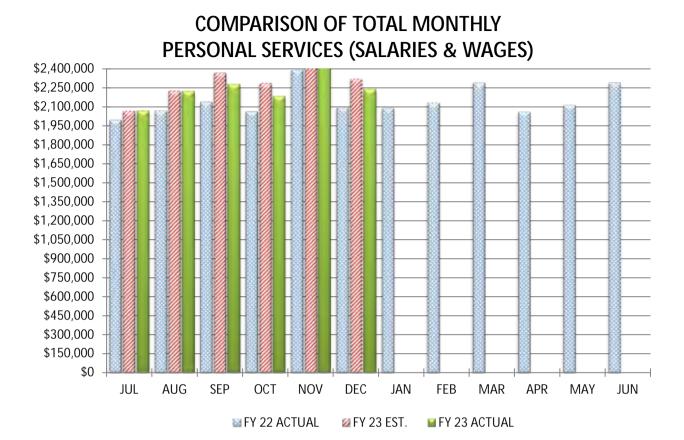


COMPARISON OF TOTAL YEAR-TO-DATE EXPENDITURES & OTHER FINANCING USES

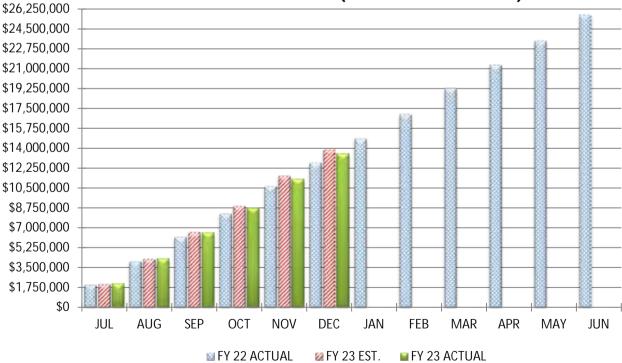
COMPARISON OF TOTAL EXPENDITURES & OTHER FINANCING USES

December 31, 2022

| | _ | MONTH | | YEAR-TO-DATE |
|-------------------------------|-------|-------------|--------|--------------|
| Actual Expenditures | | \$3,693,786 | | \$23,752,052 |
| Estimated Expenditures | | \$3,812,160 | | \$24,088,156 |
| | | | | |
| Variance From Estimate | UNDER | (\$118,374) | UNDER | (\$336,104) |
| Variance From Estimate | UNDER | -3.11% | UNDER | -1.40% |
| Actual Prior Year | | \$3,449,292 | | \$22,139,380 |
| Total 2022-2023 Estimate | | | | \$48,244,242 |
| Percent Of Total Estimate Spe | nt | | | 49.23% |
| Percent Of Budget Year Comp | leted | 6 | months | 50.00% |



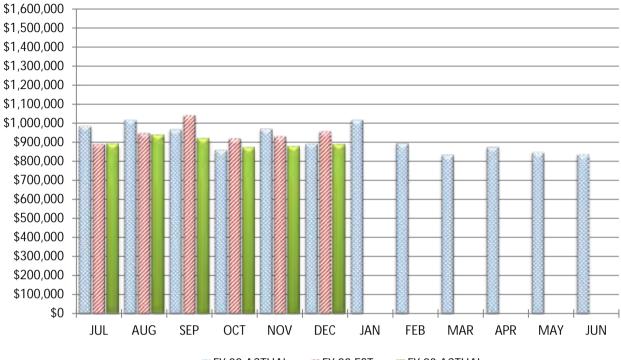
COMPARISON OF TOTAL YEAR-TO-DATE PERSONAL SERVICES (SALARIES & WAGES)



COMPARISON OF PERSONAL SERVICES (SALARIES & WAGES)

December 31, 2022

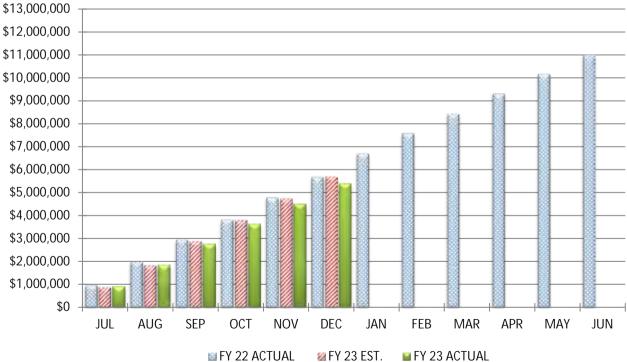
| | | MONTH | | YEAR-TO-DATE |
|-------------------------------|-------|-------------|--------|--------------|
| Actual Wage Expenditures | | \$2,238,412 | | \$13,529,206 |
| Estimated Wage Expenditures | 5 | \$2,321,770 | | \$13,908,970 |
| | | | | |
| Variance From Estimate | UNDER | (\$83,358) | UNDER | (\$379,764) |
| Variance From Estimate | UNDER | -3.59% | UNDER | -2.73% |
| Actual Prior Year | | \$2,098,740 | | \$12,773,813 |
| Total 2022-2023 Estimate | | | | \$28,297,774 |
| Percent Of Total Estimate Spe | nt | | | 47.81% |
| Percent Of Budget Year Comp | leted | 6 | months | 50.00% |



COMPARISON OF TOTAL MONTHLY EMPLOYEES' RETIREMENT/INSURANCE BENEFITS

№ FY 22 ACTUAL Ø FY 23 EST. ■ FY 23 ACTUAL

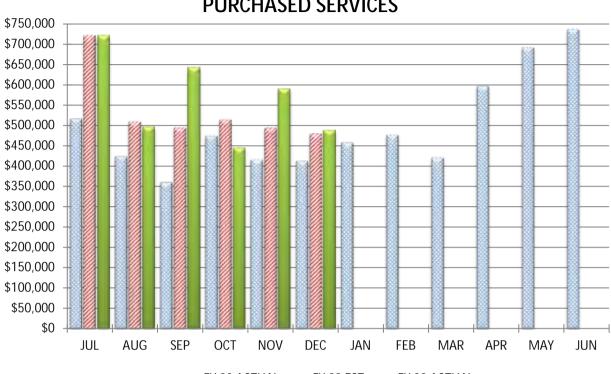
COMPARISON OF TOTAL YEAR-TO-DATE EMPLOYEES' RETIREMENT/INSURANCE BENEFITS



COMPARISON OF EMPLOYEES' RETIREMENT/INSURANCE BENEFITS

December 31, 2022

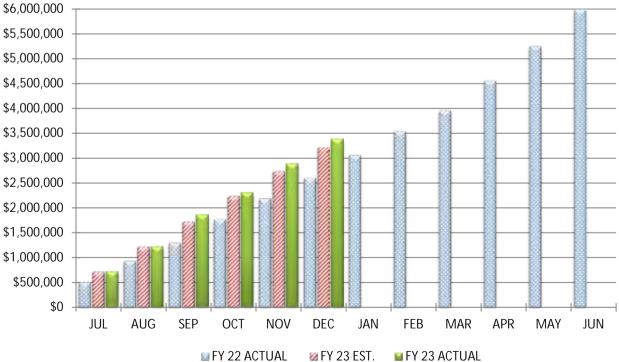
| | _ | MONTH | | YEAR-TO-DATE |
|---------------------------------------|-------|------------|--------|--------------|
| Actual Fringe Benefit Expenditures | | \$888,330 | | \$5,392,670 |
| Estimated Fringe Benefit Expenditures | | \$958,270 | | \$5,694,952 |
| | | | | |
| Variance From Estimate | UNDER | (\$69,940) | UNDER | (\$302,282) |
| Variance From Estimate | UNDER | -7.30% | UNDER | -5.31% |
| Actual Prior Year | | \$891,379 | | \$5,690,203 |
| Total 2022-2023 Estimate | | | | \$11,342,931 |
| Percent Of Total Estimate Spe | nt | | | 47.54% |
| Percent Of Budget Year Completed | | 6 | months | 50.00% |



COMPARISON OF TOTAL MONTHLY PURCHASED SERVICES

🔤 FY 22 ACTUAL 🛛 🖉 FY 23 EST. 🛛 📓 FY 23 ACTUAL

COMPARISON OF TOTAL YEAR-TO-DATE PURCHASED SERVICES



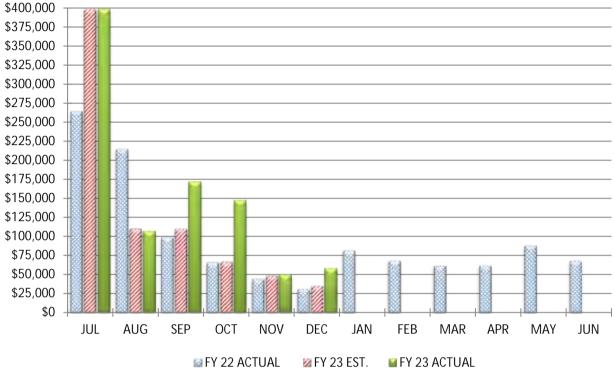
COMPARISON OF PURCHASED SERVICES

December 31, 2022

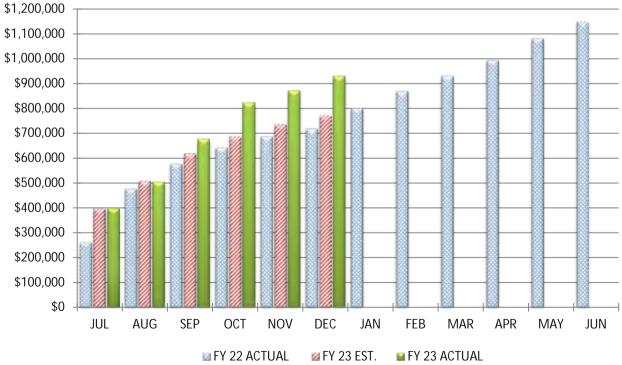
| | | MONTH | | YEAR-TO-DATE |
|------------------------------|--------|-----------|--------|--------------|
| Actual Service Expenditures | | \$488,622 | | \$3,387,225 |
| Estimated Service Expenditu | res | \$480,955 | | \$3,221,315 |
| | | | | |
| Variance From Estimate | OVER | \$7,667 | OVER | \$165,910 |
| Variance From Estimate | OVER | 1.59% | OVER | 5.15% |
| Actual Prior Year | | \$413,243 | | \$2,608,180 |
| Total 2022-2023 Estimate | | | | \$6,566,943 |
| Percent Of Total Estimate Sp | ent | | | 51.58% |
| Percent Of Budget Year Com | pleted | 6 1 | months | 50.00% |

COMMENTS: We are on target with our annual estimates. We are noting significant increases compared to last year in this line due to increases in utilities and insurance costs for our additional buildings on top of general inflationary increases from most service providers. We have planned for increases in these areas in our fiscal year 2023 budget, but we will have to watch this cost area throughout the year.

COMPARISON OF TOTAL MONTHLY SUPPLIES AND MATERIALS



COMPARISON OF TOTAL YEAR-TO-DATE SUPPLIES AND MATERIALS

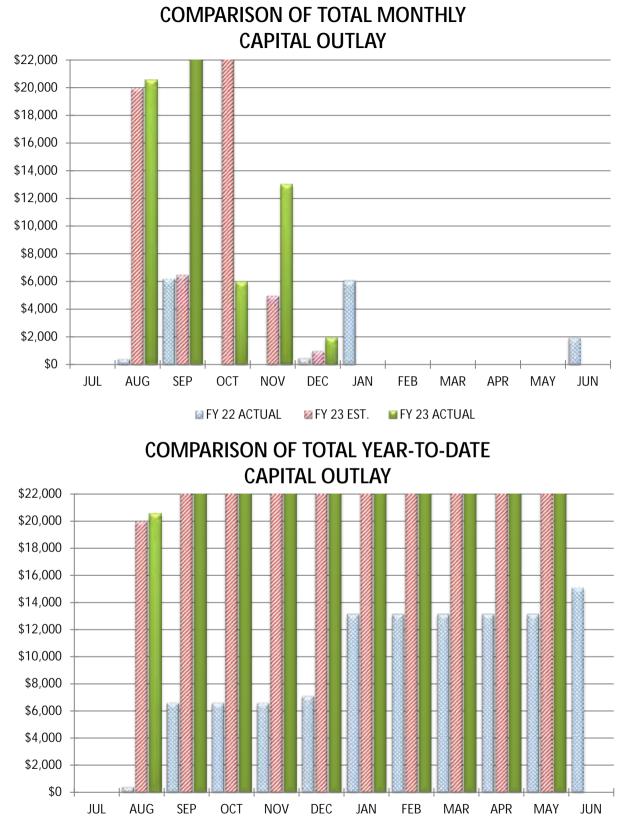


COMPARISON OF SUPPLIES AND MATERIALS

December 31, 2022

| | | MONTH | | YEAR-TO-DATE |
|---------------------------------|------|----------|--------|--------------|
| Actual Material Expenditures | | \$57,989 | | \$931,586 |
| Estimated Material Expenditures | | \$35,725 | | \$771,298 |
| | | | | |
| Variance From Estimate | OVER | \$22,264 | OVER | \$160,288 |
| Variance From Estimate | OVER | 62.32% | OVER | 20.78% |
| Actual Prior Year | | \$31,548 | | \$720,082 |
| Total 2022-2023 Estimate | | | | \$1,211,985 |
| Percent Of Total Estimate Sper | nt | | | 76.86% |
| Percent Of Budget Year Comple | eted | 6 | months | 50.00% |

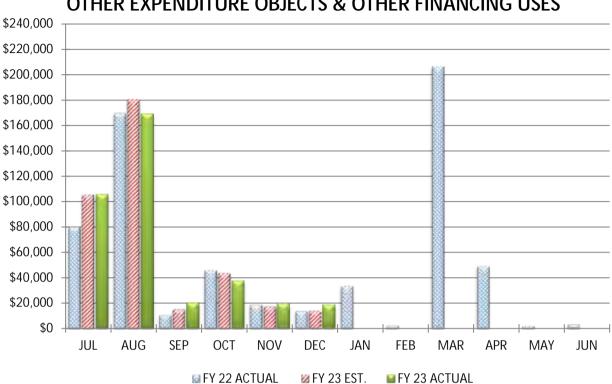
COMMENTS: We are on target with our annual estimates. We are noting significant increases compared to last year in this line specifically due to bus fuel and our software subscriptions on top of general inflationary increases for many supply and material items. We have planned for increases in these areas in our fiscal year 2023 budget, but we will have to watch this cost area throughout the year.



COMPARISON OF CAPITAL OUTLAY

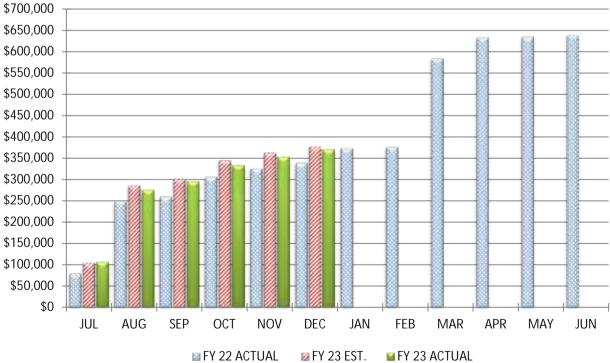
December 31, 2022

| | | MONTH | | YEAR-TO-DATE |
|----------------------------------|------|---------|--------|--------------|
| Actual Equipment Expenditure | S | \$1,937 | | \$140,555 |
| Estimated Equipment Expenditures | | \$1,000 | | \$113,500 |
| | | | | |
| Variance From Estimate | OVER | \$937 | OVER | \$27,055 |
| Variance From Estimate | OVER | 93.71% | OVER | 23.84% |
| Actual Prior Year | | \$493 | | \$7,092 |
| Total 2022-2023 Estimate | | | | \$135,090 |
| Percent Of Total Estimate Sper | nt | | | 104.05% |
| Percent Of Budget Year Compl | eted | 6 | months | 50.00% |



COMPARISON OF TOTAL MONTHLY OTHER EXPENDITURE OBJECTS & OTHER FINANCING USES

COMPARISON OF TOTAL YEAR-TO-DATE OTHER EXPENDITURE OBJECTS & OTHER FINANCING USES



COMPARISON OF OTHER EXPENDITURE OBJECTS & OTHER FINANCING USES

December 31, 2022

| | _ | MONTH | | YEAR-TO-DATE |
|--------------------------------|------|----------|--------|--------------|
| Actual Other Expenditures | | \$18,496 | | \$370,811 |
| Estimated Other Expenditures | | \$14,440 | | \$378,122 |
| | | | | |
| Variance From Estimate | OVER | \$4,056 | UNDER | (\$7,310) |
| Variance From Estimate | OVER | 28.09% | UNDER | -1.93% |
| Actual Prior Year | | \$13,888 | | \$340,010 |
| Total 2022-2023 Estimate | | | | \$689,519 |
| Percent Of Total Estimate Sper | nt | | | 53.78% |
| Percent Of Budget Year Comple | eted | 6 | months | 50.00% |

COMMENTS: We are on target with our annual estimates.



RECEIPTS, EXPENDITURES, AND FUND BALANCES REPORT

AND

MONTHLY SUMMARY CHECK REGISTER

Big Walnut Local Schools Fund Report - December 31, 2022

| Code | Fund Description | FY Beginning Balance | MTD Actual Receipts | FYTD Actual Receipts | MTD Expended | FYTD Expended | Current Balance | FY Encumbrances | FYTD Unencumbered |
|----------------|--|-------------------------|------------------------|-------------------------|-----------------|------------------|------------------|-----------------|----------------------|
| 001 | GENERAL | \$ 18,858,472.45 | \$ 785,197.24 | \$ 27,089,349.72 | \$ 3,693,786.33 | \$ 23,752,052.12 | \$ 22,195,770.05 | \$ 2,701,553.11 | \$ 19,494,216.94 |
| 002 | BOND RETIREMENT | 5,528,250.23 | 0.00 | 4,509,469.75 | 0.00 | 6,387,296.25 | 3,650,423.73 | 2,471,020.13 | 1,179,403.60 |
| 003 | PERMANENT IMPROVEMENT | 1,464,281.22 | 0.00 | 837,859.21 | 3,500.00 | 1,337,453.16 | 964,687.27 | 305,002.14 | 659,685.13 |
| 004 | BUILDING | 6,006,997.01 | 5,679.94 | 38,520.03 | 1,705.00 | 2,472,480.39 | 3,573,036.65 | 3,006,531.19 | 566,505.46 |
| 006 | FOOD SERVICE | 823,548.76 | 248,946.89 | 744,189.71 | 131,634.74 | 881,920.96 | 685,817.51 | 362,318.97 | 323,498.54 |
| 012 | ADULT EDUCATION | 4,019.80 | 0.00 | 0.00 | 0.00 | 0.00 | 4,019.80 | 0.00 | 4,019.80 |
| 014 | ROTARY-INTERNAL SERVICES | 10,960.92 | 2,505.87 | 13,935.85 | 0.00 | 914.55 | 23,982.22 | 20,413.85 | 3,568.37 |
| 018 | PUBLIC SCHOOL SUPPORT | 125,267.22 | 4,253.19 | 31,100.09 | 6,721.33 | 35,729.78 | 120,637.53 | 16,844.67 | 103,792.86 |
| 019 | OTHER GRANT | 6,921.44 | 3,000.00 | 6,800.00 | 42.16 | 856.10 | 12,865.34 | 8,170.99 | 4,694.35 |
| 022 | DISTRICT CUSTODIAL | 75,922.54 | 74.64 | 124,144.81 | 1,830.00 | 149,178.94 | 50,888.41 | 17,688.92 | 33,199.49 |
| 028 | SPECIAL EDUCATION FUND | 892.58 | 0.00 | 0.00 | 0.00 | 0.00 | 892.58 | 0.00 | 892.58 |
| 070 | CAPITAL PROJECTS | 103,922.70 | 0.00 | 0.00 | 0.00 | 32,907.52 | 71,015.18 | 18,698.84 | 52,316.34 |
| 200 | STUDENT MANAGED ACTIVITY | 161,859.57 | 10,479.65 | 53,596.76 | 13,513.68 | 53,312.74 | 162,143.59 | 76,736.03 | 85,407.56 |
| 300 | DISTRICT MANAGED ACTIVITY | 149,841.68 | 37,023.88 | 303,963.36 | 23,140.59 | 249,289.97 | 204,515.07 | 99,177.06 | 105,338.01 |
| 401 | AUXILIARY SERVICES | 138,656.54 | 430.47 | 209,366.34 | 21,467.65 | 202,600.58 | 145,422.30 | 55,313.17 | 90,109.13 |
| 451 | DATA COMMUNICATION FUND | 0.00 | 0.00 | 6,300.00 | 0.00 | 0.00 | 6,300.00 | 0.00 | 6,300.00 |
| 467 | Student Wellness and Success Fund | 3,025.05 | 0.00 | 0.00 | 98.50 | 823.50 | 2,201.55 | 2,201.55 | 0.00 |
| 499 | MISCELLANEOUS STATE GRANT FUND | 39,285.16 | 0.00 | 119,570.00 | 10,000.00 | 14,144.27 | 144,710.89 | 38,717.84 | 105,993.05 |
| 507 | ELEMENTARY AND SECONDARY SCHOOL EMERGENCY RELIEF FUND | (70,303.41) | 58,767.80 | 346,080.63 | 96,160.73 | 705,910.12 | (430,132.90) | 114,631.26 | (544,764.16) |
| 516 | IDEA PART B GRANTS | (28,625.76) | 146,842.34 | 379,829.92 | 64,851.97 | 405,069.96 | (53,865.80) | 91,808.16 | (145,673.96) |
| 572 | TITLE I DISADVANTAGED CHILDREN | (11,132.19) | 22,064.85 | 97,524.84 | 16,081.95 | 102,474.60 | (16,081.95) | 0.00 | (16,081.95) |
| 584 | DRUG FREE SCHOOL GRANT FUND | (1,548.54) | 9,626.16 | 11,651.11 | 607.47 | 10,406.30 | (303.73) | 0.00 | (303.73) |
| 587 | IDEA PRESCHOOL- HANDICAPPED | (14,387.31) | 7,386.80 | 24,728.83 | 2,954.72 | 11,818.88 | (1,477.36) | 0.00 | (1,477.36) |
| 590 | IMPROVING TEACHER QUALITY | (16,035.28) | 31,577.59 | 59,340.52 | 26,806.44 | 43,305.24 | 0.00 | 24,761.90 | (24,761.90) |
| Grand Total | | \$ 33,360,092.38 | \$ 1,373,857.31 | \$ 35,007,321.48 | \$ 4,114,903.26 | \$ 36,849,945.93 | \$ 31,517,467.93 | \$ 9,431,589.78 | \$ 22,085,878.15 |

| Check # Check Type | Vendor # Primary Name | Date | Amount | Reconcile Date Status | Void Date Type |
|--------------------|--|------------|------------------|-----------------------|----------------------|
| 0 Electronic | | 12/15/2022 | \$ 1,184,525.16 | OUTSTANDING | PAYROLL |
| 0 Electronic | | 12/19/2022 | 32,283.33 | OUTSTANDING | ACCOUNTS_PAYA BLE |
| 0 Electronic | 910000 STATE TEACHERS | 12/19/2022 | 125,565.10 | OUTSTANDING | ACCOUNTS_PAYA BLE |
| 0 Electronic | | 12/19/2022 | 40,736.99 | OUTSTANDING | ACCOUNTS_PAYA BLE |
| 0 Electronic | | 12/19/2022 | 1,621.71 | OUTSTANDING | ACCOUNTS_PAYA BLE |
| 0 Electronic | 900001 PNC Bank - Visa | 12/19/2022 | 26,566.33 | OUTSTANDING | ACCOUNTS_PAYA BLE |
| 0 Electronic | | 12/29/2022 | 1,211,649.43 | OUTSTANDING | PAYROLL |
| 0 Electronic | 910000 STATE TEACHERS | 12/30/2022 | 128,496.90 | OUTSTANDING | ACCOUNTS_PAYA BLE |
| 0 Electronic | 900800 Delta Dental Plan of Ohio, Inc | 12/30/2022 | 11,801.65 | OUTSTANDING | ACCOUNTS_PAYA BLE |
| 0 Electronic | 920000 SCHOOL EMPLOYEES | 12/30/2022 | 53,355.01 | OUTSTANDING | ACCOUNTS_PAYA BLE |
| 0 Electronic | 991739 Anthem Blue Cross Blue Sheild | 12/30/2022 | 509,649.63 | OUTSTANDING | ACCOUNTS_PAYA BLE |
| 0 Electronic | 900500 Payroll Account | 12/30/2022 | 32,734.58 | OUTSTANDING | ACCOUNTS_PAYA BLE |
| 128595 Check | 1036 PERRY ProTECH, Inc. | 12/9/2022 | 86.28 | OUTSTANDING | ACCOUNTS_PAYA BLE |
| 128596 Check | 1115 Del-Co Water Co. | 12/9/2022 | 3,149.68 | OUTSTANDING | ACCOUNTS_PAYA BLE |
| 128597 Check | 1122 MT Business Technologies Inc | 12/9/2022 | 277.16 | OUTSTANDING | ACCOUNTS_PAYA BLE |
| 128598 Check | 2502 VILLAGE OF SUNBURY | 12/9/2022 | 10,439.48 | OUTSTANDING | ACCOUNTS_PAYA BLE |
| 128599 Check | 2503 Columbia Gas Of Ohio | 12/9/2022 | 7,149.91 | OUTSTANDING | ACCOUNTS_PAYA BLE |
| 128600 Check | 2504 American Electric | 12/9/2022 | 3,519.63 | OUTSTANDING | ACCOUNTS_PAYA BLE |
| 128601 Check | 3058 Stanton's Sheet Music, Inc. | 12/9/2022 | 40.44 | OUTSTANDING | ACCOUNTS_PAYA BLE |
| 128602 Check | 3064 Ward's Science | 12/9/2022 | 27.75 | OUTSTANDING | ACCOUNTS_PAYA BLE |
| 128603 Check | 3075 Curriculum Associates LLC | 12/9/2022 | 2,835.00 | OUTSTANDING | ACCOUNTS_PAYA BLE |
| 128604 Check | 3137 Tristar Transportation Co | 12/9/2022 | 7,795.49 | OUTSTANDING | ACCOUNTS_PAYA BLE |
| 128605 Check | 3303 DRAMATIC PUBLISHING CO | 12/9/2022 | 110.00 | OUTSTANDING | ACCOUNTS_PAYA BLE |
| 128606 Check | | 12/9/2022 | 361.04 | OUTSTANDING | ACCOUNTS_PAYA BLE |
| 128607 Check | 5503 BASA | 12/9/2022 | 209.00 | OUTSTANDING | ACCOUNTS_PAYA BLE |
| 128608 Check | 5522 OSBA | 12/9/2022 | Page 36 1,600.00 | OUTSTANDING | ACCOUNTS_PAYA BLE |

| Check # Check Type | Vendor # Primary Name | Date | Amount | Reconcile Date Status | Void Date Ty | уре |
|--------------------|--|-----------|----------------|-----------------------|---------------|----------|
| 128609 Check | 5534 META - Marion Office | 12/9/2022 | \$ 7,739.55 | OUTSTANDING | ACCOUN BLE | ITS_PAYA |
| 128610 Check | 5565 OASSA | 12/9/2022 | 3,270.00 | OUTSTANDING | | NTS_PAYA |
| 128611 Check | 5830 Lakeshore Learning Materials | 12/9/2022 | 319.86 | OUTSTANDING | | NTS_PAYA |
| 128612 Check | 6471 Cardinal Bus Sales & | 12/9/2022 | 142.81 | OUTSTANDING | ACCOUN BLE | ITS_PAYA |
| 128613 Check | 7483 Croton Craft LLC | 12/9/2022 | 3,047.10 | OUTSTANDING | | NTS_PAYA |
| 128614 Check | 7852 Really Good Stuff, LLC | 12/9/2022 | 457.56 | OUTSTANDING | | ITS_PAYA |
| 128615 Check | 70262 CDW LLC | 12/9/2022 | 2,776.00 | OUTSTANDING | | ITS_PAYA |
| 128616 Check | 70413 West Music | 12/9/2022 | 323.82 | OUTSTANDING | | ITS_PAYA |
| 128617 Check | 70820 Columbus Square Bowling Palace | 12/9/2022 | 3,780.00 | OUTSTANDING | | NTS_PAYA |
| 128618 Check | 711113 Read, Amy | 12/9/2022 | 46.12 | OUTSTANDING | | ITS_PAYA |
| 128619 Check | 725155 School Pride Ltd. | 12/9/2022 | 4,050.00 | OUTSTANDING | | ITS_PAYA |
| 128620 Check | 725642 HEINEMANN PUBLISHING | 12/9/2022 | 346.50 | OUTSTANDING | | NTS_PAYA |
| 128621 Check | | 12/9/2022 | 1,487.50 | OUTSTANDING | | NTS_PAYA |
| 128622 Check | 789693 Shelton, Brian | 12/9/2022 | 391.80 | OUTSTANDING | | NTS_PAYA |
| 128623 Check | 790734 Easton Telecom Services, LLC | 12/9/2022 | 1,552.16 | VOID | | NTS_PAYA |
| 128624 Check | 790888 Matt Ryan Mobile DJ | 12/9/2022 | 395.00 | OUTSTANDING | | NTS_PAYA |
| 128625 Check | ÷ | 12/9/2022 | 11,887.50 | OUTSTANDING | | NTS_PAYA |
| 128626 Check | 791495 Professional Speech Services | 12/9/2022 | 47,990.25 | OUTSTANDING | | NTS_PAYA |
| 128627 Check | - | 12/9/2022 | 51.56 | OUTSTANDING | | NTS_PAYA |
| 128628 Check | 792462 Roan, Jamie | 12/9/2022 | 104.00 | OUTSTANDING | | NTS_PAYA |
| 128629 Check | 792556 Consolidated Electric Coop Inc | 12/9/2022 | 61,047.00 | OUTSTANDING | | NTS_PAYA |
| 128630 Check | | 12/9/2022 | 2,197.00 | OUTSTANDING | | NTS_PAYA |
| 128631 Check | | 12/9/2022 | 56.31 | OUTSTANDING | | NTS_PAYA |
| 128632 Check | 793435 Houghton Mifflin Harcourt | 12/9/2022 | 1,541.58 | OUTSTANDING | | ITS_PAYA |
| 128633 Check | | 12/9/2022 | Page 37 403.93 | OUTSTANDING | | NTS_PAYA |

| Check # Check Type | Vendor # Primary Name | Date | Amount | Reconcile Date Status | Void Date Type |
|--------------------|---|-----------|-------------------|-----------------------|-----------------------------|
| | | | | | BLE |
| 128634 Check | 793891 Granville Exempted Village | 12/9/2022 | \$ 280.00 | OUTSTANDING | ACCOUNTS_PAYA BLE |
| 128635 Check | 793894 United Dairy, Inc. | 12/9/2022 | 187.68 | OUTSTANDING | ACCOUNTS_PAYA BLE |
| 128636 Check | 794321 New Albany Middle School | 12/9/2022 | 300.00 | OUTSTANDING | ACCOUNTS_PAYA BLE |
| 128637 Check | | 12/9/2022 | 200.00 | OUTSTANDING | ACCOUNTS_PAYA BLE |
| 128638 Check | | 12/9/2022 | 3,250.00 | OUTSTANDING | ACCOUNTS_PAYA BLE |
| 128639 Check | | 12/9/2022 | 3,969.00 | OUTSTANDING | ACCOUNTS_PAYA BLE |
| 128640 Check | | 12/9/2022 | 92.00 | OUTSTANDING | ACCOUNTS_PAYA BLE |
| 128641 Check | 794780 Nationwide Children's Hospital | 12/9/2022 | 387.00 | OUTSTANDING | ACCOUNTS_PAYA BLE |
| 128642 Check | | 12/9/2022 | 24,197.46 | OUTSTANDING | ACCOUNTS_PAYA BLE |
| 128643 Check | 794868 Palmer, Steven | 12/9/2022 | 116.20 | OUTSTANDING | ACCOUNTS_PAYA BLE |
| 128644 Check | 795180 Greater Miami Valley Wrestling | 12/9/2022 | 450.00 | OUTSTANDING | ACCOUNTS_PAYA BLE |
| 128645 Check | 5 6 | 12/9/2022 | 247.00 | OUTSTANDING | ACCOUNTS_PAYA BLE |
| 128646 Check | 795298 Big Walnut Apparel | 12/9/2022 | 1,002.10 | OUTSTANDING | ACCOUNTS_PAYA BLE |
| 128647 Check | 795339 Whiteside, Justin | 12/9/2022 | 228.00 | OUTSTANDING | ACCOUNTS_PAYA BLE |
| 128648 Check | 795345 Access 2 Interpreters, LLC | 12/9/2022 | 142.38 | OUTSTANDING | ACCOUNTS_PAYA BLE |
| 128649 Check | 795548 Reach Educational Services | 12/9/2022 | 29,204.10 | OUTSTANDING | ACCOUNTS_PAYA BLE |
| 128650 Check | | 12/9/2022 | 661.05 | OUTSTANDING | ACCOUNTS_PAYA BLE |
| 128651 Check | | 12/9/2022 | 39.95 | OUTSTANDING | ACCOUNTS_PAYA BLE |
| 128652 Check | 795667 Flourish Integrated | 12/9/2022 | 360.00 | OUTSTANDING | ACCOUNTS_PAYA BLE |
| 128653 Check | Therapy, LLC 795734 Lozano, Judah | 12/9/2022 | 700.00 | OUTSTANDING | ACCOUNTS_PAYA BLE |
| 128654 Check | 991547 The K Company, Inc. | 12/9/2022 | 1,580.01 | OUTSTANDING | ACCOUNTS_PAYA BLE |
| 128655 Check | | 12/9/2022 | 5,559.00 | OUTSTANDING | ACCOUNTS_PAYA BLE |
| 128656 Check | | 12/9/2022 | 309.85 Page 38 | OUTSTANDING | BLE ACCOUNTS_PAYA BLE |

| Check # Check Type | Vendor # Primary Name | Date | Amount Reconc | ile Date Status | Void Date | Туре |
|--------------------|---|------------|---------------|-----------------|------------|----------------------|
| 128657 Check | 991856 Maxim Healthcare Staffing Services Inc. | 12/9/2022 | \$ 848.40 | OUTSTANDING | | ACCOUNTS_PAYA BLE |
| 128658 Check | 991859 Dalchem Corp | 12/9/2022 | 1,224.00 | OUTSTANDING | | ACCOUNTS_PAYA BLE |
| 128659 Check | 991868 Baker, Julie | 12/9/2022 | 13.12 | OUTSTANDING | | ACCOUNTS_PAYA BLE |
| 128660 Check | 991871 Flahive, Kindra Marie | 12/9/2022 | 26.87 | OUTSTANDING | | ACCOUNTS_PAYA BLE |
| 128661 Check | 991872 Williams, Anthony B. DBA: Michaels Angels Transportation Services, LLC | 12/9/2022 | 3,600.00 | VOID | 12/21/2022 | ACCOUNTS_PAYA BLE |
| 128662 Check | 991874 Manning, Megan Renee | 12/9/2022 | 662.62 | OUTSTANDING | | ACCOUNTS_PAYA BLE |
| 128663 Check | 991878 Byahatti, Brittanie | 12/9/2022 | 130.11 | OUTSTANDING | | ACCOUNTS_PAYA BLE |
| 128664 Check | 991903 Mandayappuram, Shabna | 12/9/2022 | 680.00 | OUTSTANDING | | ACCOUNTS_PAYA BLE |
| 128665 Check | 991913 Laux, Anna | 12/9/2022 | 179.26 | OUTSTANDING | | ACCOUNTS_PAYA BLE |
| 128666 Check | 991921 Horton, Christyne | 12/9/2022 | 497.97 | OUTSTANDING | | ACCOUNTS_PAYA BLE |
| 128667 Check | 991930 ACESDiving, LLC | 12/9/2022 | 120.00 | OUTSTANDING | | ACCOUNTS_PAYA BLE |
| 128668 Check | 565 STOOKSBURY, ANGIE | 12/15/2022 | 650.00 | OUTSTANDING | | ACCOUNTS_PAYA BLE |
| 128669 Check | 1046 KE-WA-PA SALES & SERVICE | 12/15/2022 | 193.83 | OUTSTANDING | | ACCOUNTS_PAYA BLE |
| 128670 Check | 1064 Multi Ventures Limited | 12/15/2022 | 26,179.00 | OUTSTANDING | | ACCOUNTS_PAYA BLE |
| 128671 Check | 2038 Gordon Food Service | 12/15/2022 | 25,997.61 | OUTSTANDING | | ACCOUNTS_PAYA BLE |
| 128672 Check | 3036 NASCO | 12/15/2022 | 3,853.84 | OUTSTANDING | | ACCOUNTS_PAYA BLE |
| 128673 Check | 3102 CAROLINA BIOLOGICAL SUPPLY | 12/15/2022 | 38.61 | OUTSTANDING | | ACCOUNTS_PAYA BLE |
| 128674 Check | | 12/15/2022 | 763.30 | OUTSTANDING | | ACCOUNTS_PAYA BLE |
| 128675 Check | 5237 ESC of Central Ohio | 12/15/2022 | 901.26 | OUTSTANDING | | ACCOUNTS_PAYA BLE |
| 128676 Check | 6335 Verizon Wireless | 12/15/2022 | 349.65 | OUTSTANDING | | ACCOUNTS_PAYA BLE |
| 128677 Check | 6372 Cintas Corp. Location #003 | 12/15/2022 | 212.88 | OUTSTANDING | | ACCOUNTS_PAYA BLE |
| 128678 Check | 7012 OCC Academic League | 12/15/2022 | 300.00 | OUTSTANDING | | ACCOUNTS_PAYA BLE |
| 128679 Check | 7399 Burchett, Carol | 12/15/2022 | Page 39 96.93 | OUTSTANDING | | ACCOUNTS_PAYA |

| Check # Check Type | Vendor # Primary Name | Date | Amount | Reconcile Date Status | Void Date Type |
|--------------------|---|------------|-------------------|-----------------------|----------------------|
| | | | | | BLE |
| 128680 Check | 7852 Really Good Stuff, LLC | 12/15/2022 | \$ 189.38 | OUTSTANDING | ACCOUNTS_PAYA BLE |
| 128681 Check | 70262 CDW LLC | 12/15/2022 | 3,884.53 | OUTSTANDING | ACCOUNTS_PAYA BLE |
| 128682 Check | 711030 OACAC - Memberships | 12/15/2022 | 25.00 | OUTSTANDING | ACCOUNTS_PAYA BLE |
| 128683 Check | | 12/15/2022 | 25.00 | OUTSTANDING | ACCOUNTS_PAYA BLE |
| 128684 Check | 790326 Friends Office | 12/15/2022 | 346.90 | OUTSTANDING | ACCOUNTS_PAYA BLE |
| 128685 Check | 790360 Kuhn, Charlene | 12/15/2022 | 30.24 | OUTSTANDING | ACCOUNTS_PAYA BLE |
| 128686 Check | 790857 WorkHealth | 12/15/2022 | 287.00 | OUTSTANDING | ACCOUNTS_PAYA BLE |
| 128687 Check | 790883 Pearson Assessment | 12/15/2022 | 3,000.00 | OUTSTANDING | ACCOUNTS_PAYA BLE |
| 128688 Check | 791110 Rose Pest Solutions | 12/15/2022 | 7,145.00 | OUTSTANDING | ACCOUNTS_PAYA BLE |
| 128689 Check | 791604 Collett, Jeanne | 12/15/2022 | 33.75 | OUTSTANDING | ACCOUNTS_PAYA BLE |
| 128690 Check | 792275 FRANK, ALAN | 12/15/2022 | 34.06 | OUTSTANDING | ACCOUNTS_PAYA BLE |
| 128691 Check | 792443 Batteries Plus | 12/15/2022 | 2,867.99 | OUTSTANDING | ACCOUNTS_PAYA BLE |
| 128692 Check | 792462 Roan, Jamie | 12/15/2022 | 33.12 | OUTSTANDING | ACCOUNTS_PAYA BLE |
| 128693 Check | 792938 Voss Bros. Sales & Rental | 12/15/2022 | 1,104.00 | OUTSTANDING | ACCOUNTS_PAYA BLE |
| 128694 Check | 793002 Ace Hardware | 12/15/2022 | 25.12 | OUTSTANDING | ACCOUNTS_PAYA BLE |
| 128695 Check | 793193 City Electric Supply Company | 12/15/2022 | 520.75 | OUTSTANDING | ACCOUNTS_PAYA BLE |
| 128696 Check | 793649 Franklin Computer Srvs Group | 12/15/2022 | 4,443.75 | OUTSTANDING | ACCOUNTS_PAYA BLE |
| 128697 Check | 793894 United Dairy, Inc. | 12/15/2022 | 77.76 | OUTSTANDING | ACCOUNTS_PAYA BLE |
| 128698 Check | 793906 Valley Tire Company | 12/15/2022 | 4,647.20 | OUTSTANDING | ACCOUNTS_PAYA BLE |
| 128699 Check | 794209 Highland Local School District | 12/15/2022 | 225.00 | OUTSTANDING | ACCOUNTS_PAYA BLE |
| 128700 Check | | 12/15/2022 | 73.00 | OUTSTANDING | ACCOUNTS_PAYA BLE |
| 128701 Check | 794457 Collins, Kristina | 12/15/2022 | 133.17 | OUTSTANDING | ACCOUNTS_PAYA BLE |
| 128702 Check | 794528 Smith, Charlie | 12/15/2022 | 173.68 | OUTSTANDING | ACCOUNTS_PAYA BLE |
| 128703 Check | 794630 Hall, James | 12/15/2022 | 290.00 Page 40 | OUTSTANDING | ACCOUNTS_PAYA BLE |

| | | | ·• | · · · · · · · · · · · · · · · · · · · | |
|--------------------|--|------------|------------------|---------------------------------------|----------------------|
| Check # Check Type | Vendor # Primary Name | Date | Amount | Reconcile Date Status | Void Date Type |
| 128704 Check | 794698 The Bowling Club at Ohio State | 12/15/2022 | \$ 240.00 | OUTSTANDING | ACCOUNTS_PAYA BLE |
| 128705 Check | 794792 Game One | 12/15/2022 | 110.00 | OUTSTANDING | ACCOUNTS_PAYA BLE |
| 128706 Check | 795088 Gibson, Megan | 12/15/2022 | 12.58 | OUTSTANDING | ACCOUNTS_PAYA BLE |
| 128707 Check | 795181 Time Warner/Spectrum Enterpris | 12/15/2022 | 567.38 | OUTSTANDING | ACCOUNTS_PAYA BLE |
| 128708 Check | | 12/15/2022 | 285.00 | OUTSTANDING | ACCOUNTS_PAYA BLE |
| 128709 Check | 795393 Reida, Teresa | 12/15/2022 | 30.24 | OUTSTANDING | ACCOUNTS_PAYA BLE |
| 128710 Check | 795545 Buckeye Paving Company | 12/15/2022 | 2,450.00 | OUTSTANDING | ACCOUNTS_PAYA BLE |
| 128711 Check | 795857 Plummer, Justin A | 12/15/2022 | 63.37 | OUTSTANDING | ACCOUNTS_PAYA BLE |
| 128712 Check | 795905 CRH OHIO LTD | 12/15/2022 | 16.98 | OUTSTANDING | ACCOUNTS_PAYA BLE |
| 128713 Check | 991312 Kelly, Nicole | 12/15/2022 | 19.50 | OUTSTANDING | ACCOUNTS_PAYA BLE |
| 128714 Check | 991538 TP Mechanical Contractors, Inc. | 12/15/2022 | 5,980.00 | OUTSTANDING | ACCOUNTS_PAYA BLE |
| 128715 Check | 991658 Chardon Laboratories, Inc. | 12/15/2022 | 665.00 | OUTSTANDING | ACCOUNTS_PAYA BLE |
| 128716 Check | 991681 Mason, Caylib | 12/15/2022 | 56.37 | OUTSTANDING | ACCOUNTS_PAYA BLE |
| 128717 Check | 991690 Clark, Alyssa | 12/15/2022 | 98.50 | OUTSTANDING | ACCOUNTS_PAYA BLE |
| 128718 Check | 991725 Right Way Food Service | 12/15/2022 | 394.55 | OUTSTANDING | ACCOUNTS_PAYA BLE |
| 128719 Check | 991752 Lancaster Ewing Middle School | 12/15/2022 | 175.00 | OUTSTANDING | ACCOUNTS_PAYA BLE |
| 128720 Check | 991768 AGParts Worldwide, Inc | 12/15/2022 | 808.25 | OUTSTANDING | ACCOUNTS_PAYA BLE |
| 128721 Check | 991812 McDonald, Judith A | 12/15/2022 | 1,260.00 | OUTSTANDING | ACCOUNTS_PAYA BLE |
| 128722 Check | 991856 Maxim Healthcare Staffing Services Inc. | 12/15/2022 | 2,206.80 | OUTSTANDING | ACCOUNTS_PAYA BLE |
| 128723 Check | | 12/15/2022 | 65.62 | OUTSTANDING | ACCOUNTS_PAYA BLE |
| 128724 Check | 991901 Westervelt, Brady | 12/15/2022 | 7.07 | OUTSTANDING | ACCOUNTS_PAYA BLE |
| 128725 Check | 991906 Hartsook Concrete & Excavating LLC | 12/15/2022 | 3,500.00 | OUTSTANDING | ACCOUNTS_PAYA BLE |
| 128726 Check | | 12/15/2022 | 236.00 | OUTSTANDING | ACCOUNTS_PAYA BLE |
| 128727 Check | 991938 Myracle, Ryan | 12/15/2022 | 57.12 Page 41 | OUTSTANDING | ACCOUNTS_PAYA BLE |

| Check # Check Type | Vendor # Primary Name | Date | Amount | Reconcile Date Status | Void Date Type |
|--------------------|---------------------------------------|------------|------------------|-----------------------|---------------------------------|
| 128728 Check | 991939 Dubose, Jennifer | 12/15/2022 | \$ 58.50 | VOID | 12/20/2022 ACCOUNTS_PAYA BLE |
| 128729 Check | 991942 Koch, Rob | 12/21/2022 | 175.00 | OUTSTANDING | REFUND |
| 128730 Check | 313 Loeb Electric - Columbus | 12/21/2022 | 413.49 | OUTSTANDING | ACCOUNTS_PAYA BLE |
| 128731 Check | 822 Watkins Memorial High School | 12/21/2022 | 180.00 | OUTSTANDING | ACCOUNTS_PAYA BLE |
| 128732 Check | 1046 KE-WA-PA SALES & SERVICE | 12/21/2022 | 8,021.10 | OUTSTANDING | ACCOUNTS_PAYA BLE |
| 128733 Check | 1064 Multi Ventures Limited | 12/21/2022 | 26,179.00 | OUTSTANDING | ACCOUNTS_PAYA BLE |
| 128734 Check | 1536 Transportation Accessories Co | 12/21/2022 | 1,338.65 | OUTSTANDING | ACCOUNTS_PAYA BLE |
| 128735 Check | 1557 TruckPro, LLC | 12/21/2022 | 1,265.04 | OUTSTANDING | ACCOUNTS_PAYA BLE |
| 128736 Check | 2038 Gordon Food Service | 12/21/2022 | 8,906.34 | OUTSTANDING | ACCOUNTS_PAYA BLE |
| 128737 Check | 2503 Columbia Gas Of Ohio | 12/21/2022 | 315.16 | OUTSTANDING | ACCOUNTS_PAYA BLE |
| 128738 Check | 3036 NASCO | 12/21/2022 | 252.72 | OUTSTANDING | ACCOUNTS_PAYA BLE |
| 128739 Check | 4154 GOPHER SPORT | 12/21/2022 | 41.96 | OUTSTANDING | ACCOUNTS_PAYA BLE |
| 128740 Check | 5237 ESC of Central Ohio | 12/21/2022 | 23,276.89 | OUTSTANDING | ACCOUNTS_PAYA BLE |
| 128741 Check | 5725 BRICKER & ECKLER LLP | 12/21/2022 | 5,497.80 | OUTSTANDING | ACCOUNTS_PAYA BLE |
| 128742 Check | 5831 STERLING PAPER COMPANY | 12/21/2022 | 1,470.90 | OUTSTANDING | ACCOUNTS_PAYA BLE |
| 128743 Check | 6372 Cintas Corp. Location #003 | 12/21/2022 | 106.44 | OUTSTANDING | ACCOUNTS_PAYA BLE |
| 128744 Check | 6471 Cardinal Bus Sales & | 12/21/2022 | 1,035.31 | OUTSTANDING | ACCOUNTS_PAYA BLE |
| 128745 Check | 7116 DUBLIN CITY SCHOOLS | 12/21/2022 | 325.00 | OUTSTANDING | ACCOUNTS_PAYA BLE |
| 128746 Check | 7268 PJ's Pizza | 12/21/2022 | 58.50 | OUTSTANDING | ACCOUNTS_PAYA BLE |
| 128747 Check | 725155 School Pride Ltd. | 12/21/2022 | 1,705.00 | OUTSTANDING | ACCOUNTS_PAYA BLE |
| 128748 Check | 789765 Kimball Midwest | 12/21/2022 | 256.35 | OUTSTANDING | ACCOUNTS_PAYA BLE |
| 128749 Check | 789907 Kim Hoessly Piano Tuning | 12/21/2022 | 100.00 | OUTSTANDING | ACCOUNTS_PAYA BLE |
| 128750 Check | 790326 Friends Office | 12/21/2022 | 81.14 | OUTSTANDING | ACCOUNTS_PAYA BLE |
| 128751 Check | 791110 Rose Pest Solutions | 12/21/2022 | 175.00 | OUTSTANDING | ACCOUNTS_PAYA BLE |
| 128752 Check | 791262 Blick Art Materials | 12/21/2022 | 21.12 | OUTSTANDING | ACCOUNTS_PAYA BLE |
| 128753 Check | 792223 Neola, Inc. | 12/21/2022 | Page 42 1,295.00 | OUTSTANDING | ACCOUNTS_PAYA |

| Check # Check Type | Vendor # Primary Name | Date | Amount | Reconcile Date Status | Void Date Type |
|--------------------|--|------------|---------------------|-----------------------|----------------------|
| | | | | | BLE |
| 128754 Check | 792286 Britenstine Environmental | 12/21/2022 | \$ 874.45 | OUTSTANDING | ACCOUNTS_PAYA BLE |
| 128755 Check | 792443 Batteries Plus | 12/21/2022 | 147.80 | OUTSTANDING | ACCOUNTS_PAYA BLE |
| 128756 Check | 793619 PESI, Inc. | 12/21/2022 | 99.99 | OUTSTANDING | ACCOUNTS_PAYA BLE |
| 128757 Check | 793649 Franklin Computer Srvs Group | 12/21/2022 | 9,343.90 | OUTSTANDING | ACCOUNTS_PAYA BLE |
| 128758 Check | 793732 Jet's Pizza | 12/21/2022 | 2,106.00 | OUTSTANDING | ACCOUNTS_PAYA BLE |
| 128759 Check | 793894 United Dairy, Inc. | 12/21/2022 | 5,024.04 | OUTSTANDING | ACCOUNTS_PAYA BLE |
| 128760 Check | 793975 Haer, Jennilyn | 12/21/2022 | 169.70 | OUTSTANDING | ACCOUNTS_PAYA BLE |
| 128761 Check | 794056 IXL Incorporated | 12/21/2022 | 2,160.00 | OUTSTANDING | ACCOUNTS_PAYA BLE |
| 128762 Check | 794068 Roger E. Howard | 12/21/2022 | 7,041.77 | OUTSTANDING | ACCOUNTS_PAYA BLE |
| 128763 Check | 794503 Equiparts Corp | 12/21/2022 | 1,523.99 | OUTSTANDING | ACCOUNTS_PAYA BLE |
| 128764 Check | 794665 Keating, Robin | 12/21/2022 | 5,015.00 | OUTSTANDING | ACCOUNTS_PAYA BLE |
| 128765 Check | 794782 OhioGuidestone | 12/21/2022 | 31,918.52 | OUTSTANDING | ACCOUNTS_PAYA BLE |
| 128766 Check | 795072 E.G. Systems, LLC | 12/21/2022 | 1,680.00 | OUTSTANDING | ACCOUNTS_PAYA BLE |
| 128767 Check | 795298 Big Walnut Apparel | 12/21/2022 | 1,250.00 | OUTSTANDING | ACCOUNTS_PAYA BLE |
| 128768 Check | 795482 SparkFun Electronics | 12/21/2022 | 189.00 | OUTSTANDING | ACCOUNTS_PAYA BLE |
| 128769 Check | 795685 US Bank National Association | 12/21/2022 | 13,498.16 | OUTSTANDING | ACCOUNTS_PAYA BLE |
| 128770 Check | | 12/21/2022 | 1,580.00 | OUTSTANDING | ACCOUNTS_PAYA BLE |
| 128771 Check | 991599 WEX Health, Inc. | 12/21/2022 | 962.55 | OUTSTANDING | ACCOUNTS_PAYA BLE |
| 128772 Check | 991658 Chardon Laboratories, Inc. | 12/21/2022 | 665.00 | OUTSTANDING | ACCOUNTS_PAYA BLE |
| 128773 Check | - | 12/21/2022 | 1,014.00 | OUTSTANDING | ACCOUNTS_PAYA BLE |
| 128774 Check | 991769 National Automotive Parts Association | 12/21/2022 | 1,017.87 | OUTSTANDING | ACCOUNTS_PAYA BLE |
| 128775 Check | 991856 Maxim Healthcare Staffing Services Inc. | 12/21/2022 | 2,197.80 | OUTSTANDING | ACCOUNTS_PAYA BLE |
| 128776 Check | 991905 Berckemeyer Consulting Group | 12/21/2022 | 9,000.00 Page 43 | OUTSTANDING | ACCOUNTS_PAYA BLE |

| Check # | Check Type | Vendor # | Primary Name | Date | Amount | Reconcile Date | Status | Void Date | Туре |
|-------------|------------|----------|--|------------|-----------------|-----------------------|-------------|-----------|----------------------|
| 128777 | Check | | Williams, Anthony B. DBA: Michaels Angels Transportation Services, LLC | 12/21/2022 | \$ 3,600.00 | | OUTSTANDING | | ACCOUNTS_PAYA BLE |
| Grand Total | | | | | \$ 3,926,525.31 | | | | |



COMPARISON OF FISCAL YEAR 2023 YTD APPROPRIATIONS WITH FISCAL YTD ACTUAL -ALL FUNDS (EXCLUDING GENERAL FUND)

AND

INVESTMENT REPORT FOR ALL FUNDS

| | BOE Approved Appropriation | Prior FY Encumbrance | FYTD Expendable | FYTD Expenditures | Current Encumbrances | Unencumbered Balance | Unencumbered Percent |
|--|-------------------------------|-------------------------|--------------------|----------------------|-------------------------|-------------------------|-------------------------|
| 001 - GENERAL FUND | 48,244,242 | 675,718 | 48,919,960 | 23,752,052 | 2,701,553 | 22,466,355 | 46% |
| 002 - BOND RETIREMENT | 8,935,502 | - | 8,935,502 | 6,387,296 | 2,471,020 | 77,186 | 1% |
| 003 - PERMANENT IMPROVEMENT | 2,249,935 | 824,611 | 3,074,546 | 1,337,453 | 305,002 | 1,432,091 | 47% |
| 004 - BUILDING IMPROVEMENT | 727,000 | 5,293,810 | 6,020,810 | 2,472,480 | 3,006,531 | 541,799 | 9% |
| 006 - FOOD SERVICE | 2,035,120 | 18,101 | 2,053,220 | 881,921 | 362,319 | 808,980 | 39% |
| 014 - ROTARY-INTERNAL SERVICES | 21,936 | - | 21,936 | 915 | 20,414 | 607 | 3% |
| 018 - PUBLIC SCHOOL SUPPORT | 126,909 | 5,043 | 131,952 | 35,730 | 16,845 | 79,378 | 60% |
| 019 - OTHER GRANT | 13,721 | - | 13,721 | 856 | 8,171 | 4,694 | 34% |
| 022 - DISTRICT AGENCY | 229,027 | 2,149 | 231,176 | 149,179 | 17,689 | 64,308 | 28% |
| 070 - CAPITAL PROJECTS | 74,000 | 30,984 | 104,984 | 32,908 | 18,699 | 53,378 | 51% |
| 200 - STUDENT MANAGED ACTIVITY | 112,369 | 26,166 | 138,535 | 53,313 | 76,736 | 8,486 | 6% |
| 300 - DISTRICT MANAGED STUDENT ACTIVITY | 468,541 | 6,036 | 474,576 | 249,290 | 99,177 | 126,109 | 27% |
| 401 - AUXILLIARY SERVICES | 417,936 | 20,972 | 438,909 | 202,601 | 55,313 | 180,995 | 41% |
| 451 - DATA COMMUNICATION FUND | 12,600 | - | 12,600 | - | - | 12,600 | 100% |
| 467 - STUDENT WELLNESS AND SUCCESS | 3,025 | - | 3,025 | 824 | 2,202 | - | 0% |
| 499 - MISCELLANEOUS STATE GRANT FUND | 143,452 | 21,335 | 164,787 | 14,144 | 38,718 | 111,925 | 68% |
| 507 - ESSER FUND | 2,858,905 | - | 2,858,905 | 705,910 | 114,631 | 2,038,363 | 0% |
| 516 - IDEA PART-B GRANT | 1,280,600 | 36,770 | 1,317,371 | 405,070 | 91,808 | 820,493 | 62% |
| 551 LIMITED ENGLISH PROFICIENCY | 10,791 | - | 10,791 | - | - | 10,791 | 100% |
| 572 - TITLE I | 179,488 | 5,983 | 185,471 | 102,475 | - | 82,996 | 45% |
| 584 - TITLE IV ACADEMIC ENRICHMENT | 32,024 | - | 32,024 | 10,406 | - | 21,618 | 68% |
| 587 - EARLY CHILDHOOD SPECIAL EDUCATION GRANT | 26,592 | - | 26,592 | 11,819 | - | 14,773 | 56% |
| 590 - TITLE II-A IMPROVING TEACHER QUALITY | 139,114 | 13,782 | 152,895 | 43,305 | 24,762 | 84,828 | 55% |
| 599 - MISCELLANEOUS FEDERAL GRANTS | | | - | | | | 100% |
| TOTAL ALL FUNDS | 20,098,587 | 6,305,742 | 26,404,329 | 13,097,894 | 6,730,037 | 6,576,399 | 25% |
| # The accounts have adaptive surrent or enticipated read | 68,342,828.94 | 6,981,460 | 75,324,289 | 36,849,946 | 9,431,590 | 29,042,753 | |

- The accounts have adequate current or anticipated resources and appropriation modifications will be made to account for this and other necessary appropriations.

BIG WALNUT LOCAL SCHOOL DISTRICT INVESTMENT PORTFOLIO December 31, 2022

| | | December 31, | | | | . . | |
|---|------------------------|-------------------|-------------|--------------|-----------------|-----------------|------------------|
| | | | Purchase | <u>Yield</u> | <u>Maturity</u> | <u>Days to</u> | Est. Interest |
| Institution | Instrument Type | <u>Cost Basis</u> | <u>Date</u> | <u>Rate</u> | <u>Date</u> | <u>Maturity</u> | <u>Remaining</u> |
| INTERIM FUNDS - General Operating F | Funds | | | | | | |
| Fifth Third Securities, Inc Investments | <u>s</u> | | | | | | |
| 1) U.S. Treasury Note | U.S. Treasurer | \$809,937.50 | 12/15/2021 | 0.18% | 9/30/2022 | -92 | \$2,031.25 |
| 2) Goldman Sachs Bk USA | Certificate of Deposit | \$245,000.00 | 11/27/2019 | 1.80% | 11/28/2022 | -33 | \$2,223.12 |
| 3) U.S. Treasury Note | U.S. Treasurer | \$506,484.38 | 12/15/2021 | 0.31% | 1/15/2023 | 15 | \$3,177.08 |
| 4) U.S. Treasury Note | U.S. Treasurer | \$516,621.09 | 12/15/2021 | 0.46% | 6/30/2023 | 181 | \$659.18 |
| 5) U.S. Treasury Note | U.S. Treasurer | \$520,019.53 | 12/15/2021 | 0.65% | 12/31/2023 | 365 | \$3,671.88 |
| 6) U.S. Treasury Note | U.S. Treasurer | \$511,816.41 | 12/15/2021 | 0.81% | 6/30/2024 | 547 | \$7,652.99 |
| 7) U.S. Treasury Note | U.S. Treasurer | \$394,556.25 | 12/15/2021 | 0.88% | 9/15/2024 | 624 | \$9,193.75 |
| - | | | 12/13/2021 | 0.0070 | //15/2024 | 024 | ψ7,175.75 |
| Fifth Third Investment Total Subt | otal | \$3,504,435.16 | | | | | |
| RedTree Investment Group - Investmen | <u>nts</u> | | | | | | |
| 8) Toyota Motor Credit | Commercial Paper | \$1,196,220.00 | 12/16/2021 | 0.42% | 9/12/2022 | -110 | \$3,780.00 |
| 9) Toyota Motor Credit | Commercial Paper | \$199,325.00 | 12/20/2021 | 0.45% | 9/16/2022 | -106 | \$675.00 |
| 10) Bank of Montreal | Commercial Paper | \$246,970.56 | 6/23/2022 | 2.91% | 11/22/2022 | -39 | \$3,029.44 |
| 11) U.S. Treasury Bill | U.S. Treasury Bill | \$498,732.02 | 12/20/2021 | 0.25% | 12/1/2022 | -30 | \$1,267.98 |
| 12) Lorain County | Municipal Bond | \$175,000.00 | 12/30/2020 | 0.40% | 12/1/2022 | -30 | \$350.00 |
| 13) Canadian Imp Holding | Commercial Paper | \$246,501.81 | 6/21/2022 | 2.87% | 12/16/2022 | -15 | \$3,498.19 |
| 14) U.S. Treasury Note | U.S. Treasurer | \$598,359.38 | 12/15/2021 | 0.37% | 1/31/2023 | 31 | \$750.00 |
| 15) JP Morgan | Commercial Paper | \$244,019.10 | 6/21/2022 | 3.33% | 3/13/2023 | 72 | \$5,980.90 |
| 16) TD USA | Commercial Paper | \$243,970.00 | 6/27/2022 | 3.32% | 3/22/2023 | 81 | \$6,030.00 |
| 17) Royal Bank of Canada (RBC) | Commercial Paper | \$326,633.38 | 6/30/2022 | 3.42% | 3/27/2023 | 86 | \$8,366.62 |
| 18) U.S. Treasury Note | U.S. Treasurer | \$497,949.22 | 12/15/2021 | 0.44% | 3/31/2023 | 90 | \$625.00 |
| 19) U.S. Treasury Note | U.S. Treasurer | \$496,757.81 | 12/15/2021 | 0.61% | 9/30/2023 | 273 | \$1,875.00 |
| 20) U.S. Treasury Note | U.S. Treasurer | \$497,792.97 | 12/6/2021 | 0.61% | 10/31/2023 | 304 | \$2,812.50 |
| 21) Bethel Local School District | Municipal Bond | \$217,154.25 | 7/28/2020 | 1.11% | 11/1/2023 | 305 | \$7,845.75 |
| 22) U.S. Treasury Note | U.S. Treasurer | \$498,750.00 | 12/3/2021 | 0.63% | 11/30/2023 | 334 | \$3,750.00 |
| 23) City of Farview Park | Municipal Bond | \$165,000.00 | 7/1/2021 | 0.35% | 12/1/2023 | 335 | \$858.84 |
| 24) U.S. Treasury Note | U.S. Treasurer | \$249,658.20 | 6/30/2021 | 0.33% | 4/15/2023 | 471 | \$1,875.00 |
| 25) Federal Home Loan Bank | U.S. Gov't Agency Note | \$150,000.00 | 6/28/2021 | 0.42% | 6/28/2024 | 545 | \$780.00 |
| | • • | | 8/26/2021 | | 8/26/2024 | 604 | \$780.00 |
| 26) Federal Home Loan Bank | U.S. Gov't Agency Note | \$260,000.00 | 8/20/2021 | 0.54% | 8/20/2024 | 004 | \$1,090.00 |
| Government Debt - Federal Agen | cy Subtotal | \$7,008,793.70 | | | | | |
| Cash Accounts | | | | | | | |
| 1) First Commonwealth Bank | Checking - SM | \$129,114.76 | 12/31/2022 | 0.06% | 1/1/2023 | 1 | \$0.21 |
| 2) Federated Govt Obligations Is | Money Market | \$28,378.45 | 12/31/2022 | 2.10% | 1/1/2023 | 1 | \$1.63 |
| 3) First American Obligations Fund | Money Market | \$13,062.15 | 12/31/2022 | 2.10% | 1/1/2023 | 1 | \$0.75 |
| 4) Star Ohio - General | Money Market | \$22,724,066.99 | 12/31/2022 | 2.28% | 1/1/2023 | 1 | \$1,419.48 |
| Cash Account Subtotal | | \$22,894,622.35 | | | | | |
| Total Interim Funds | | \$33,407,851.21 | | | | | |
| | | | | | | | |
| ACTIVE FUNDS - General Operating Fu | | | | | | | |
| 1) First Commonwealth Bank | Checking - General | \$8,546,031.00 | 12/31/2022 | 0.02% | 1/1/2023 | 1 | \$4.68 |
| 2) First Commonwealth Bank | Checking - Payroll | \$417,247.16 | 12/31/2022 | 0.00% | 1/1/2023 | 1 | \$0.00 |
| Total Active Funds | | \$8,963,278.16 | | | | | |
| Total Active and Interim Funds - Gene | ral Operating | \$42,371,129.37 | | 1.44% | | 39 | \$85,876.22 |
| | | | | | | +, | |

BIG WALNUT LOCAL SCHOOL DISTRICT CONSTRUCTION - INVESTMENT PORTFOLIO December 31, 2022

| Institution | Instrument Type | Cost Basis | <u>Purchase</u> <u>Date</u> | <u>Yield</u> <u>Rate</u> | <u>Maturity</u> <u>Date</u> | <u>Days to</u> <u>Maturity</u> | <u>Est. Earnings</u> <u>Remaining</u> |
|---|------------------|----------------|--------------------------------|-----------------------------|--------------------------------|-----------------------------------|--|
| May 2019 - Bond Proceeds | | | | | | | |
| Commercial Paper | | | | | | | |
| 1) TD USA | Commercial Paper | \$497,738.75 | 6/27/2022 | 2.02% | 9/16/2022 | -106 | \$2,261.25 |
| 2) ING US CP | Commercial Paper | \$825,363.30 | 6/29/2022 | 2.22% | 9/28/2022 | -94 | \$4,636.70 |
| 3) MUFG Bank | Commercial Paper | \$864,840.42 | 5/31/2022 | 1.76% | 9/30/2022 | -92 | \$5,159.58 |
| 4) Mizuho Securities | Commercial Paper | \$823,014.16 | 6/29/2022 | 2.55% | 10/27/2022 | -65 | \$6,985.84 |
| 5) JP Morgan | Commercial Paper | \$494,779.17 | 5/23/2022 | 2.12% | 11/18/2022 | -43 | \$5,220.83 |
| 6) MUFG Bank | Commercial Paper | \$455,016.67 | 8/29/2022 | 3.29% | 12/27/2022 | -4 | \$4,983.33 |
| 7) Societe Generale | Commercial Paper | \$1,006,649.33 | 7/28/2022 | 3.14% | 12/27/2022 | -4 | \$13,350.67 |
| Commercial Paper Subtotal | | \$4,967,401.80 | | | | | |
| 8) First American TreasuryObligations Fund | Money Market | \$8,844.78 | 12/31/2022 | 2.10% | 1/1/2023 | 1 | \$0.51 |
| 9) Star Ohio - Construction Fund | Money Market | \$720,682.45 | 12/31/2022 | 2.28% | 1/1/2023 | 1 | \$45.02 |
| Subtotal | | \$729,527.23 | | | | | |
| Total May 2019 - Bond Proceeds | | \$5,696,929.03 | | | | | |
| Grand Total Construction Proceeds | | \$5,696,929.03 | | 2.43% | | -51 | \$42,643.73 |

BIG WALNUT LOCAL SCHOOL DISTRICT INVESTMENT EARNINGS REVENUE December 31, 2022

| Fund | Month to Date | Year to Date |
|----------------------------------|---------------|--------------|
| | | |
| General Fund (001) | \$0.00 | \$59,562.27 |
| Building Project Fund (004-9017) | \$0.00 | \$10,900.14 |
| Food Service Fund (006) | \$0.00 | \$1,315.54 |
| Sunbury Meadows CDA (022-9200) | \$0.00 | \$0.73 |
| Auxillary Services Fund (401) | \$0.00 | \$212.62 |
| | | |
| Total All Funds | \$0.00 | \$71,991.30 |

Thank you for your review of the December 2022 Big Walnut Local School District Financial Report.



Big Walnut Local School District 110 Tippett Court Sunbury, OH 43074