Big Walnut Local School District

Monthly Financial Report

for the month ended May 31, 2023



Prepared By: Darren Jenkins Treasurer

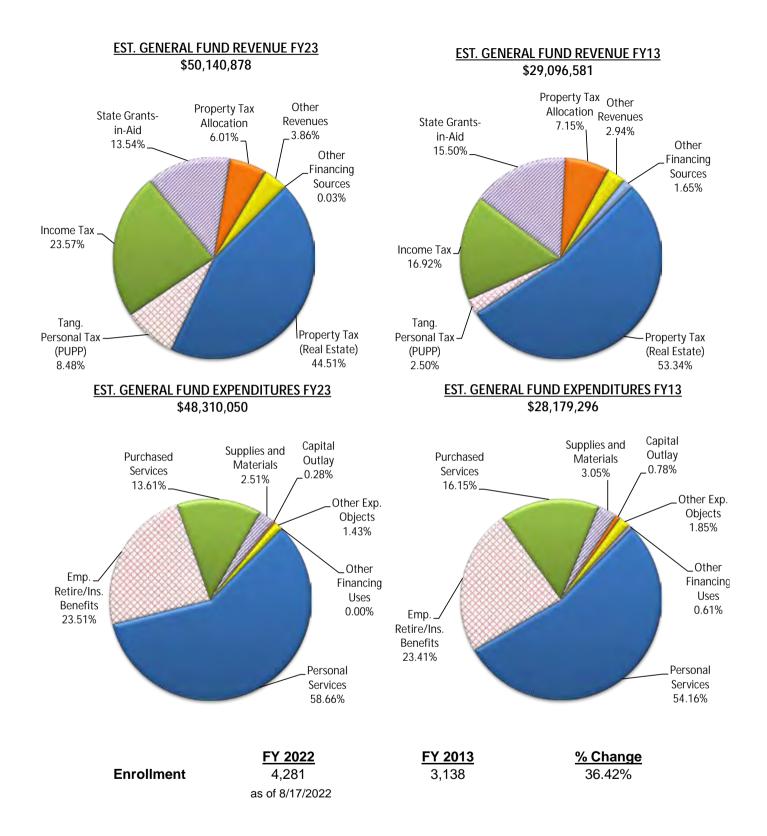
Description Page 1 Pie Chart of Estimated Revenue and Expenditures for fiscal years 2022-23 and 2012-13 Comparison of Fiscal Year 2023 YTD Estimated Revenue and 2 Expenditures with Fiscal Year 2023 YTD Actuals Variance Analysis 4 & 5 Comparison of Monthly Ending Cash Balances Comparison of Monthly and Total Revenues & Other Financing Sources 6&7 8&9 Comparison of Monthly and Total General Property Tax (Real Estate) 10 & 11 Comparison of Monthly and Total Tangible Personal Property Tax (PUPP) Comparison of Monthly and Total Income Tax 12 & 13 Comparison of Monthly and Total State Grants-in-Aid (Unrestricted & Restricted) 14 & 15 Comparison of Monthly and Total State Property Tax Allocations 16 & 17 18 & 19 Comparison of Monthly and Total Other Revenues & Other Financing Sources 20 & 21 Comparison of Monthly and Total Expenditures & Other Financing Uses Comparison of Monthly and Total Personal Services (Salaries & Wages) 22 & 23 Comparison of Monthly and Total Employees' Retirement/Insurance Benefits 24 & 25 26 & 27 Comparison of Monthly and Total Purchased Services 28 & 29 Comparison of Monthly and Total Supplies and Materials Comparison of Monthly and Total Capital Outlay 30 & 31 Comparison of Monthly and Total Other Expenditure Objects & Other Financing Uses 32 & 33

Table of Contents

All Funds Reports

Receipts, Expenditures and Fund Balances All Funds (Fund Report)	35
Summary Check Register (Disbursement Report)	36 - 45
Comparison of Fiscal Year 2023 YTD Appropriations with Fiscal YTD Actual Expenditures – All Funds (excluding General Fund)	47
Investments - All Funds	48 - 50

Page Intentionally Left Blank



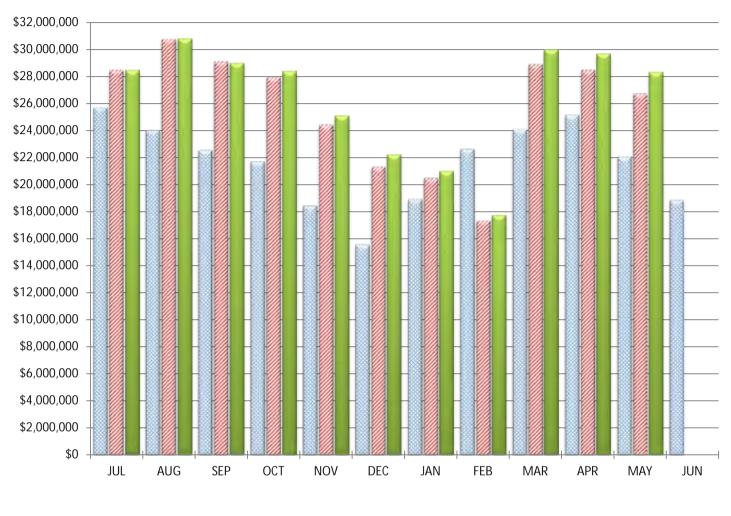
COMPARISON OF FISCAL YEAR 2023 YEAR-TO-DATE ESTIMATED REVENUES AND EXPENDITURES WITH FISCAL YEAR 2023 YEAR-TO-DATE ACTUALS GENERAL & REQUIRED DEBT SERVICE FUNDS ONLY

CATEGORY	FY 23 EST.	FY 23 ACTUAL	VARIANCE	PERCENTAGE
Revenues				
General Property Tax (Real Estate)	\$23,585,882	\$24,022,638	\$436,756	1.9%
Tangible Personal Property (PUPP)	4,493,097	4,492,050	(1,046)	0.0%
Income Tax	12,493,658	12,175,411	(318,247)	-2.5%
Unrestricted State Grants-in-Aid	4,962,000	6,221,028	1,259,028	25.4%
Restricted State Grants-in-Aid	1,244,962	52,625	(1,192,337)	-95.8%
Property Tax Allocation (Reimb.)	3,185,099	3,229,244	44,145	1.4%
All Other Revenues	1,959,475	2,519,659	560,184	28.6%
Total Revenues	51,924,173	52,712,656	788,482	1.5%
Other Financing Sources				
Advances-In	\$0	\$0	\$0	0.0%
All Other Financing Sources	12,800	4,874	(7,926)	-61.9%
Total Other Financing Sources	12,800	4,874	(7,926)	-61.9%
Total Revenues & Other Fin. Sources	\$51,936,974	\$52,717,530	\$780,556	1.5%
Expenditures				
Personal Services (Salaries & Wages)	\$25,729,260	\$24,762,839	(\$966,421)	-3.8%
Retirement/Insurance Benefits	10,441,428	9,983,514	(457,914)	-4.4%
Purchased Services	5,935,048	6,352,902	417,854	7.0%
Supplies and Materials	1,140,858	1,280,162	139,304	12.2%
Capital Outlay	125,000	165,605	40,605	32.5%
Other Expenditure Objects	670,486	697,391	26,905	4.0%
Total Expenditures	44,042,079	43,242,413	(799,666)	-1.8%
Other Financing Uses				
Operating Transfers-Out	\$0	\$0	\$0	0.0%
Advances-Out	0	0	0	0.0%
All Other Financing Uses	0	0	0	0.0%
Total Other Financing Uses	\$0	\$0	\$0	0.0%
Total Expenditures & Other Fin. Uses	\$44,042,079	\$43,242,413	(\$799,666)	-1.8%
Excess of Revenues & Other Fin.				
Sources over (under) Expenditures &				
Other Fin. Uses	\$7,894,895	\$9,475,117	\$1,580,222	20.0%
Beginning Cash Balance July 1	\$18,858,472	\$18,858,472	\$0	0.0%
Ending Cash Balance	\$26,753,367	\$28,333,589	\$1,580,222	5.9%
Estimated Encumbrances	\$0	\$944,783	(\$944,783)	
Unreserved Fund Balance	\$26,753,367	\$27,388,806	\$635,438	



VARIANCE ANALYSIS - GENERAL FUND

COMPARISON OF MONTHLY ENDING CASH BALANCES

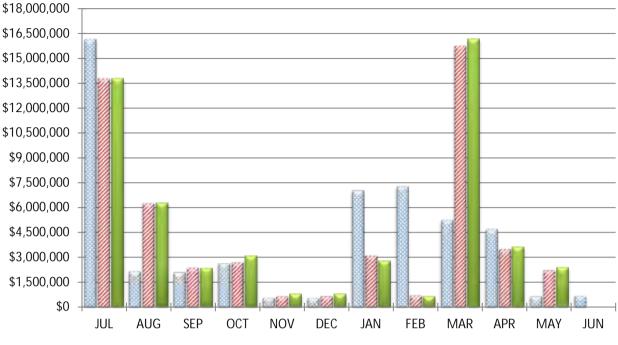


 FY 23 ACTUAL

COMPARISON OF MONTHLY ENDING CASH BALANCES

May 31, 2023

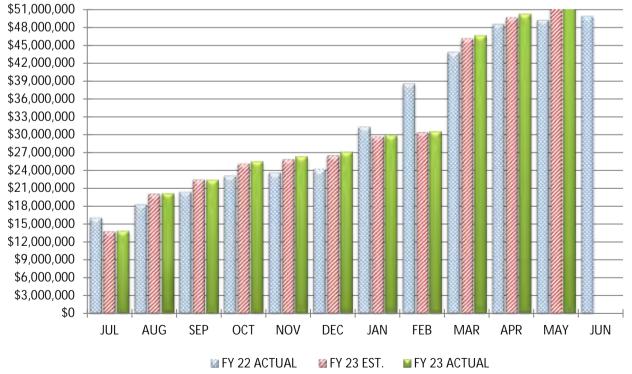
Actual Cash Balance		\$28,333,589
Estimated Cash Balance		\$26,753,367
Variance From Estimate	OVER	\$1,580,222
Percent Variance From Estimate	OVER	5.91%
Previous Year Cash Balance		\$22,094,591



COMPARISON OF TOTAL MONTHLY REVENUES & OTHER FINANCING SOURCES

📓 FY 22 ACTUAL 🛛 🖉 FY 23 EST. 🛛 📓 FY 23 ACTUAL

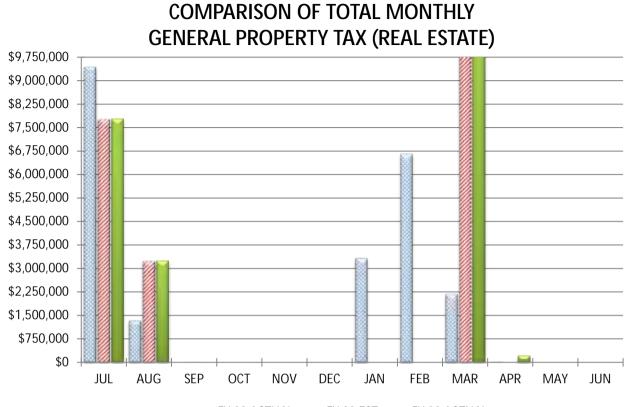
COMPARISON OF TOTAL YEAR-TO-DATE REVENUES & OTHER FINANCING SOURCES



COMPARISON TOTAL REVENUES & OTHER FINANCING SOURCES

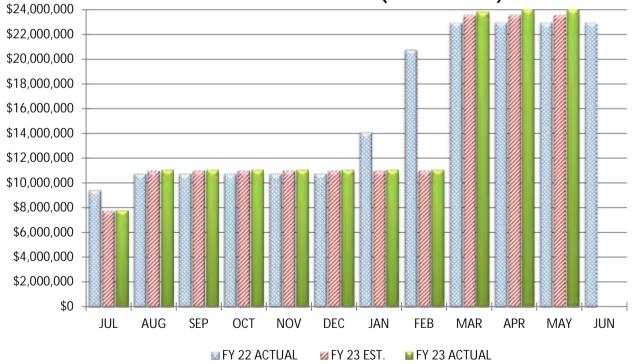
May 31, 2023

		MONTH		YEAR-TO-DATE
Actual Receipts		\$2,402,715		\$52,717,530
Estimated Receipts		\$2,237,001		\$51,936,974
Variance From Estimate	OVER	\$165,714	OVER	\$780,556
Variance From Estimate	OVER	7.41%	OVER	1.50%
Actual Prior Year		\$666,702		\$49,295,261
Total 2022-2023 Estimate				\$52,995,910
Percent Of Total Estimate Re	eceived			99.47%
Percent Of Budget Year Com	pleted	11 [Months	91.67%



📓 FY 22 ACTUAL 🛛 🖉 FY 23 EST. 🛛 📓 FY 23 ACTUAL

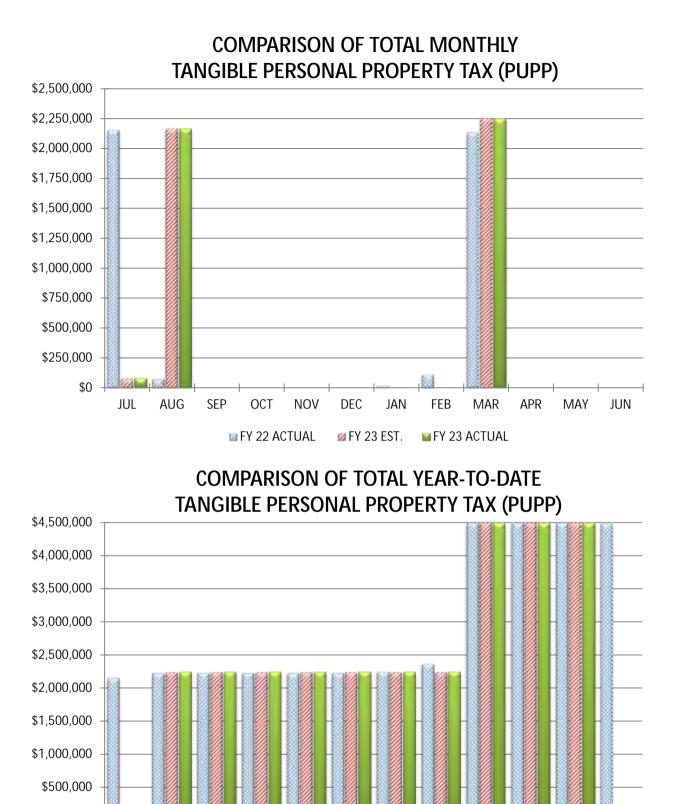
COMPARISON OF TOTAL YEAR-TO-DATE GENERAL PROPERTY TAX (REAL ESTATE)



COMPARISON OF GENERAL PROPERTY TAX (REAL ESTATE)

May 31, 2023

_	MONTH		YEAR-TO-DATE
Actual Real Estate Tax Receipts	\$0		\$24,022,638
Estimated Real Estate Tax Receipts	\$0		\$23,585,882
Variance From Estimate	\$0	OVER	\$436,756
Variance From Estimate	0.00%	OVER	1.85%
Actual Prior Year	\$0		\$22,993,047
Total 2022-2023 Estimate			\$23,585,881
Percent Of Total Estimate Received			101.85%
Percent Of Budget Year Completed	11 r	nonths	91.67%



DEC

💋 FY 23 EST.

JAN

FEB

APR

MAY

JUN

MAR

FY 23 ACTUAL

\$0

JUL

AUG

SEP

OCT

VI FY 22 ACTUAL

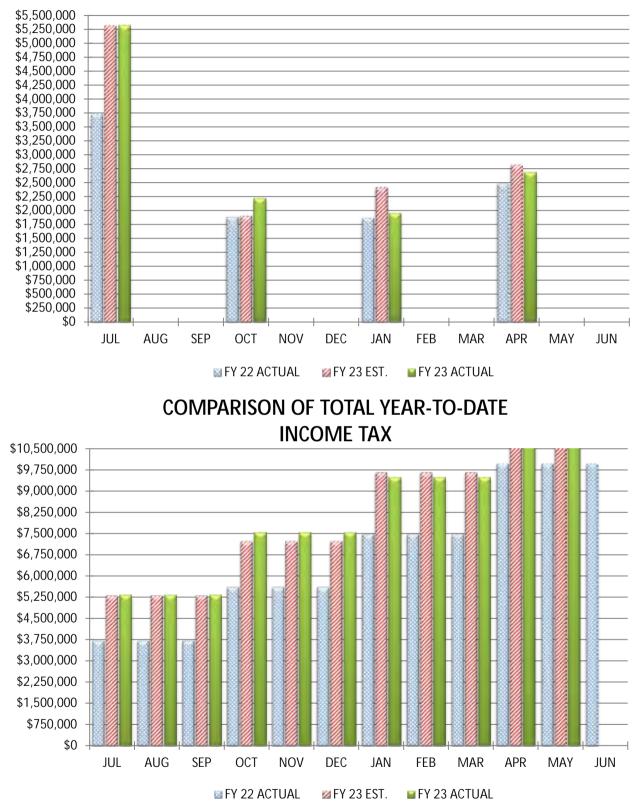
NOV

COMPARISON OF TANGIBLE PERSONAL PROPERTY TAX (PUPP)

May 31, 2023

-	MONTH		YEAR-TO-DATE
Actual PUPP Tax Receipts	\$0		\$4,492,050
Estimated PUPP Tax Receipts	\$0		\$4,493,097
Variance From Estimate	\$0	UNDER	(\$1,046)
Variance From Estimate	0.00%	UNDER	-0.02%
Actual Prior Year	\$0		\$4,496,663
Total 2022-2023 Estimate			\$4,493,097
Percent Of Total Estimate Received			99.98%
Percent Of Budget Year Completed	11	months	91.67%

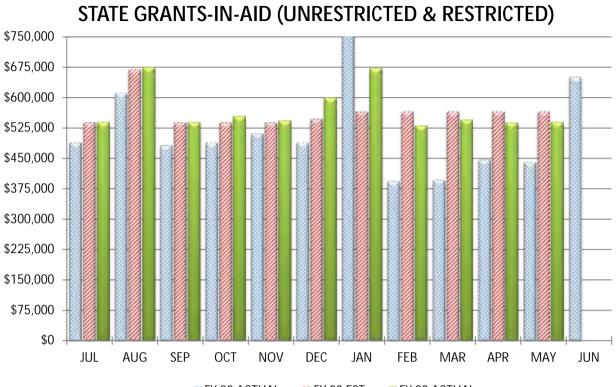
COMPARISON OF TOTAL MONTHLY INCOME TAX



COMPARISON OF INCOME TAX

May 31, 2023

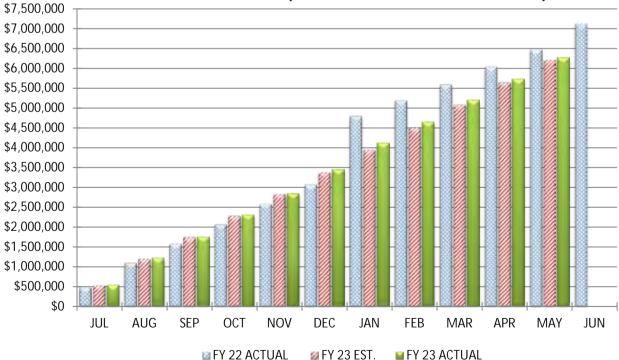
	MONTH		YEAR-TO-DATE
Actual State Receipts	\$0		\$12,175,411
Estimated State Receipts	\$0		\$12,493,658
Variance From Estimate	\$0	UNDER	(\$318,247)
Variance From Estimate	0.00%	UNDER	-2.55%
Actual Prior Year	\$0		\$9,983,767
Total 2022-2023 Estimate			\$12,493,658
Percent Of Total Estimate Received			97.45%
Percent Of Budget Year Completed	11	months	91.67%



COMPARISON OF TOTAL MONTHLY

₩ FY 22 ACTUAL FY 23 EST. FY 23 ACTUAL

COMPARISON OF TOTAL YEAR-TO-DATE STATE GRANTS-IN-AID (URESTRICTED & RESTRICTED)



COMPARISON OF STATE GRANTS-IN-AID (UNRESTRICTED & RESTRICTED)

May 31, 2023

		MONTH		YEAR-TO-DATE
Actual State Receipts		\$538,729		\$6,273,653
Estimated State Receipts		\$566,249		\$6,206,963
Variance From Estimate	UNDER	(\$27,520)	OVER	\$66,690
Variance From Estimate	UNDER	-4.86%	OVER	1.07%
Actual Prior Year		\$441,352		\$6,481,807
Total 2022-2023 Estimate				\$7,177,664
Percent Of Total Estimate Rec	eived			87.41%
Percent Of Budget Year Comp	leted	11 ו	months	91.67%

State property tax allocations \$1,500,000 \$1,400,000 \$1,300,000 \$1,200,000 \$1,000,000 \$1,000,000 \$1,000,000 \$1000,000 \$1000,000 \$1000,000 \$1000,000 \$1000,000 \$1000,000 \$1000,000 \$1000,000 \$1000,000 \$1000,000 \$1000,000 \$1000,000 \$1000,000 \$1000,000 \$1000,000 \$1000,000

DEC

COMPARISON OF TOTAL YEAR-TO-DATE

23 EST.

JAN

FEB

APR

MAY

JUN

MAR

FY 23 ACTUAL

\$200,000 \$100,000

\$0

JUL

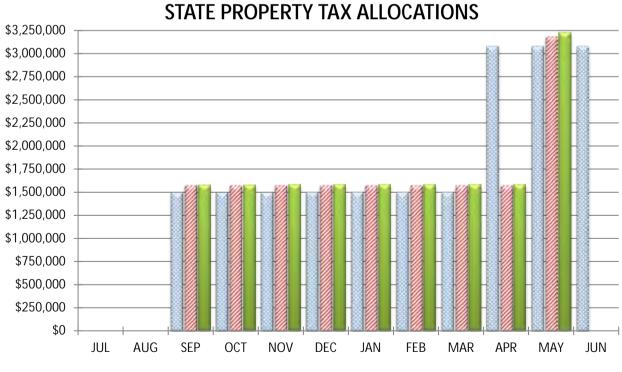
AUG

SEP

OCT

WFY 22 ACTUAL

NOV

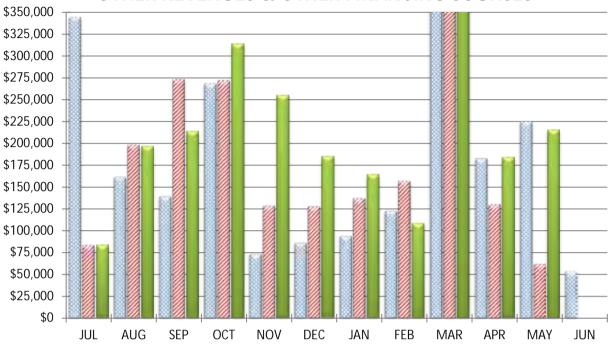


📓 FY 22 ACTUAL 🛛 📓 FY 23 EST. 🛛 📓 FY 23 ACTUAL

COMPARISON OF STATE PROPERTY TAX ALLOCATIONS

May 31, 2023

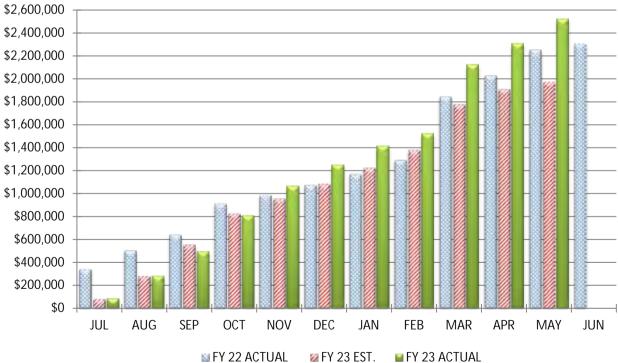
	-	MONTH		YEAR-TO-DATE
Actual Tax Allocation Receipts		\$1,648,442		\$3,229,244
Estimated Tax Allocation Rece	ipts	\$1,608,272		\$3,185,099
Variance From Estimate	OVER	\$40,170	OVER	\$44,145
Variance From Estimate	OVER	2.50%	OVER	1.39%
Actual Prior Year		\$0		\$3,084,552
Total 2022-2023 Estimate				\$3,185,099
Percent Of Total Estimate Rece	eived			101.39%
Percent Of Budget Year Compl	eted	11 -	months	91.67%



COMPARISON OF TOTAL MONTHLY OTHER REVENUES & OTHER FINANCING SOURCES

📓 FY 22 ACTUAL 🛛 🖉 FY 23 EST. 🛛 📓 FY 23 ACTUAL

COMPARISON OF TOTAL YEAR-TO-DATE OTHER REVENUES & OTHER FINANCING SOURCES

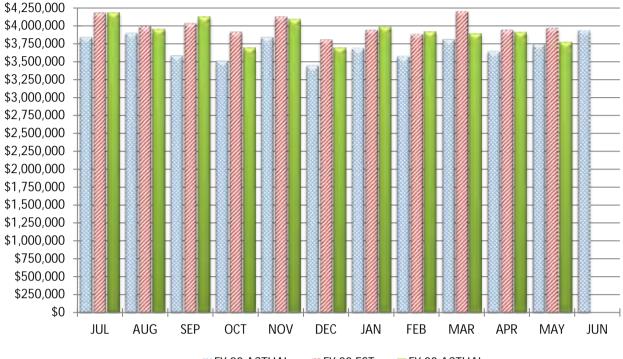


COMPARISON OF OTHER REVENUES & OTHER FINANCING SOURCES

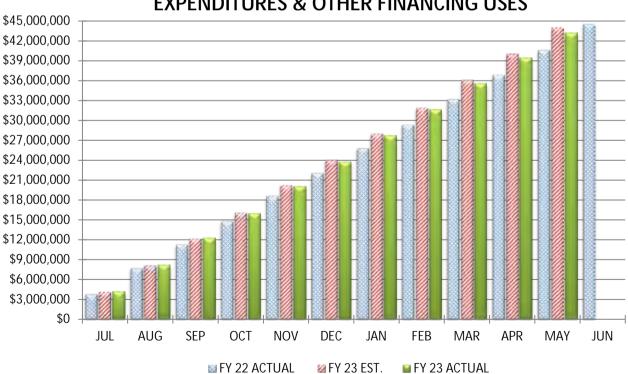
May 31, 2023

	_	MONTH		YEAR-TO-DATE
Actual Other Receipts		\$215,545		\$2,524,533
Estimated Other Receipts		\$62,480		\$1,972,276
Variance From Estimate	OVER	\$153,065	OVER	\$552,257
Variance From Estimate	OVER	244.98%	OVER	28.00%
Actual Prior Year		\$225,350		\$2,255,426
Total 2022-2023 Estimate				\$2,060,511
Percent Of Total Estimate Rece	eived			122.52%
Percent Of Budget Year Compl	eted	11	months	91.67%

COMPARISON OF TOTAL MONTHLY EXPENDITURES & OTHER FINANCING USES



IN FY 22 ACTUAL IN FY 23 EST. ■ FY 23 ACTUAL

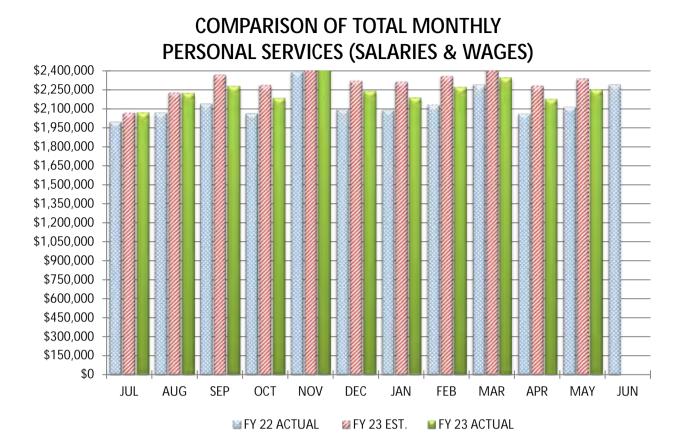


COMPARISON OF TOTAL YEAR-TO-DATE EXPENDITURES & OTHER FINANCING USES

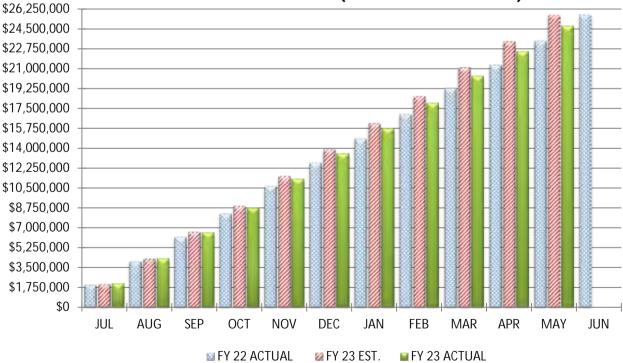
COMPARISON OF TOTAL EXPENDITURES & OTHER FINANCING USES

May 31, 2023

	_	MONTH		YEAR-TO-DATE
Actual Expenditures		\$3,775,419		\$43,242,413
Estimated Expenditures		\$3,971,792		\$44,042,079
Variance From Estimate	UNDER	(\$196,373)	UNDER	(\$799,666)
Variance From Estimate	UNDER	-4.94%	UNDER	-1.82%
Actual Prior Year		\$3,745,291		\$40,613,251
Total 2022-2023 Estimate				\$48,244,242
Percent Of Total Estimate Spe	ent			89.63%
Percent Of Budget Year Comp	leted	11	months	91.67%



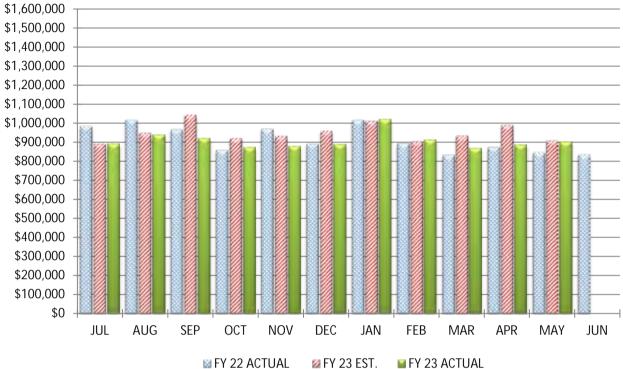
COMPARISON OF TOTAL YEAR-TO-DATE PERSONAL SERVICES (SALARIES & WAGES)



COMPARISON OF PERSONAL SERVICES (SALARIES & WAGES)

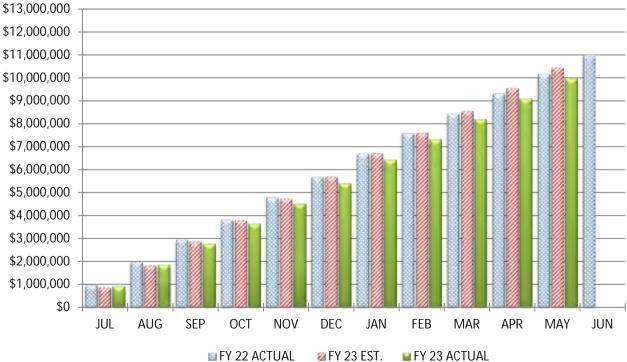
May 31, 2023

	_	MONTH		YEAR-TO-DATE
Actual Wage Expenditures		\$2,250,194		\$24,762,839
Estimated Wage Expenditures	5	\$2,339,125		\$25,729,260
Variance From Estimate	UNDER	(\$88,931)	UNDER	(\$966,421)
Variance From Estimate	UNDER	-3.80%	UNDER	-3.76%
Actual Prior Year		\$2,115,190		\$23,468,590
Total 2022-2023 Estimate				\$28,297,774
Percent Of Total Estimate Spe	nt			87.51%
Percent Of Budget Year Comp	leted	11	months	91.67%



COMPARISON OF TOTAL MONTHLY EMPLOYEES' RETIREMENT/INSURANCE BENEFITS

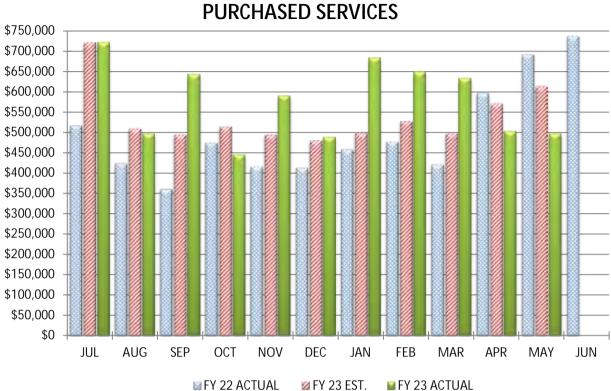
COMPARISON OF TOTAL YEAR-TO-DATE EMPLOYEES' RETIREMENT/INSURANCE BENEFITS



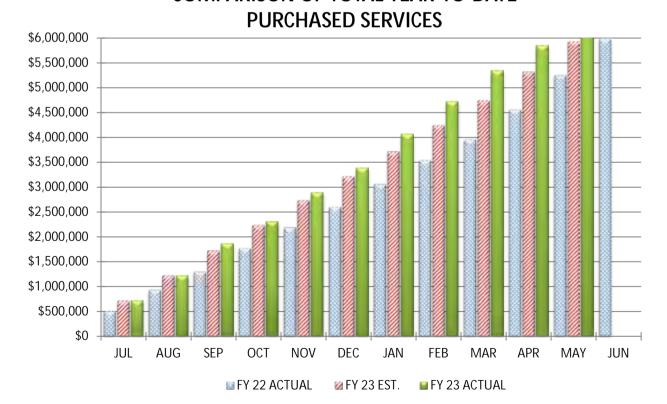
COMPARISON OF EMPLOYEES' RETIREMENT/INSURANCE BENEFITS

May 31, 2023

		MONTH		YEAR-TO-DATE
Actual Fringe Benefit Expenditures		\$902,013		\$9,983,514
Estimated Fringe Benefit Expenditures		\$908,194		\$10,441,428
Variance From Estimate	UNDER	(\$6,181)	UNDER	(\$457,914)
Variance From Estimate	UNDER	-0.68%	UNDER	-4.39%
Actual Prior Year		\$847,137		\$10,159,114
Total 2022-2023 Estimate				\$11,342,931
Percent Of Total Estimate Spe	nt			88.02%
Percent Of Budget Year Completed		11 months		91.67%



COMPARISON OF TOTAL YEAR-TO-DATE



COMPARISON OF TOTAL MONTHLY PURCHASED SERVICES

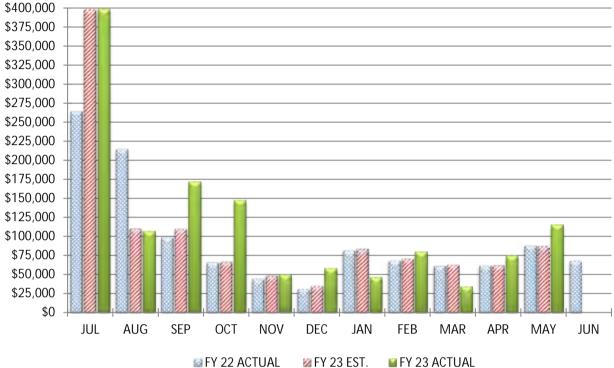
COMPARISON OF PURCHASED SERVICES

May 31, 2023

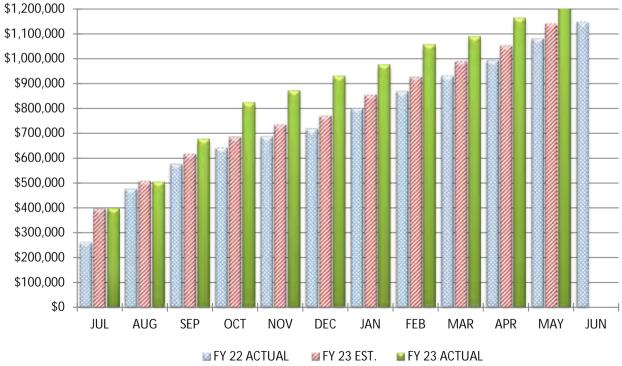
		MONTH		YEAR-TO-DATE
Actual Service Expenditures		\$496,625		\$6,352,902
Estimated Service Expenditures		\$614,297		\$5,935,048
Variance From Estimate	UNDER	(\$117,672)	OVER	\$417,854
Variance From Estimate	UNDER	-19.16%	OVER	7.04%
Actual Prior Year		\$692,456		\$5,255,030
Total 2022-2023 Estimate				\$6,566,943
Percent Of Total Estimate Sp	ent			96.74%
Percent Of Budget Year Completed		11 ו	11 months	

COMMENTS: We are on target with our annual estimates. We are noting significant increases compared to last year in this line due to increases in utilities and insurance costs for our additional buildings on top of general inflationary increases from most service providers. We have planned for increases in these areas in our fiscal year 2023 budget, but we will have to watch this cost area throughout the year.

COMPARISON OF TOTAL MONTHLY SUPPLIES AND MATERIALS



COMPARISON OF TOTAL YEAR-TO-DATE SUPPLIES AND MATERIALS

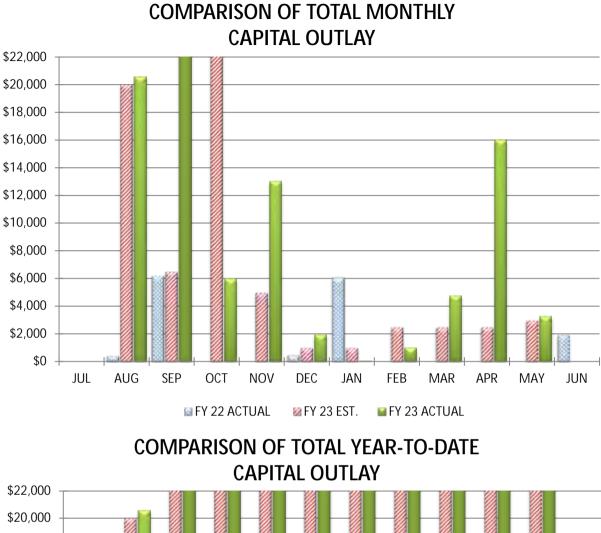


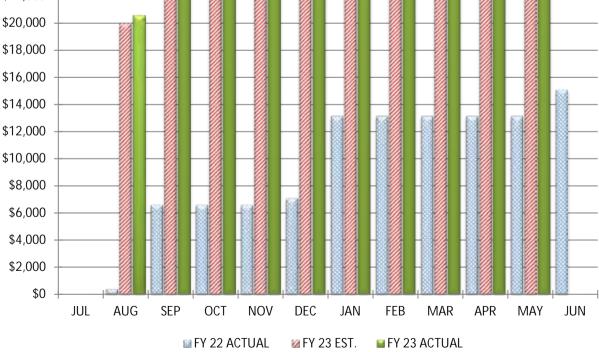
COMPARISON OF SUPPLIES AND MATERIALS

May 31, 2023

	_	MONTH		YEAR-TO-DATE
Actual Material Expenditures		\$114,913		\$1,280,162
Estimated Material Expenditures		\$87,815		\$1,140,858
Variance From Estimate	OVER	\$27,098	OVER	\$139,304
Variance From Estimate	OVER	30.86%	OVER	12.21%
Actual Prior Year		\$88,229		\$1,082,595
Total 2022-2023 Estimate				\$1,211,985
Percent Of Total Estimate Spen	nt			105.63%
Percent Of Budget Year Completed		11 months		91.67%

COMMENTS: We are on target with our annual estimates. We are noting significant increases compared to last year in this line specifically due to bus fuel and our software subscriptions on top of general inflationary increases for many supply and material items. We have planned for increases in these areas in our fiscal year 2023 budget, but we will have to watch this cost area throughout the year.

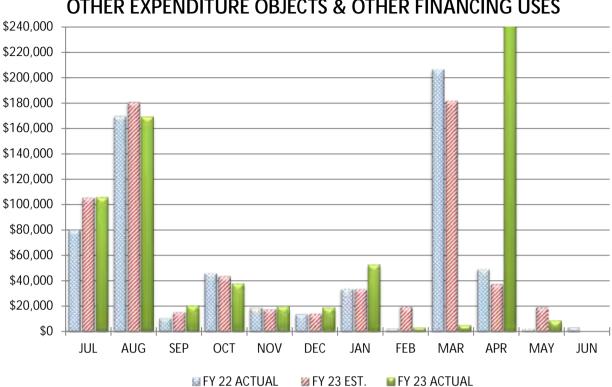




COMPARISON OF CAPITAL OUTLAY

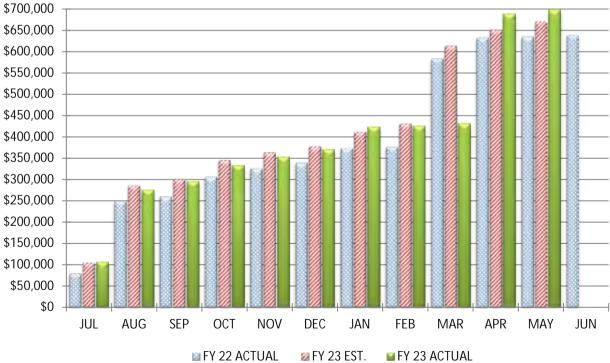
May 31, 2023

		MONTH		YEAR-TO-DATE
Actual Equipment Expenditures		\$3,249		\$165,605
Estimated Equipment Expenditures		\$3,000		\$125,000
Variance From Estimate	OVER	\$249	OVER	\$40,605
Variance From Estimate	OVER	8.30%	OVER	32.48%
Actual Prior Year		\$0		\$13,135
Total 2022-2023 Estimate				\$135,090
Percent Of Total Estimate Sper	nt			122.59%
Percent Of Budget Year Completed		11 ו	months	91.67%



COMPARISON OF TOTAL MONTHLY OTHER EXPENDITURE OBJECTS & OTHER FINANCING USES

COMPARISON OF TOTAL YEAR-TO-DATE OTHER EXPENDITURE OBJECTS & OTHER FINANCING USES



COMPARISON OF OTHER EXPENDITURE OBJECTS & OTHER FINANCING USES

May 31, 2023

		MONTH		YEAR-TO-DATE	
Actual Other Expenditures		\$8,425	\$697,391		
Estimated Other Expenditures		\$19,361		\$670,486	
Variance From Estimate	UNDER	(\$10,936)	OVER	\$26,905	
Variance From Estimate	UNDER	-56.48%	OVER	4.01%	
Actual Prior Year		\$2,277		\$634,787	
Total 2022-2023 Estimate				\$689,519	
Percent Of Total Estimate Spe	nt			101.14%	
Percent Of Budget Year Comp	leted	11 r	nonths	91.67%	

COMMENTS: We are on target with our annual estimates.



RECEIPTS, EXPENDITURES, AND FUND BALANCES REPORT

AND

MONTHLY SUMMARY CHECK REGISTER

Big Walnut Local Schools Fund Report - May 31, 2023

002 1 003 1 004 1 006 1 012 1 014 1 018 1 019 0 022 1 028 2 070 0 200 2 300 1	Fund Description GENERAL BOND RETIREMENT PERMANENT IMPROVEMENT BUILDING FOOD SERVICE ADULT EDUCATION ROTARY-INTERNAL SERVICES PUBLIC SCHOOL SUPPORT OTHER GRANT DISTRICT CUSTODIAL SPECIAL EDUCATION FUND	FY Beginning Balance \$ 18,858,472.45 5,528,250.23 1,464,281.22 6,006,997.01 823,548.76 4,019.80 10,960.92 125,267.22 6,921.44 75,922.54	MTD Actual Receipts \$ 2,402,715.01 239,048.11 38,466.99 (19,600.23) 192,581.01 0.00 107.37 11,433.22	FYTD Actual Receipts \$ 52,717,529.57 9,591,885.72 1,592,827.90 113,611.57 1,774,659.25 0.00 21,238.77 100,558.56	MTD Expended \$ 3,775,418.53 2,471,796.84 139,210.88 0.00 182,476.31 0.00 577.08	FYTD Expended \$ 43,242,413.04 8,923,644.13 1,522,337.99 3,604,651.78 1,688,090.48 0.00 5,706.36	\$ 28,333,588.98 6,196,491.82 1,534,771.13 2,515,956.80 910,117.53 4,019.80	FY Encumbrances \$ 944,783.32 127,371.12 217,697.59 2,021,312.98 163,656.39 0.00	1,317,073.54 494,643.82 746,461.14
002 1 003 1 004 1 006 1 012 2 014 1 018 1 019 0 022 1 028 2 070 0 200 2 300 1	BOND RETIREMENT PERMANENT IMPROVEMENT BUILDING FOOD SERVICE ADULT EDUCATION ROTARY-INTERNAL SERVICES PUBLIC SCHOOL SUPPORT OTHER GRANT DISTRICT CUSTODIAL SPECIAL EDUCATION	5,528,250.23 1,464,281.22 6,006,997.01 823,548.76 4,019.80 10,960.92 125,267.22 6,921.44	239,048.11 38,466.99 (19,600.23) 192,581.01 0.00 107.37 11,433.22	9,591,885.72 1,592,827.90 113,611.57 1,774,659.25 0.00 21,238.77	2,471,796.84 139,210.88 0.00 182,476.31 0.00	8,923,644.13 1,522,337.99 3,604,651.78 1,688,090.48 0.00	6,196,491.82 1,534,771.13 2,515,956.80 910,117.53 4,019.80	127,371.12 217,697.59 2,021,312.98 163,656.39	6,069,120.70 1,317,073.54 494,643.82 746,461.14
003 1 004 1 006 1 012 2 014 1 018 1 019 0 022 1 028 2 070 2 200 2 300 1	PERMANENT IMPROVEMENT BUILDING FOOD SERVICE ADULT EDUCATION ROTARY-INTERNAL SERVICES PUBLIC SCHOOL SUPPORT OTHER GRANT DISTRICT CUSTODIAL SPECIAL EDUCATION	1,464,281.22 6,006,997.01 823,548.76 4,019.80 10,960.92 125,267.22 6,921.44	38,466.99 (19,600.23) 192,581.01 0.00 107.37 11,433.22	1,592,827.90 113,611.57 1,774,659.25 0.00 21,238.77	139,210.88 0.00 182,476.31 0.00	1,522,337.99 3,604,651.78 1,688,090.48 0.00	1,534,771.13 2,515,956.80 910,117.53 4,019.80	217,697.59 2,021,312.98 163,656.39	1,317,073.54 494,643.82 746,461.14
004 1 006 1 012 2 014 1 018 1 019 0 022 1 028 2 070 0 200 2 300 1	IMPROVEMENT BUILDING FOOD SERVICE ADULT EDUCATION ROTARY-INTERNAL SERVICES PUBLIC SCHOOL SUPPORT OTHER GRANT DISTRICT CUSTODIAL SPECIAL EDUCATION	6,006,997.01 823,548.76 4,019.80 10,960.92 125,267.22 6,921.44	(19,600.23) 192,581.01 0.00 107.37 11,433.22	113,611.57 1,774,659.25 0.00 21,238.77	0.00 182,476.31 0.00	3,604,651.78 1,688,090.48 0.00	2,515,956.80 910,117.53 4,019.80	2,021,312.98 163,656.39	494,643.82 746,461.14
006 1 012 4 014 1 018 1 019 0 022 1 028 2 070 0 200 2 300 1	FOOD SERVICE ADULT EDUCATION ROTARY-INTERNAL SERVICES PUBLIC SCHOOL SUPPORT OTHER GRANT DISTRICT CUSTODIAL SPECIAL EDUCATION	823,548.76 4,019.80 10,960.92 125,267.22 6,921.44	192,581.01 0.00 107.37 11,433.22	1,774,659.25 0.00 21,238.77	182,476.31 0.00	1,688,090.48 0.00	910,117.53 4,019.80	163,656.39	746,461.14
012 4 014 1 018 1 019 0 022 1 028 2 070 0 200 2 300 1	ADULT EDUCATION ROTARY-INTERNAL SERVICES PUBLIC SCHOOL SUPPORT OTHER GRANT DISTRICT CUSTODIAL SPECIAL EDUCATION	4,019.80 10,960.92 125,267.22 6,921.44	0.00 107.37 11,433.22	0.00 21,238.77	0.00	0.00	4,019.80	,	
014 9 018 9 019 0 022 1 028 9 070 0 200 9 300 1	ROTARY-INTERNAL SERVICES PUBLIC SCHOOL SUPPORT OTHER GRANT DISTRICT CUSTODIAL SPECIAL EDUCATION	10,960.92 125,267.22 6,921.44	107.37 11,433.22	21,238.77			,	0.00	4 040 00
018 1 019 0 022 1 028 5 070 0 200 5 300 1	SERVICES PUBLIC SCHOOL SUPPORT OTHER GRANT DISTRICT CUSTODIAL SPECIAL EDUCATION	125,267.22 6,921.44	11,433.22		577.08	5,706.36		0.00	4,019.80
019 (0 022 1 028 9 1070 (0 200 9 300 1	SUPPORT OTHER GRANT DISTRICT CUSTODIAL SPECIAL EDUCATION	6,921.44		100,558.56			26,493.33	16,120.00	10,373.33
022 I 028 S 1 070 C 200 S 300 I	DISTRICT CUSTODIAL SPECIAL EDUCATION	,		,	26,073.82	78,081.59	147,744.19	27,378.33	120,365.86
028 9 070 0 200 9 300 1	SPECIAL EDUCATION	75,922.54	0.00	8,085.00	531.45	4,898.50	10,107.94	5,637.49	4,470.45
070 0 200 9 300 1			13,719.77	282,615.47	1,000.64	169,105.69	189,432.32	7,635.30	181,797.02
200 S 300 I		892.58	0.00	0.00	0.00	0.00	892.58	0.00	892.58
300 I	CAPITAL PROJECTS	103,922.70	1,071.04	1,071.04	0.00	46,662.52	58,331.22	4,943.84	53,387.38
	STUDENT MANAGED ACTIVITY	161,859.57	9,050.01	111,839.66	16,273.86	101,149.30	172,549.93	48,629.13	123,920.80
A	DISTRICT MANAGED ACTIVITY	149,841.68	11,165.95	441,608.27	9,499.77	398,688.80	192,761.15	40,106.56	152,654.59
401 A	AUXILIARY SERVICES	138,656.54	734.65	443,284.92	67,816.01	364,225.24	217,716.22	190,126.02	27,590.20
(DATA COMMUNICATION FUND	0.00	0.00	12,600.00	12,600.00	12,600.00	0.00	0.00	0.00
	Student Wellness and Success Fund	3,025.05	0.00	0.00	485.31	2,485.08	539.97	540.26	(0.29)
	MISCELLANEOUS STATE GRANT FUND	39,285.16	0.00	348,575.00	368.00	52,667.09	335,193.07	14,283.02	320,910.05
5 1	ELEMENTARY AND SECONDARY SCHOOL EMERGENCY RELIEF FUND	(70,303.41)	601,045.26	1,288,845.14	96,686.64	1,289,029.22	(70,487.49)	248,369.18	(318,856.67)
516 I	IDEA PART B GRANTS	(28,625.76)	80,941.63	776,752.64	115,588.08	836,555.97	(88,429.09)	42,493.01	(130,922.10)
	LIMITED ENGLISH PROFICIENCY	0.00	10,790.58	10,790.58	10,790.58	10,790.58	0.00	0.00	0.00
572 T	TITLE I DISADVANTAGED CHILDREN	(11,132.19)	16,081.95	177,934.59	16,081.95	182,884.35	(16,081.95)	0.00	(16,081.95)
584 I	DRUG FREE SCHOOL GRANT FUND	(1,548.54)	648.04	14,708.32	570.63	13,426.68	(266.90)	0.00	(266.90)
587 I	IDEA PRESCHOOL- HANDICAPPED	(14,387.31)	2,954.72	39,502.43	2,954.59	26,592.35	(1,477.23)	0.00	(1,477.23)
590 1	IMPROVING TEACHER QUALITY	(16,035.28)	592.87	82,223.39	6,032.27	72,220.38	(6,032.27)	18,097.51	(24,129.78)
Grand Total	-	\$ 33,360,092.38	\$ 3,613,547.95	\$ 60 052 747 70	\$ 6,952,833.24	+ 60 640 005 40	# 40 CC2 022 CT	\$ 4,139,181.05	\$ 36,524,752.00

Check # Check Type	Vendor # Primary Name	Date		concile Date Status	Void Date Type
	vendor # Primary Name				
0 Electronic		5/15/2023	\$ 1,172,885.00	OUTSTANDING	PAYROLL
0 Electronic		5/15/2023	27,861.49	OUTSTANDING	PAYROLL
0 Electronic	900035 ArbiterPay Trust Account	5/18/2023	150.00	OUTSTANDING	ACCOUNTS_PAYA BLE
0 Electronic		5/30/2023	2,905.51	OUTSTANDING	PAYROLL
0 Electronic		5/30/2023	1,219,070.10	OUTSTANDING	PAYROLL
0 Electronic	955000 The Bank of New York Mellon	5/25/2023	2,404,085.13	OUTSTANDING	ACCOUNTS_PAYA BLE
0 Electronic	955200 The Bank of New York Mellon	5/25/2023	16,335.00	OUTSTANDING	ACCOUNTS_PAYA BLE
0 Electronic	900050 Huntington Trust Company	5/25/2023	50,600.00	OUTSTANDING	ACCOUNTS_PAYA BLE
0 Electronic	900500 Payroll Account	5/25/2023	64,202.81	OUTSTANDING	ACCOUNTS_PAYA BLE
0 Electronic	920000 SCHOOL EMPLOYEES	5/25/2023	94,092.00	OUTSTANDING	ACCOUNTS_PAYA BLE
0 Electronic	900025 Dearborn Life Insurance Co	5/25/2023	1,651.05	OUTSTANDING	ACCOUNTS_PAYA BLE
0 Electronic	991739 Anthem Blue Cross Blue Sheild	5/25/2023	538,738.09	OUTSTANDING	ACCOUNTS_PAYA BLE
0 Electronic	910000 STATE TEACHERS	5/25/2023	254,062.00	OUTSTANDING	ACCOUNTS_PAYA BLE
0 Electronic	900800 Delta Dental Plan of Ohio, Inc	5/25/2023	14,206.00	OUTSTANDING	ACCOUNTS_PAYA BLE
0 Electronic	900001 PNC Bank - Visa	5/25/2023	25,067.37	OUTSTANDING	ACCOUNTS_PAYA BLE
129688 Check	991968 Zindler-Mollett, Laura E.	5/17/2023	301.82	OUTSTANDING	ACCOUNTS_PAYA BLE
129705 Check	795764 Kildoo, Kathleen	5/11/2023	175.00	OUTSTANDING	REFUND
129706 Check	171 Scholastic Teacher Resources	5/12/2023	8.18	OUTSTANDING	ACCOUNTS_PAYA BLE
129707 Check	565 STOOKSBURY, ANGIE	5/12/2023	350.34	OUTSTANDING	ACCOUNTS_PAYA BLE
129708 Check	879 Westerville North High School	5/12/2023	75.00	OUTSTANDING	ACCOUNTS_PAYA BLE
129709 Check	1115 Del-Co Water Co.	5/12/2023	220.00	OUTSTANDING	ACCOUNTS_PAYA BLE
129710 Check	1122 MT Business Technologies Inc	5/12/2023	459.72	OUTSTANDING	ACCOUNTS_PAYA BLE
129711 Check	2504 American Electric	5/12/2023	34,009.38	OUTSTANDING	ACCOUNTS_PAYA BLE
129712 Check	3058 Stanton's Sheet Music, Inc.	5/12/2023	40.00	OUTSTANDING	ACCOUNTS_PAYA BLE
129713 Check	3239 Carnegie Learning	5/12/2023	1,304.10	OUTSTANDING	ACCOUNTS_PAYA BLE
129714 Check	4154 GOPHER SPORT	5/12/2023	1,326.19	OUTSTANDING	ACCOUNTS_PAYA BLE
129715 Check	5237 ESC of Central	5/12/2023	39,917.01	OUTSTANDING	ACCOUNTS_PAYA

Check # Check Type	Vendor # Primary Name	Date	Amount	Reconcile Date Status	Void Date Type
	Ohio				BLE
129716 Check	5534 META - Marion Office	5/12/2023	\$ 4,076.04	OUTSTANDING	ACCOUNTS_PAYA BLE
129717 Check	5572 OMEA	5/12/2023	740.00	OUTSTANDING	ACCOUNTS_PAYA BLE
129718 Check	5831 STERLING PAPER COMPANY	5/12/2023	1,271.58	OUTSTANDING	ACCOUNTS_PAYA BLE
129719 Check	5947 Four O Corporation, DBA: RelaDyne	5/12/2023	223.05	OUTSTANDING	ACCOUNTS_PAYA BLE
129720 Check	6320 Priestas, Mendi	5/12/2023	250.58	OUTSTANDING	ACCOUNTS_PAYA BLE
129721 Check	6335 Verizon Wireless	5/12/2023	98.84	OUTSTANDING	ACCOUNTS_PAYA BLE
129722 Check	7374 National FFA Organization	5/12/2023	154.00	OUTSTANDING	ACCOUNTS_PAYA BLE
129723 Check	7483 Croton Craft LLC	5/12/2023	1,623.50	OUTSTANDING	ACCOUNTS_PAYA BLE
129724 Check	8158 Thompson, Wayne	5/12/2023	909.89	OUTSTANDING	ACCOUNTS_PAYA BLE
129725 Check	8898 Office Depot Dept #34063345	5/12/2023	257.60	OUTSTANDING	ACCOUNTS_PAYA BLE
129726 Check	70203 Music & Arts Center	5/12/2023	45.00	OUTSTANDING	ACCOUNTS_PAYA BLE
129727 Check	70312 Ohio FFA Association, Inc.	5/12/2023	57.00	OUTSTANDING	ACCOUNTS_PAYA BLE
129728 Check	72564 GROVEPORT- MADISON H.S.	5/12/2023	275.00	OUTSTANDING	ACCOUNTS_PAYA BLE
129729 Check	711070 Barnes & Noble	5/12/2023	465.15	OUTSTANDING	ACCOUNTS_PAYA BLE
129730 Check	711113 Read, Amy	5/12/2023	101.27	OUTSTANDING	ACCOUNTS_PAYA BLE
129731 Check	790326 Friends Office	5/12/2023	280.25	OUTSTANDING	ACCOUNTS_PAYA BLE
129732 Check	790333 Newark City Schools	5/12/2023	300.00	OUTSTANDING	ACCOUNTS_PAYA BLE
129733 Check	790702 Kerns, Kelly	5/12/2023	47.50	OUTSTANDING	ACCOUNTS_PAYA BLE
129734 Check	790955 Jordan, Tammi	5/12/2023	92.29	OUTSTANDING	ACCOUNTS_PAYA BLE
129735 Check	791262 Blick Art Materials	5/12/2023	20.99	OUTSTANDING	ACCOUNTS_PAYA BLE
129736 Check	791383 Fortune, Molly	5/12/2023	63.84	OUTSTANDING	ACCOUNTS_PAYA BLE
129737 Check	791495 Professional Speech Services	5/12/2023	45,832.50	OUTSTANDING	ACCOUNTS_PAYA BLE
129738 Check	791582 Mu Alpha Theta	5/12/2023	10.00	OUTSTANDING	ACCOUNTS_PAYA BLE
129739 Check	791692 ECKELBARGER, MELISSA	5/12/2023	89.51	OUTSTANDING	ACCOUNTS_PAYA BLE

Check # Check Type	Vendor # Primary Name	Date	Amount Reco	oncile Date Status V	oid Date Type
129740 Check	792107 Great America Leasing Corp	5/12/2023	\$ 526.59	OUTSTANDING	ACCOUNTS_PAYA BLE
129741 Check	792178 Germann, Douglas	5/12/2023	50.00	OUTSTANDING	ACCOUNTS_PAYA BLE
129742 Check	792244 Castiglione, Kim	5/12/2023	111.20	OUTSTANDING	ACCOUNTS_PAYA BLE
129743 Check	792275 FRANK, ALAN	5/12/2023	1,058.13	OUTSTANDING	ACCOUNTS_PAYA BLE
129744 Check	792344 Learning A-Z	5/12/2023	1,792.00	OUTSTANDING	ACCOUNTS_PAYA BLE
129745 Check	792556 Consolidated Electric Coop Inc	5/12/2023	37,357.00	OUTSTANDING	ACCOUNTS_PAYA BLE
129746 Check	793097 Desormeaux, Penny	5/12/2023	55.00	OUTSTANDING	ACCOUNTS_PAYA BLE
129747 Check	793649 Franklin Computer Srvs Group	5/12/2023	7,956.40	OUTSTANDING	ACCOUNTS_PAYA BLE
129748 Check	793909 Porta Kleen	5/12/2023	115.00	OUTSTANDING	ACCOUNTS_PAYA BLE
129749 Check	794849 Heartland Conference Retreat	5/12/2023	14,425.00	OUTSTANDING	ACCOUNTS_PAYA BLE
129750 Check		5/12/2023	650.00	OUTSTANDING	ACCOUNTS_PAYA BLE
129751 Check	795181 Spectrum Enterprise	5/12/2023	566.34	OUTSTANDING	ACCOUNTS_PAYA BLE
129752 Check	795217 Douglas L. Melvin	5/12/2023	500.00	OUTSTANDING	ACCOUNTS_PAYA BLE
129753 Check	795283 PaySchools	5/12/2023	530.25	OUTSTANDING	ACCOUNTS_PAYA BLE
129754 Check	795298 Big Walnut Apparel	5/12/2023	1,023.78	OUTSTANDING	ACCOUNTS_PAYA BLE
129755 Check	795308 Jersey Mike's Subs	5/12/2023	160.00	OUTSTANDING	ACCOUNTS_PAYA BLE
129756 Check	795339 Whiteside, Justin	5/12/2023	123.00	OUTSTANDING	ACCOUNTS_PAYA BLE
129757 Check	795345 Access 2 Interpreters, LLC	5/12/2023	203.48	OUTSTANDING	ACCOUNTS_PAYA BLE
129758 Check	795404 Northwest Evaluation Assoc	5/12/2023	875.55	OUTSTANDING	ACCOUNTS_PAYA BLE
129759 Check	795531 United Country Real Estate &	5/12/2023	1,000.00	OUTSTANDING	ACCOUNTS_PAYA BLE
129760 Check	795553 Background InvestigationBure au	5/12/2023	1,423.80	OUTSTANDING	ACCOUNTS_PAYA BLE
129761 Check	795558 Language Line Services, Inc.	5/12/2023	1,475.00	OUTSTANDING	ACCOUNTS_PAYA BLE
129762 Check	795693 Columbus Children's Theatre	5/12/2023	288.00	OUTSTANDING	ACCOUNTS_PAYA BLE
129763 Check		5/12/2023	61.04	OUTSTANDING	ACCOUNTS_PAYA

Check # Check Type	Vendor # Primary Name	Date	Amount	Reconcile Date Status	Void Date Type
					BLE
129764 Check	991615 Smith, Christopher L.	5/12/2023	\$ 369.00	OUTSTANDING	ACCOUNTS_PAYA BLE
129765 Check	991642 Ebright, Brandt	5/12/2023	246.00	OUTSTANDING	ACCOUNTS_PAYA BLE
129766 Check	991655 Al's Delicious Popcorn	5/12/2023	596.75	OUTSTANDING	ACCOUNTS_PAYA BLE
129767 Check	991738 Voyager Sopris Learning, Inc.	5/12/2023	42,642.60	OUTSTANDING	ACCOUNTS_PAYA BLE
129768 Check	991754 I Am Boundless, Inc.	5/12/2023	3,336.00	OUTSTANDING	ACCOUNTS_PAYA BLE
129769 Check	991769 National Automotive Parts Association	5/12/2023	69.99	OUTSTANDING	ACCOUNTS_PAYA BLE
129770 Check	991781 Guitar Center Stores, Inc.	5/12/2023	149.91	OUTSTANDING	ACCOUNTS_PAYA BLE
129771 Check	991792 Blue Fox Timing LLC	5/12/2023	1,500.00	OUTSTANDING	ACCOUNTS_PAYA BLE
129772 Check	991856 Maxim Healthcare Staffing Services Inc.	5/12/2023	7,415.85	OUTSTANDING	ACCOUNTS_PAYA BLE
129773 Check	991867 ODP Business Solutions, LLC	5/12/2023	137.15	OUTSTANDING	ACCOUNTS_PAYA BLE
129774 Check	991882 Newell, Annemarie	5/12/2023	30.00	OUTSTANDING	ACCOUNTS_PAYA BLE
129775 Check	991932 WAUSAU Tile Inc	5/12/2023	2,892.11	OUTSTANDING	ACCOUNTS_PAYA BLE
129776 Check	991968 Zindler-Mollett, Laura E.	5/12/2023	301.82	OUTSTANDING	ACCOUNTS_PAYA BLE
129777 Check	991998 Sunbury Florist, LLC	5/12/2023	180.00	OUTSTANDING	ACCOUNTS_PAYA BLE
129778 Check	992020 Moriak, Jodi	5/12/2023	500.00	OUTSTANDING	ACCOUNTS_PAYA BLE
129779 Check	992022 Winsor Learning, LLC	5/12/2023	38,670.50	OUTSTANDING	ACCOUNTS_PAYA BLE
129780 Check	992023 Maddrey, Winnona	5/12/2023	1,500.00	OUTSTANDING	ACCOUNTS_PAYA BLE
129781 Check	171 Scholastic Teacher Resources	5/18/2023	480.58	OUTSTANDING	ACCOUNTS_PAYA BLE
129782 Check	1115 Del-Co Water Co.	5/18/2023	3,056.99	OUTSTANDING	ACCOUNTS_PAYA BLE
129783 Check	2038 Gordon Food Service	5/18/2023	6,921.47	VOID	5/18/2023 ACCOUNTS_PAYA BLE
129784 Check	2502 VILLAGE OF SUNBURY	5/18/2023	4,870.80	OUTSTANDING	ACCOUNTS_PAYA BLE
129785 Check	2504 American Electric	5/18/2023	34,009.38	OUTSTANDING	ACCOUNTS_PAYA BLE
129786 Check	3058 Stanton's Sheet Music, Inc.	5/18/2023	55.50	OUTSTANDING	ACCOUNTS_PAYA BLE

Check # Check Type	Vendor # Primary Name	Date	Amount	Reconcile Date Status	Void Date Type
129787 Check	3137 Tristar Transportation Co	5/18/2023	\$ 7,937.02	OUTSTANDING	ACCOUNTS_PAYA BLE
129788 Check	-	5/18/2023	698.31	OUTSTANDING	ACCOUNTS_PAYA BLE
129789 Check	5237 ESC of Central Ohio	5/18/2023	1,696.13	OUTSTANDING	ACCOUNTS_PAYA BLE
129790 Check	5831 STERLING PAPER COMPANY	5/18/2023	499.90	OUTSTANDING	ACCOUNTS_PAYA BLE
129791 Check	6615 J & J Carpets	5/18/2023	2,961.16	OUTSTANDING	ACCOUNTS_PAYA BLE
129792 Check	7231 Duncan, Denise	5/18/2023	22.00	OUTSTANDING	ACCOUNTS_PAYA BLE
129793 Check	70203 Music & Arts Center	5/18/2023	367.26	OUTSTANDING	ACCOUNTS_PAYA BLE
129794 Check	789693 Shelton, Brian	5/18/2023	115.40	OUTSTANDING	ACCOUNTS_PAYA BLE
129795 Check	789786 McDonough, Christina	5/18/2023	156.48	OUTSTANDING	ACCOUNTS_PAYA BLE
129796 Check	790326 Friends Office	5/18/2023	365.92	OUTSTANDING	ACCOUNTS_PAYA BLE
129797 Check	791599 Jostens, Inc.	5/18/2023	69.95	OUTSTANDING	ACCOUNTS_PAYA BLE
129798 Check	791693 Ohio BCI & I	5/18/2023	932.75	OUTSTANDING	ACCOUNTS_PAYA BLE
129799 Check	792230 The Learning Spectrum, Ltd.	5/18/2023	4,377.50	OUTSTANDING	ACCOUNTS_PAYA BLE
129800 Check	792275 FRANK, ALAN	5/18/2023	34.31	OUTSTANDING	ACCOUNTS_PAYA BLE
129801 Check	792462 Roan, Jamie	5/18/2023	23.58	OUTSTANDING	ACCOUNTS_PAYA BLE
129802 Check	793094 Johnson-Stuber, Christie	5/18/2023	22.99	OUTSTANDING	ACCOUNTS_PAYA BLE
129803 Check	793435 Houghton Mifflin Harcourt	5/18/2023	7,920.00	OUTSTANDING	ACCOUNTS_PAYA BLE
129804 Check	794374 Boehm, Dawn	5/18/2023	28.86	OUTSTANDING	ACCOUNTS_PAYA BLE
129805 Check	794536 Dixon, Kelly	5/18/2023	114.00	OUTSTANDING	ACCOUNTS_PAYA BLE
129806 Check	795038 Columbus State Community	5/18/2023	14,621.84	OUTSTANDING	ACCOUNTS_PAYA BLE
129807 Check	795298 Big Walnut Apparel	5/18/2023	3,438.00	OUTSTANDING	ACCOUNTS_PAYA BLE
129808 Check	795326 Vasu Communications, Inc.	5/18/2023	59.50	OUTSTANDING	ACCOUNTS_PAYA BLE
129809 Check	795339 Whiteside, Justin	5/18/2023	123.00	OUTSTANDING	ACCOUNTS_PAYA BLE
129810 Check	795548 Reach Educational Services	5/18/2023	14,996.70	OUTSTANDING	ACCOUNTS_PAYA BLE
129811 Check	795558 Language Line	5/18/2023	247.10	OUTSTANDING	ACCOUNTS_PAYA

Check # Check Type	Vendor # Primary Name	Date	Amount Reconcile	Date Status	Void Date Type
Check # Check Type	, v	Date	Amount Keconche	Date Status	
129812 Check	Services, Inc. 795667 Flourish Integrated Therapy, LLC	5/18/2023	\$ 160.00	OUTSTANDING	BLE ACCOUNTS_PAYA BLE
129813 Check	795857 Plummer, Justin A	5/18/2023	124.46	OUTSTANDING	ACCOUNTS_PAYA BLE
129814 Check	991556 Literacy Resources, LLC dba: Heggerty Phonemic Awareness	5/18/2023	1,303.40	OUTSTANDING	ACCOUNTS_PAYA BLE
129815 Check	991599 WEX Health, Inc.	5/18/2023	948.15	OUTSTANDING	ACCOUNTS_PAYA BLE
129816 Check	991607 Haskins, Christina	5/18/2023	33.27	OUTSTANDING	ACCOUNTS_PAYA BLE
129817 Check	991615 Smith, Christopher L.	5/18/2023	123.00	OUTSTANDING	ACCOUNTS_PAYA BLE
129818 Check	991627 Lashaway, Heather	5/18/2023	124.74	OUTSTANDING	ACCOUNTS_PAYA BLE
129819 Check	991678 95 Percent Group Inc.	5/18/2023	15,699.50	OUTSTANDING	ACCOUNTS_PAYA BLE
129820 Check	991690 Clark, Alyssa	5/18/2023	298.72	OUTSTANDING	ACCOUNTS_PAYA BLE
129821 Check	991784 Morris, Douglas James	5/18/2023	1,910.77	OUTSTANDING	ACCOUNTS_PAYA BLE
129822 Check	991856 Maxim Healthcare Staffing Services Inc.	5/18/2023	3,946.20	OUTSTANDING	ACCOUNTS_PAYA BLE
129823 Check	991868 Baker, Julie	5/18/2023	10.22	OUTSTANDING	ACCOUNTS_PAYA BLE
129824 Check	991869 Greene, Maggie	5/18/2023	49.68	OUTSTANDING	ACCOUNTS_PAYA BLE
129825 Check	991871 Flahive, Kindra Marie	5/18/2023	17.82	OUTSTANDING	ACCOUNTS_PAYA BLE
129826 Check	991872 Williams, Anthony B. DBA: Michaels Angels Transportation Services, LLC	5/18/2023	4,720.00	OUTSTANDING	ACCOUNTS_PAYA BLE
129827 Check	991874 Manning, Megan Renee	5/18/2023	896.04	OUTSTANDING	ACCOUNTS_PAYA BLE
129828 Check	991970 Burchfield, Amanda	5/18/2023	480.00	OUTSTANDING	ACCOUNTS_PAYA BLE
129829 Check	991995 Cimini, Larry DBA: Delaware Sheds and Barns, LLC	5/18/2023	3,225.00	OUTSTANDING	ACCOUNTS_PAYA BLE
129830 Check	992022 Winsor Learning, LLC	5/18/2023	21,439.00	OUTSTANDING	ACCOUNTS_PAYA BLE
129831 Check	2038 Gordon Food	5/18/2023	5,043.78	OUTSTANDING	ACCOUNTS_PAYA

Check # Check Type	Vendor # Primary Name	Date	Amount	Reconcile Date Status	Void Date Type
	Service				BLE
129832 Check	313 Loeb Electric - Columbus	5/25/2023	\$ 157.92	OUTSTANDING	ACCOUNTS_PAYA BLE
129833 Check	1008 Rumpke of Ohio, Inc.	5/25/2023	7,213.36	OUTSTANDING	ACCOUNTS_PAYA BLE
129834 Check	1046 KE-WA-PA SALES & SERVICE	5/25/2023	737.73	OUTSTANDING	ACCOUNTS_PAYA BLE
129835 Check	1064 Multi Ventures Limited	5/25/2023	26,179.00	OUTSTANDING	ACCOUNTS_PAYA BLE
129836 Check	1536 Transportation Accessories Co	5/25/2023	25.25	OUTSTANDING	ACCOUNTS_PAYA BLE
129837 Check	1557 TruckPro, LLC	5/25/2023	1,155.14	OUTSTANDING	ACCOUNTS_PAYA BLE
129838 Check	1576 Pickaway County ESC	5/25/2023	85.00	OUTSTANDING	ACCOUNTS_PAYA BLE
129839 Check	2038 Gordon Food Service	5/25/2023	80,459.20	OUTSTANDING	ACCOUNTS_PAYA BLE
129840 Check	2503 Columbia Gas Of Ohio	5/25/2023	4,934.59	OUTSTANDING	ACCOUNTS_PAYA BLE
129841 Check	6372 Cintas Corp. Location #003	5/25/2023	267.20	OUTSTANDING	ACCOUNTS_PAYA BLE
129842 Check	6471 Cardinal Bus Sales &	s 5/25/2023	2,845.52	OUTSTANDING	ACCOUNTS_PAYA BLE
129843 Check	7483 Croton Craft LLC	5/25/2023	460.00	OUTSTANDING	ACCOUNTS_PAYA BLE
129844 Check	711113 Read, Amy	5/25/2023	15.85	OUTSTANDING	ACCOUNTS_PAYA BLE
129845 Check	711170 Heavy Duty Service	5/25/2023	185.00	OUTSTANDING	ACCOUNTS_PAYA BLE
129846 Check	723780 Direct Energy Business, LLC	5/25/2023	1,893.69	OUTSTANDING	ACCOUNTS_PAYA BLE
129847 Check	790360 Kuhn, Charleen	5/25/2023	15.85	OUTSTANDING	ACCOUNTS_PAYA BLE
129848 Check	790367 Strategic Management Solutions	5/25/2023	500.00	OUTSTANDING	ACCOUNTS_PAYA BLE
129849 Check	790666 Junior Achievement of	5/25/2023	7,975.00	OUTSTANDING	ACCOUNTS_PAYA BLE
129850 Check	790857 WorkHealth	5/25/2023	319.00	OUTSTANDING	ACCOUNTS_PAYA BLE
129851 Check	791110 Rose Pest Solutions	5/25/2023	239.00	OUTSTANDING	ACCOUNTS_PAYA BLE
129852 Check	791262 Blick Art Materials	s 5/25/2023	924.22	OUTSTANDING	ACCOUNTS_PAYA BLE
129853 Check	791693 Ohio BCI & I	5/25/2023	479.00	OUTSTANDING	ACCOUNTS_PAYA BLE
129854 Check	792275 FRANK, ALAN	5/25/2023	1,000.00	OUTSTANDING	ACCOUNTS_PAYA BLE
129855 Check	792286 Britenstine Environmental	5/25/2023	881.20	OUTSTANDING	ACCOUNTS_PAYA BLE

	Dispuisem	one nopor	t-All Checks-2		
Check # Check Type	Vendor # Primary Name	Date	Amount	Reconcile Date Status	Void Date Type
129856 Check	792393 State Security, LLC	5/25/2023	\$ 185.00	OUTSTANDING	ACCOUNTS_PAYA BLE
129857 Check	792443 Batteries Plus	5/25/2023	878.82	OUTSTANDING	ACCOUNTS_PAYA BLE
129858 Check	792640 Beem's BP Distributing, Inc.	5/25/2023	2,004.24	OUTSTANDING	ACCOUNTS_PAYA BLE
129859 Check	792693 General Rosecrans Elem PTO	5/25/2023	256.04	OUTSTANDING	ACCOUNTS_PAYA BLE
129860 Check	792938 Voss Bros. Sales & Rental	5/25/2023	417.46	OUTSTANDING	ACCOUNTS_PAYA BLE
129861 Check	793002 Ace Hardware	5/25/2023	149.65	OUTSTANDING	ACCOUNTS_PAYA BLE
129862 Check	793710 Rush Truck Centers of Ohio, Inc.	5/25/2023	171.06	OUTSTANDING	ACCOUNTS_PAYA BLE
129863 Check	793732 Jet's Pizza	5/25/2023	2,487.00	OUTSTANDING	ACCOUNTS_PAYA BLE
129864 Check	793870 OAPSA	5/25/2023	250.00	OUTSTANDING	ACCOUNTS_PAYA BLE
129865 Check	793894 United Dairy, Inc.	5/25/2023	8,594.92	OUTSTANDING	ACCOUNTS_PAYA BLE
129866 Check	794068 Roger E. Howard	5/25/2023	9,601.67	OUTSTANDING	ACCOUNTS_PAYA BLE
129867 Check	794503 Equiparts Corp	5/25/2023	1,085.74	OUTSTANDING	ACCOUNTS_PAYA BLE
129868 Check	794520 K-12 Business Consulting, Inc.	5/25/2023	290.00	OUTSTANDING	ACCOUNTS_PAYA BLE
129869 Check	794764 Glockner Oil Company	5/25/2023	91.95	OUTSTANDING	ACCOUNTS_PAYA BLE
129870 Check	794982 Cynthia A. Schultz	5/25/2023	5,450.00	OUTSTANDING	ACCOUNTS_PAYA BLE
129871 Check	795010 Yeager, Katie	5/25/2023	121.50	OUTSTANDING	ACCOUNTS_PAYA BLE
129872 Check	795116 R & R Services Plus LLC	5/25/2023	190.00	OUTSTANDING	ACCOUNTS_PAYA BLE
129873 Check	795449 J & J Enterprises- Westerville	5/25/2023	32.66	OUTSTANDING	ACCOUNTS_PAYA BLE
129874 Check	795654 Mark Cantrell Plumbing	5/25/2023	50,580.00	OUTSTANDING	ACCOUNTS_PAYA BLE
129875 Check	795658 Gary L Baumgartner	5/25/2023	80.00	OUTSTANDING	ACCOUNTS_PAYA BLE
129876 Check	795783 Hardwick Tree Care, LLC	5/25/2023	800.00	OUTSTANDING	ACCOUNTS_PAYA BLE
129877 Check	795903 McVay Ventures Inc. dba: Wm Caxton Printing Co.	5/25/2023	588.60	OUTSTANDING	ACCOUNTS_PAYA BLE
129878 Check	991538 TP Mechanical Contractors, Inc.	5/25/2023	2,990.00	OUTSTANDING	ACCOUNTS_PAYA BLE
129879 Check	991547 The K Company,	5/25/2023	3,160.00	OUTSTANDING	ACCOUNTS_PAYA

Check # Check Type	Vendor # Primary Name	Date	Amount Reconci	le Date Status Void	l Date Type
	Inc.				BLE
129880 Check	991560 Generator Systems, LLC	5/25/2023	\$ 1,203.29	OUTSTANDING	ACCOUNTS_PAYA BLE
129881 Check	991601 Huntington Public Capital Corp	5/25/2023	87,815.71	OUTSTANDING	ACCOUNTS_PAYA BLE
129882 Check	991658 Chardon Laboratories, Inc.	5/25/2023	710.00	OUTSTANDING	ACCOUNTS_PAYA BLE
129883 Check	991681 Mason, Caylib	5/25/2023	28.62	OUTSTANDING	ACCOUNTS_PAYA BLE
129884 Check	991725 The Powell Company	5/25/2023	195.58	OUTSTANDING	ACCOUNTS_PAYA BLE
129885 Check	991769 National Automotive Parts Association	5/25/2023	990.71	OUTSTANDING	ACCOUNTS_PAYA BLE
129886 Check	991807 OHGRAD, LLC	5/25/2023	1,250.95	OUTSTANDING	ACCOUNTS_PAYA BLE
129887 Check	991856 Maxim Healthcare Staffing Services Inc.	5/25/2023	4,982.55	OUTSTANDING	ACCOUNTS_PAYA BLE
129888 Check	991921 Horton, Christyne	5/25/2023	495.38	OUTSTANDING	ACCOUNTS_PAYA BLE
129889 Check	991935 Young, Nicole	5/25/2023	58.25	OUTSTANDING	ACCOUNTS_PAYA BLE
129890 Check	991968 Zindler-Mollett, Laura E.	5/25/2023	171.22	OUTSTANDING	ACCOUNTS_PAYA BLE
129891 Check	991982 Hartzler Pianos, LLC	5/25/2023	775.00	OUTSTANDING	ACCOUNTS_PAYA BLE
129892 Check	991983 Provantage LLC	5/25/2023	694.05	OUTSTANDING	ACCOUNTS_PAYA BLE

Grand Total

\$ 6,694,801.38

Page Intentionally Left Blank



COMPARISON OF FISCAL YEAR 2023 YTD APPROPRIATIONS WITH FISCAL YTD ACTUAL -ALL FUNDS (EXCLUDING GENERAL FUND)

AND

INVESTMENT REPORT FOR ALL FUNDS

	BOE Approved Notes Appropriation	Prior FY Encumbrance	FYTD Expendable	FYTD Expenditures	Current Encumbrances	Unencumbered Balance	Unencumbered Percent
001 - GENERAL FUND	48,244,242	675,718	48,919,960	43,242,413	944,783	4,732,764	10%
002 - BOND RETIREMENT	8,935,502	-	8,935,502	8,923,644	127,371	(115,513)	-1%
003 - PERMANENT IMPROVEMENT	2,249,935	824,611	3,074,546	1,522,338	217,698	1,334,510	43%
004 - BUILDING IMPROVEMENT	727,000	5,293,810	6,020,810	3,604,652	2,021,313	394,845	7%
006 - FOOD SERVICE	2,035,120	18,101	2,053,220	1,688,090	163,656	201,473	10%
014 - ROTARY-INTERNAL SERVICES	21,936	-	21,936	5,706	16,120	109	0%
018 - PUBLIC SCHOOL SUPPORT	148,408	5,043	153,451	78,082	27,378	47,991	31%
019 - OTHER GRANT	15,006	-	15,006	4,899	5,637	4,470	30%
022 - DISTRICT AGENCY	231,274	2,149	233,423	169,106	7,635	56,682	24%
070 - CAPITAL PROJECTS	74,000	30,984	104,984	46,663	4,944	53,378	51%
200 - STUDENT MANAGED ACTIVITY	132,749	26,166	158,915	101,149	48,629	9,137	6%
300 - DISTRICT MANAGED STUDENT ACTIVITY	478,581	6,036	484,617	398,689	40,107	45,821	9%
401 - AUXILLIARY SERVICES	559,412	20,972	580,384	364,225	190,126	26,033	4%
451 - DATA COMMUNICATION FUND	12,600	-	12,600	12,600	-	-	0%
467 - STUDENT WELLNESS AND SUCCESS	3,025	-	3,025	2,485	540	(0)	0%
499 - MISCELLANEOUS STATE GRANT FUND	372,457	21,335	393,792	52,667	14,283	326,842	83%
507 - ESSER FUND	2,865,873	-	2,865,873	1,289,029	248,369	1,328,474	0%
516 - IDEA PART-B GRANT	1,290,714	36,770	1,327,484	836,556	42,493	448,436	34%
551 LIMITED ENGLISH PROFICIENCY	10,791	-	10,791	10,791	-	-	0%
572 - TITLE I	178,988	5,983	184,971	182,884	-	2,086	1%
584 - TITLE IV ACADEMIC ENRICHMENT	32,024	-	32,024	13,427	-	18,597	58%
587 - EARLY CHILDHOOD SPECIAL EDUCATION GRANT	26,635	-	26,635	26,592	-	42	0%
590 - TITLE II-A IMPROVING TEACHER QUALITY	139,867	13,782	153,649	72,220	18,098	63,331	41%
599 - MISCELLANEOUS FEDERAL GRANTS							100%
TOTAL ALL FUNDS	20,541,896	6,305,742	26,847,638	19,406,494	3,194,398	4,246,746	16%
# - The accounts have adequate current or anticipated res	68,786,137.97	6,981,460	75,767,598	62,648,907	4,139,181	8,979,510	

- The accounts have adequate current or anticipated resources and appropriation modifications will be made to account for this and other necessary appropriations.

BIG WALNUT LOCAL SCHOOL DISTRICT INVESTMENT PORTFOLIO May 31, 2023

Latitution Institution Institution Institution East Bate			May 31, 20	23				
Eth Dirac Securities. Inc Investments 4) U.S. Treasury Note U.S. Treasurer \$516.621.09 12/15/2021 0.46% 6/30/2024 30 \$669.18 6) U.S. Treasury Note U.S. Treasurer \$520.019.53 12/15/2021 0.81% 6/30/2024 376 \$7.62.29 7) U.S. Treasurer \$531.81.64 12/15/2021 0.81% 6/30/2024 376 \$7.62.29 Fifth Third Investment Total Subtolat \$13.943.013.28 \$7.922 0.81% 6/30/2024 574 \$7.62.29 Provide Transment Craue - Investments \$1.943.013.28 \$7.922 0.81% 6/30/2024 574 \$7.62.99 Provide Motor Credit Certificates of Deposit \$243.756.00 11/23/2022 4.85% 11/25/2024 574 \$7.93.865.17 Toylan Motor Credit Commercial Paper \$290.514.48 91/2/2022 4.07% 6/1/2/2023 7.88.857.17 Toylan Motor Credit Commercial Paper \$387.790.00 91/12.50 7/28/2020 1.11% 11/1/2023 154 \$7.88.57.17 10 Edetal Home Loan Bank U.S	Institution	Instrument Type	Cost Basis			-		
Eth Dirac Securities. Inc Investments 4) U.S. Treasury Note U.S. Treasurer \$516.621.09 12/15/2021 0.46% 6/30/2024 30 \$669.18 6) U.S. Treasury Note U.S. Treasurer \$520.019.53 12/15/2021 0.81% 6/30/2024 376 \$7.62.29 7) U.S. Treasurer \$531.81.64 12/15/2021 0.81% 6/30/2024 376 \$7.62.29 Fifth Third Investment Total Subtolat \$13.943.013.28 \$7.922 0.81% 6/30/2024 574 \$7.62.29 Provide Transment Craue - Investments \$1.943.013.28 \$7.922 0.81% 6/30/2024 574 \$7.62.99 Provide Motor Credit Certificates of Deposit \$243.756.00 11/23/2022 4.85% 11/25/2024 574 \$7.93.865.17 Toylan Motor Credit Commercial Paper \$290.514.48 91/2/2022 4.07% 6/1/2/2023 7.88.857.17 Toylan Motor Credit Commercial Paper \$387.790.00 91/12.50 7/28/2020 1.11% 11/1/2023 154 \$7.88.57.17 10 Edetal Home Loan Bank U.S	INTERIM FUNDS - General Operating F	unds						
4) U.S. Treasury Note U.S. Treasurer \$516,621.09 12/15/2021 0.46% 6/30/2023 30 \$659.18 5) U.S. Treasury Note U.S. Treasurer \$520,019.53 12/15/2021 0.65% 12/15/2021 0.65% 12/15/2021 30 \$57,652.99 7) U.S. Treasury Note U.S. Treasurer \$334,556.25 12/15/2021 0.88% 9/15/2024 473 \$9,193.75 Fifth Third Investment Total Subtatal Androne Investment Total Subtatal City National Bank Certificates of Deposit \$243,756.00 11/23/2022 4.05% 11/25/2023 75 \$8,855.17 Toyoin Motor Credit Commercial Paper \$299,124.18 9712/2022 4.05% 6/12/2023 7 \$8,855.17 Toyoin Motor Credit Commercial Paper \$299,923.17 9702/2022 4.05% 6/12/2023 12 \$12,100.00 Canadia Inp Holding Commercial Paper \$299,923.17 972/2022 4.05% 6/16/2023 16 \$13,007.62 10 Edetal Home Loan Bank U.S. Gov1 Agency Note \$14,404.50 97/20202 4.50%								
5) U.S. Treasury Note U.S. T		_	¢F1((01 00	10/15/0001	0.4/0/	(120 12022	20	¢ (F.O. 1 O
6) U.S. Treasury Note U.S. Treasury Still 16:41 12/15/2021 0.81% 6/30/2024 396 \$7,652.99 7) U.S. Treasury Note U.S. Treasury 1394.556.25 12/15/2021 0.81% 6/30/2024 473 \$9,193.75 Firth Third Investment Total Subtotal 3394.556.25 12/12/2021 4.85% 11/25/2024 544 \$23,654.55 City National Bank Certificates of Deposit \$243,756.00 11/23/2022 4.85% 11/25/2023 7 \$88.851.71 70 yota Motor Credit Commercial Paper \$296,144.83 9712/2022 4.02% 6/12/2023 7 \$88.855.71 10 USA Commercial Paper \$297,111.250 9712/2022 4.05% 6/12/2023 16 \$10,076.29 11 Bethel Locas School Distric Municipal Bond \$150,000.00 6/16/2023 118 \$12/11/2023 164 \$189,863.64 3) Federal Home Ioan Bank U.S. Gov1 Agency Note \$150,000.00 6/12/2021 0.5% 6/12/2023 184 \$858.84 3) Federal Home Ioan Bank U.S. Gov1 Agency Note \$130,000.00 6/28/2021 0.5% 6/28/20224 <td></td> <td></td> <td></td> <td></td> <td></td> <td></td> <td></td> <td></td>								
7) U.S. Treasury Note U.S. Treasurer \$394,556,25 12/15/2021 0.88% 9/15/2024 473 \$9,193,75 Fifth Third investment Total Subtotal 51,443,013,28 5248,751.00 12/25/2021 4.89% 11/25/2024 544 \$523,654,55 City National Bank Certificates of Deposit \$248,751.00 12/29/2022 4.40% 12/30/2024 579 \$19,173.00 JP Morgan Commercial Paper \$290,112.50 9/12/2022 4.00% 6/12/2023 7 \$8,885.17 To USA Commercial Paper \$299,112.50 9/12/2022 4.00% 6/12/2023 12 \$12,210.00 Canadian imp Holding Commercial Paper \$299,717.19 9/20/2022 4.50% 6/17/2023 12 \$12,210.00 S1 Federal Home Loan Bank U.S. Gov't Agenny Note \$150,000.00 6/28/2021 0.40% 6/28/2024 443 \$27,826.55 \$13,4145.50 \$27,826.59 \$13,4145.50 \$30,702.25 \$53 \$13,433.75 Federal Home Loan Bank U.S. Gov't Agenny Note \$13,404.65 \$30,000.00 \$72,827.021 0.40% \$72,827.02 \$27,826.43								
Fifth Third Investment Total Subtotal \$1,943.013.28 BedTree Investment Group - Investments City National Bank Certificates of Deposit \$243.756.00 \$11/23/2022 4.85% \$11/25/2024 544 \$\$23.654.55 Univest Bank & Trust Co Certificates of Deposit \$243.756.00 \$11/23/2022 4.85% \$12/30/2024 579 \$151,013.00 JP Morgan Commercial Paper \$299,114.50 9/12/2022 4.05% 6/17/2023 7 \$88.865.17 To USA Commercial Paper \$299,112.50 9/12/2022 4.05% 6/16/2023 16 \$10.076.29 1) Bitch Local School District Municipal Bond \$217,154.25 77/28/2020 1.11 \$11/22023 144 \$388.848 3) Federal Home Loan Bank U.S. Gov't Agenry Note \$150.000.00 \$7/28/2021 0.45% \$27/2023 583 \$1.433.75 Federal Home Loan Bank U.S. Gov't Agenry Note \$213.046.50 9/30/2022 4.75% 3/30/2023 583 \$1.433.75 Federal Home Loan Bank U.S. Gov't Agenry Note \$230.000.00 3/30/2023 </td <td></td> <td></td> <td></td> <td></td> <td></td> <td></td> <td></td> <td></td>								
RedTree Investment Group - Investments City National Bank Certificates of Deposit \$243,756.00 11/23/2022 4.85% 11/25/2024 544 \$23,654.55 Univest Bank & Tust Co Certificates of Deposit \$248,751.00 12/29/2022 4.00% 12/30/2024 579 \$19,173.00 JP Morgan Commercial Paper \$296,114.81 9/12/2022 4.00% 6/9/2023 9 \$8,885.17 Toyota Motor Credit Commercial Paper \$299,112.50 9/12/2022 4.00% 6/9/2023 16 \$10.076.29 2) City of Faview Park Municipal Bond \$217,154.25 7/28/2020 1.11% 11/1/1/2023 16 \$10.076.29 2) City of Faview Park Municipal Bond \$217,154.25 7/28/2020 1.11% 11/1/1/2023 16 \$10.076.29 2) City of Faview Park Municipal Bond \$217,154.25 7/28/2024 394 \$13.905.00 4) Federal Home Loan Bank U.S. Gov't Agency Note \$130,000.00 6/28/2021 0.54% 8/26/2021 454% \$22,124.02 29 \$20	7) U.S. Treasury Note	U.S. Treasurer	\$394,556.25	12/15/2021	0.88%	9/15/2024	4/3	\$9,193.75
City National Bank Certificates of Deposit \$243,756.00 11/23/2022 4.85% 11/25/2024 544 \$23,654,55 Univest Bank & Trust Co Certificates of Deposit \$248,751.00 12/29/2022 4.07% 6/7/2023 7 \$88,855.17 Toyota Motor Credit Commercial Paper \$296,144.83 9/12/2022 4.07% 6/9/2023 9 \$8,885.17 Toyota Motor Credit Commercial Paper \$299,112.50 9/12/2022 4.07% 6/9/2023 16 \$10,076.29 1) Bethel Local School District Municipal Bond \$217,154.25 7/28/2020 1.11% 11/1/1/2023 154 \$7,845.75 2) City of Faview Park Municipal Bond \$217,154.25 7/28/2020 1.11% 11/1/1/2023 154 \$7,845.75 3) Federal Home Loan Bank U.S. Govit Agency Note \$150,000.00 6/28/2021 0.40% 6/28/2024 394 \$1,095.00 4) Federal Home Loan Bank U.S. Govit Agency Note \$130,000.00 3/26/2021 0.40% 6/28/2024 289 \$9,025.00 4) Federal Home L	Fifth Third Investment Total Subt	otal	\$1,943,013.28					
Univest Bank & Trust Co PMorgan Certificates of Deposit Commercial Paper \$248,751.00 12/29/2022 4.00% 12/30/2024 579 \$19,173.00 JP Morgan Commercial Paper \$296,144.83 9/12/2022 4.02% 6/17/2023 7 \$8,855.17 Toytot Motor Credit Commercial Paper \$297,112.50 9/12/2022 4.02% 6/17/2023 12 \$12,121.000 Canadian Imp Holding Commercial Paper \$299,237.11 9/20222 4.50% 6/17/2023 16 \$10,076.29 1) Bethel Local School District Municipal Bond \$217,154.25 7/12/021 0.35% 12/1/2023 184 \$858.84 3) Federal Home Loan Bank U.S. Govt Agency Note \$260,000.00 6/2/2021 0.40% 6/2/2024 394 \$1,095.00 Federal Home Loan Bank U.S. Govt Agency Note \$260,000.00 8/2/6/2021 0.40% 6/2/2022 4.25% 9/30/2025 853 \$14,343.75 Federal Home Loan Bank U.S. Govt Agency Note \$250,000.00 1/2/2/2023 4.75% 3/8/2024 282 \$9,025.	RedTree Investment Group - Investmen	<u>its</u>						
JP Morgan Commercial Paper \$296,144.83 9/12/2022 4.02% 6/17/2023 7 \$8,857,17 Toyota Motor Credit Commercial Paper \$291,112.50 9/12/2022 4.02% 6/12/2023 9 \$8,887,50 To USA Commercial Paper \$299,923.71 9/12/2022 4.02% 6/12/2023 116 \$10,076,29 1) Bethe Local School District Municipal Bond \$217,154,25 7/26/2020 1.11% 11/1/1/2023 154 \$7,885,75 2) City of Farview Park Municipal Bond \$165,000.00 7/1/2021 0.35% 12/1/2023 184 \$858.84 3) Federal Home Loan Bank U.S. Gov1 Agency Note \$150,000.00 6/28/2021 0.40% 6/28/2021 0.40% 6/28/2021 4.5% 9/30/2025 853 \$14,33,75 Federal Home Loan Bank U.S. Gov1 Agency Note \$140,466.50 9/30/2022 4.25% 9/30/2024 240 \$12,361,11 Federal Home Loan Bank U.S. Gov1 Agency Note \$250,000 1/26/2023 5.00% 3/22/2024 240 \$3,875.00	City National Bank	Certificates of Deposit	\$243,756.00	11/23/2022	4.85%	11/25/2024	544	\$23,654.55
Toyota Notor Commercial Paper \$291,112.50 9/12/202 4.0% 6/9/2023 9 \$8.887.50 TD USA Commercial Paper \$387,790.00 9/15/2022 4.20% 6/12/2023 12 \$12,210.00 Canadian Imp Holding Commercial Paper \$299,923.71 9/20/2022 4.50% 6/16/2023 16 \$10,076.29 1) Bethel Local School District Municipal Bond \$217,154.25 7/28/2021 0.11% 11/1/2023 154 \$57,845.75 2) City of Farview Park Municipal Bond \$165,000.00 6/28/2021 0.40% 6/28/2024 453 \$52,782.00 4) Federal Home Loan Bank U.S. Gov't Agency Note \$189,910.70 1/26/2023 4.75% 3/8/2024 262 \$9,025.00 Federal Home Loan Bank U.S. Gov't Agency Note \$189,910.70 1/26/2023 4.75% 3/8/2024 282 \$9,025.00 Federal Home Loan Bank U.S. Gov't Agency Note \$330,000.00 3/30/2023 5.00% 1/26/2024 240 \$12,361.11 Federal Home Loan Bank	Univest Bank & Trust Co	Certificates of Deposit	\$248,751.00	12/29/2022	4.40%	12/30/2024	579	\$19,173.00
TD USA Commercial Paper \$387,790.00 9/15/2022 4.20% 6/12/2023 12 \$12,210.00 Canadian Imp Holding Commercial Paper \$299,923.71 9/20/2022 4.50% 6/16/2023 16 \$10,076.29 1) Bethel Local School District Municipal Bond \$217,154.25 7/28/2020 1.11% 11/1/2023 154 \$7,845.75 2) City of Farview Park Municipal Bond \$217,154.25 7/28/2021 0.40% 6/28/2021 0.55% 12/1/2023 184 \$888.84 3) Federal Home Loan Bank U.S. Gov't Agency Note \$130,000.00 8/26/2021 0.54% 8/26/2024 453 \$2,782.00 Federal Home Loan Bank U.S. Gov't Agency Note \$134,046.50 9/30/2022 4,27% 9/30/2024 220 \$9,025.00 Federal Home Loan Bank U.S. Gov't Agency Note \$250,000.00 1/30/2023 5.00% 1/26/2024 240 \$12,361.11 Federal Home Loan Bank U.S. Gov't Agency Note \$249,763.30 3/30/2023 6.00% 3/30/2025 669 \$39,600.00	JP Morgan		\$296,144.83	9/12/2022	4.02%	6/7/2023	7	\$8,855.17
Canadian Imp Holding Commercial Paper \$299,923.71 9/20/2022 4.50% 6/16/2023 16 \$10,076.29 1) Bethel Local School District Municipal Bond \$165,000.00 7/1/2021 0.3% 12/1/172023 154 \$7,845.75 2) City of Farview Park Municipal Bond \$166,000.00 6/28/2021 0.40% 6/28/2024 433 \$88.84 3) Federal Home Loan Bank U.S. Gov't Agency Note \$150,000.00 6/28/2021 0.40% 6/28/2024 453 \$27,820.00 4) Federal Home Loan Bank U.S. Gov't Agency Note \$134,046.50 9/30/2023 4.75% 3/3/2024 422 \$9,276.43 Federal Home Loan Bank U.S. Gov't Agency Note \$134,046.50 9/30/2023 5.0% 3/3/2024 282 \$9,276.43 Federal Home Loan Bank U.S. Gov't Agency Note \$330,000.00 3/30/2023 6.0% 3/30/2025 669 \$39,600.00 1) U.S. Treasury Note U.S. Treasurer \$498,750.00 1/23/2021 0.63% 11/30/2023 183 \$3,750.00 1) U.S. Treasury Not	Toyota Motor Credit	Commercial Paper	\$291,112.50	9/12/2022	4.07%	6/9/2023	9	\$8,887.50
1) Bethel Local School District Municipal Bond \$217,154.25 7/28/2020 1.11% 11/1/2023 154 \$7,845.75 2) City of Farview Park Municipal Bond \$165,000.00 7/1/2021 0.35% 12/1/2023 184 \$\$88.84 3) Federal Home Loan Bank U.S. Gov't Agency Note \$\$260,000.00 8/26/2021 0.54% 8/26/2024 453 \$\$2,782.00 Federal Home Loan Bank U.S. Gov't Agency Note \$\$134,046.50 9/30/2022 425% 9/30/2025 853 \$\$14,343.75 Federal Home Loan Bank U.S. Gov't Agency Note \$\$250,000.00 1/26/2023 4.75% 3/4/2024 240 \$\$12,361.11 Federal Home Loan Bank U.S. Gov't Agency Note \$\$250,000.00 1/30/2023 5.00% 1/26/2024 240 \$\$12,361.11 Federal Home Loan Bank U.S. Gov't Agency Note \$\$250,000.00 1/30/2023 3.00% 6/3/3/2026 1034 \$\$4,875.00 1) U.S. Treasury Note U.S. Gov't Agency Note \$\$298,137.00 3/30/2021 0.06% \$3/30/2026 1034 \$\$34,875.00 2) U.S. Treasury Note U.S. Treasurer \$\$497,792.97 12/6/2021 <td>TD USA</td> <td>Commercial Paper</td> <td>\$387,790.00</td> <td>9/15/2022</td> <td>4.20%</td> <td>6/12/2023</td> <td>12</td> <td>\$12,210.00</td>	TD USA	Commercial Paper	\$387,790.00	9/15/2022	4.20%	6/12/2023	12	\$12,210.00
2) City of Farview Park Municipal Bond \$165,000.00 7/1/2021 0.35% 12/1/2023 184 \$858.84 3) Federal Home Loan Bank U.S. Gov't Agency Note \$150,000.00 6/28/2021 0.40% 6/28/2024 394 \$1,095.00 4) Federal Home Loan Bank U.S. Gov't Agency Note \$134,046.50 9/30/2022 4.25% 9/30/2025 853 \$14,343.75 Federal Home Loan Bank U.S. Gov't Agency Note \$138,910.70 1/26/2024 4.75% 3/8/2024 242 \$9,025.00 Federal Home Loan Bank U.S. Gov't Agency Note \$189,910.70 1/30/2023 5.00% 1/26/2024 240 \$12,361.11 Federal Home Loan Bank U.S. Gov't Agency Note \$495,723.57 1/31/2023 4.78% 6/21/2023 21 \$9,276.43 Federal Home Loan Bank U.S. Gov't Agency Note \$330,000.00 3/30/2023 8.08% \$134,875.00 1) U.S. Treasury Note U.S. Treasurer \$249,658.20 6/30/2021 0.43% \$14,875.00 2) U.S. Treasury Note U.S. Treasurer \$496,757.81 12/15/2021 0.61% 9/30/2023 122 \$1,875.00 <tr< td=""><td>Canadian Imp Holding</td><td>Commercial Paper</td><td>\$299,923.71</td><td>9/20/2022</td><td>4.50%</td><td>6/16/2023</td><td>16</td><td>\$10,076.29</td></tr<>	Canadian Imp Holding	Commercial Paper	\$299,923.71	9/20/2022	4.50%	6/16/2023	16	\$10,076.29
3) Federal Home Loan Bank U.S. Gov't Agency Note \$150,000.00 6/28/2021 0.40% 6/28/2024 394 \$1,095.00 4) Federal Home Loan Bank U.S. Gov't Agency Note \$260,000.00 8/26/2021 0.54% 8/26/2024 453 \$2,782.00 Federal Home Loan Bank U.S. Gov't Agency Note \$134,046.50 9/30/2023 4.25% 9/30/2024 282 \$9,025.00 Federal Home Loan Bank U.S. Gov't Agency Note \$250,000.00 1/30/2023 5.00% 1/26/2024 240 \$12,351.11 Federal Home Loan Bank U.S. Gov't Agency Note \$250,000.00 1/30/2023 6.00% 3/30/2023 6.00% 3/30/2023 6.00% 3/30/2023 6.00% 3/30/2025 669 \$39,600.00 1) U.S. Treasury Note U.S. Gov't Agency Note \$229,413.700 3/30/2023 6.00% 3/30/2023 1.042% 4/15/2024 320 \$1,875.00 1) U.S. Treasury Note U.S. Treasurer \$498,750.00 12/3/2021 0.63% 11/30/2023 153 \$2,812.50 1) U.S. Treasury Note U.S. Treasurer \$497,792.97 12/6/2021 0.61% 9/30/2023 510% </td <td>1) Bethel Local School District</td> <td>Municipal Bond</td> <td>\$217,154.25</td> <td>7/28/2020</td> <td>1.11%</td> <td>11/1/2023</td> <td>154</td> <td>\$7,845.75</td>	1) Bethel Local School District	Municipal Bond	\$217,154.25	7/28/2020	1.11%	11/1/2023	154	\$7,845.75
4) Federal Home Loan Bank U.S. Gov't Agency Note \$260,000.00 8/26/2021 0.54% 8/26/2024 453 \$2,782.00 Federal Home Loan Bank U.S. Gov't Agency Note \$134,046.50 9/30/2022 4.25% 9/30/2024 282 \$9,025.00 Federal Home Loan Bank U.S. Gov't Agency Note \$189,910.70 1/26/2023 5.0% 1/26/2024 240 \$12,361.11 Federal Home Loan Bank U.S. Gov't Agency Note \$250,000.00 1/30/2023 5.0% 1/26/2024 240 \$12,361.11 Federal Home Loan Bank U.S. Gov't Agency Note \$298,137.00 3/30/2023 6.00% 3/30/2025 669 \$39,600.00 1) U.S. Treasury Note U.S. Treasurer \$249,658.20 6/30/2021 0.42% 4/15/2024 320 \$1,875.00 2) U.S. Treasury Note U.S. Treasurer \$449,750.00 1/2/2/2021 0.63% 1/0/31/2023 183 \$3,75.00 3) U.S. Treasury Note U.S. Treasurer \$449,757.81 12/15/2021 0.61% 1/0/31/2023 122 \$18,458.40 1) U.S. Treasury Note U.S. Treasurer Bill \$716,541.60 3/9/2023 5.00%	2) City of Farview Park	Municipal Bond	\$165,000.00	7/1/2021	0.35%	12/1/2023	184	\$858.84
Federal Home Loan Bank U.S. Gov't Agency Note \$134,046.50 9/30/2022 4.25% 9/30/2025 853 \$14,343.75 Federal Home Loan Bank U.S. Gov't Agency Note \$189,910.70 1/26/2023 5.00% 1/26/2024 242 242 \$12,2025.00 Federal Home Loan Bank U.S. Gov't Agency Note \$250,000.00 1/30/2023 4.75% 3/8/2024 240 \$12,343.15 Federal Home Loan Bank U.S. Gov't Agency Note \$249,5723.57 1/31/2023 4.78% 6/21/2023 21 \$9,276.43 Federal Home Loan Bank U.S. Gov't Agency Note \$330,000.00 3/30/2023 3.08% 3/30/2026 609 \$39,600.00 1) U.S. Treasury Note U.S. Treasurer \$249,658.20 6/30/2021 0.42% 4/15/2024 320 \$1,875.00 2) U.S. Treasury Note U.S. Treasurer \$498,750.00 12/3/2021 0.61% 10/31/2023 183 \$2,212.50 U.S. Treasury Note U.S. Treasurer Bill \$716,541.60 3/9/2023 5.10% 9/71/2023 9 \$18,458.40 1) U.S. Treasury Note U.S. Treasurer Bill \$406,757.81 12/15/2021 <	3) Federal Home Loan Bank	U.S. Gov't Agency Note	\$150,000.00	6/28/2021	0.40%	6/28/2024	394	\$1,095.00
Federal Home Loan Bank U.S. Gov't Agency Note \$189,910.70 1/26/2023 4.75% 3/8/2024 282 \$9,025.00 Federal Home Loan Bank U.S. Gov't Agency Note \$250,000.00 1/30/2023 5.00% 1/26/2024 240 \$12,361.11 Federal Home Loan Bank U.S. Gov't Agency Note \$330,000.00 3/30/2023 6.00% 3/30/2025 669 \$39,600.00 Federal Home Loan Bank U.S. Gov't Agency Note \$299,137.00 3/30/2023 3.88% 3/30/2026 1034 \$34,875.00 1) U.S. Treasury Note U.S. Treasurer \$249,658.20 6/30/2021 0.42% 4/15/2024 320 \$1,875.00 2) U.S. Treasury Note U.S. Treasurer \$499,759.00 12/3/2021 0.61% 10/31/2023 183 \$3,750.00 3) U.S. Treasury Note U.S. Treasurer \$496,757.81 12/15/2021 0.61% 9/30/2023 12/3 \$2,812.50 U.S. Treasury Note U.S. Treasurer \$496,757.81 12/15/2021 0.61% 9/30/2023 12/2 \$1,875.00 1) U.S. Treasury Note U.S. Treasurer \$496,757.81 12/15/2021 0.61% 9/30/2023	4) Federal Home Loan Bank	U.S. Gov't Agency Note	\$260,000.00	8/26/2021	0.54%	8/26/2024	453	\$2,782.00
Federal Home Loan Bank U.S. Gov't Agency Note \$189,910.70 1/26/2023 4.75% 3/8/2024 282 \$9,025.00 Federal Home Loan Bank U.S. Gov't Agency Note \$250,000.00 1/30/2023 5.00% 1/26/2024 240 \$12,361.11 Federal Home Loan Bank U.S. Gov't Agency Note \$330,000.00 3/30/2023 6.00% 3/30/2025 669 \$39,600.00 Federal Home Loan Bank U.S. Gov't Agency Note \$299,137.00 3/30/2023 3.88% 3/30/2026 1034 \$34,875.00 1) U.S. Treasury Note U.S. Treasurer \$249,658.20 6/30/2021 0.42% 4/15/2024 320 \$1,875.00 2) U.S. Treasury Note U.S. Treasurer \$499,759.00 12/3/2021 0.61% 10/31/2023 183 \$3,750.00 3) U.S. Treasury Note U.S. Treasurer \$496,757.81 12/15/2021 0.61% 9/30/2023 12/3 \$2,812.50 U.S. Treasury Note U.S. Treasurer \$496,757.81 12/15/2021 0.61% 9/30/2023 12/2 \$1,875.00 1) U.S. Treasury Note U.S. Treasurer \$496,757.81 12/15/2021 0.61% 9/30/2023	Federal Home Loan Bank	U.S. Gov't Agency Note	\$134,046.50	9/30/2022	4.25%	9/30/2025	853	\$14,343.75
Federal Home Loan Bank U.S. Gov't Agency Note \$\$250,000.00 1/30/2023 5.00% 1/26/2024 240 \$\$12,361.11 Federal Home Loan Bank U.S. Gov't Agency Note \$495,723.57 1/31/2023 4.78% 6/21/2023 21 \$9,276.43 Federal Home Loan Bank U.S. Gov't Agency Note \$298,137.00 3/30/2023 8.08% 3/30/2026 669 \$39,600.00 1) U.S. Treasury Note U.S. Treasurer \$249,658.20 6/30/2021 0.42% 4/15/2024 320 \$1,875.00 2) U.S. Treasury Note U.S. Treasurer \$498,750.00 12/3/2021 0.63% 11/30/2023 183 \$3,750.00 3) U.S. Treasury Note U.S. Treasurer \$496,757.81 12/16/2021 0.61% 10/31/2023 153 \$2,812.50 U.S. Treasury Note U.S. Treasurer Bill \$716,651.40 3/9/2023 5.10% 9/7/2023 99 \$18,458.40 1) U.S. Treasury Note U.S. Treasurer Bill \$716,6950.64 \$6,716.950.64 \$6,716.950.64 \$12/31/2023 0.06% 6/1/2023 1 \$0.19 2) Federated Govt Obligations Is Money Market \$1,691,419.36	Federal Home Loan Bank		\$189,910.70	1/26/2023	4.75%	3/8/2024	282	
Federal Home Loan Bank U.S. Gov't Agency Note \$495,723.57 1/31/2023 4.78% 6/21/2023 21 \$9,276.43 Federal Home Loan Bank U.S. Gov't Agency Note \$330,000.00 3/30/2023 6.00% 3/30/2025 669 \$39,600.00 1) U.S. Treasury Note U.S. Treasurer \$298,137.00 3/30/2021 0.42% 4/15/2024 320 318,875.00 2) U.S. Treasury Note U.S. Treasurer \$498,750.00 12/3/2021 0.63% 11/30/2023 183 \$3,750.00 3) U.S. Treasury Note U.S. Treasurer \$497,779.27 12/6/2021 0.61% 10/31/2023 153 \$2,812.50 U.S. Treasury Note U.S. Treasurer \$496,757.81 12/15/2021 0.61% 9/30/2023 122 \$1,875.00 1) U.S. Treasury Note U.S. Treasurer \$496,757.81 12/15/2021 0.61% 9/30/2023 122 \$1,875.00 1) U.S. Treasury Note U.S. Treasurer \$496,757.81 12/15/2021 0.61% 9/30/2023 122 \$1,875.00 1) First Commonwealth Bank Checking - SM \$114,246.28 \$731/2023 0.06% 6/1/2023 1<	Federal Home Loan Bank		\$250,000.00	1/30/2023	5.00%	1/26/2024	240	\$12,361.11
Federal Home Loan Bank U.S. Gov't Agency Note \$330,000.0 3/30/2023 6.00% 3/30/2025 669 \$39,600.00 Federal Home Loan Bank U.S. Gov't Agency Note \$298,137.00 3/30/2023 3.88% 3/30/2026 1034 \$\$34,875.00 1) U.S. Treasury Note U.S. Treasurer \$\$249,658.20 6/30/2021 0.42% 4/15/2024 320 \$\$1,875.00 2) U.S. Treasury Note U.S. Treasurer \$\$496,757.00 12/3/2021 0.61% 10/31/2023 183 \$\$3,750.00 3) U.S. Treasury Note U.S. Treasurer \$\$497,792.97 12/6/2021 0.61% 10/31/2023 123 \$\$2,812.50 U.S. Treasury Note U.S. Treasurer \$\$496,757.81 12/15/2021 0.61% 9/30/2023 122 \$\$1,875.00 1) U.S. Treasury Note U.S. Treasurer \$\$496,757.81 12/15/2021 0.61% 9/30/2023 122 \$\$1,875.00 3) First Accounts Money Market \$\$1,691,419.36 \$\$/31/2023 0.06% 6/1/2023 1 \$\$0.19 2) Federated Govt Obligations Is Money Market \$\$1,0159,047.55 \$\$/31/2023 2.10% 6/1/2023	Federal Home Loan Bank	3						
Federal Home Loan Bank U.S. Gov't Agency Note \$298,137.00 3/30/2023 3.88% 3/30/2026 1034 \$34,875.00 1) U.S. Treasury Note U.S. Treasurer \$249,658.20 6/30/2021 0.42% 4/15/2024 320 \$1,875.00 2) U.S. Treasury Note U.S. Treasurer \$498,750.00 12/3/2021 0.63% 11/30/2023 183 \$3,750.00 3) U.S. Treasury Note U.S. Treasurer \$497,792.97 12/6/2021 0.61% 10/31/2023 153 \$2,812.50 U.S. Treasury Note U.S. Treasurer Bill \$71,6541.60 3/9/2023 5.10% 9/1/2023 122 \$1,875.00 1) U.S. Treasury Note U.S. Treasurer \$496,757.81 12/15/2021 0.61% 9/30/2023 122 \$1,875.00 1) U.S. Treasury Note U.S. Treasurer \$496,757.81 12/15/2021 0.61% 9/30/2023 122 \$1,875.00 1) First Commonwealth Bank Checking - SM \$114,246.28 \$/31/2023 2.10% 6/1/2023 1 \$0.19 2) Federated Govt Obligations Is Money Market \$31,086.94 \$/31/2023 2.10% 6/1/2023 1	Federal Home Loan Bank			3/30/2023				
1) U.S. Treasury Note U.S. Treasurer \$249,658.20 6/30/2021 0.42% 4/15/2024 320 \$1,875.00 2) U.S. Treasury Note U.S. Treasurer \$498,750.00 12/3/2021 0.63% 11/30/2023 183 \$3,750.00 3) U.S. Treasury Note U.S. Treasurer \$497,792.97 12/6/2021 0.61% 10/31/2023 153 \$2,812.50 U.S. Treasury Note U.S. Treasurer Bill \$716,541.60 3/9/2023 5.10% 9/7/2023 99 \$18,458.40 1) U.S. Treasury Note U.S. Treasurer \$496,757.81 12/15/2021 0.61% 9/30/2023 122 \$1,875.00 Government Debt - Federal Agency Subtotal \$6,716,950.64 0.61% 9/30/2023 1 \$0.19 2) Federated Govt Obligations Is Money Market \$1,691,419.36 5/31/2023 2.10% 6/1/2023 1 \$97.31 3) First American Obligations Fund Money Market \$10,159,047.55 5/31/2023 2.10% 6/1/2023 1 \$634.59 Cash Account Subtotal \$12,335,800.13 \$12,335,800.13 \$20,995,764.05 \$5/31/2023 0.02% 6/1/2023 1 <t< td=""><td>Federal Home Loan Bank</td><td></td><td></td><td></td><td></td><td></td><td></td><td></td></t<>	Federal Home Loan Bank							
2) U.S. Treasury Note U.S. Treasurer \$498,750.00 12/3/2021 0.63% 11/30/2023 183 \$3,750.00 3) U.S. Treasury Note U.S. Treasurer \$497,792.97 12/6/2021 0.61% 10/31/2023 153 \$2,812.50 U.S. Treasury Note U.S. Treasurer Bill \$716,541.60 3/9/2023 5.10% 9/7/2023 99 \$18,458.40 1) U.S. Treasury Note U.S. Treasurer \$496,757.81 12/15/2021 0.61% 9/30/2023 122 \$1,875.00 Government Debt - Federal Agency Subtotal \$6,716,950.64 \$6,716,950.64 \$731/2023 0.06% 6/1/2023 1 \$0.19 2) Federated Govt Obligations Is Money Market \$1,691,419.36 5/31/2023 2.10% 6/1/2023 1 \$0.19 3) First American Obligations Fund Money Market \$371,086.94 5/31/2023 2.10% 6/1/2023 1 \$21.35 4) Star Ohio - General Money Market \$10,159,047.55 5/31/2023 2.28% 6/1/2023 1 \$634.59 Cash Account Subtotal \$20,995,764.05 \$10,159,047.55 5/31/2023 0.02% 6/1/2023 1	1) U.S. Treasury Note			6/30/2021				
3) U.S. Treasury Note U.S. Treasurer \$497,792.97 12/6/2021 0.61% 10/31/2023 153 \$2,812.50 U.S. Treasury Note U.S. Treasurer Bill \$716,541.60 3/9/2023 5.10% 9/7/2023 99 \$18,458.40 1) U.S. Treasury Note U.S. Treasurer \$496,757.81 12/15/2021 0.61% 9/30/2023 122 \$1,875.00 Government Debt - Federal Agency Subtotal ***********************************		U.S. Treasurer						
U.S. Treasury Note U.S. Treasurer \$716,541.60 3/9/2023 5.10% 9/7/2023 99 \$18,458.40 1) U.S. Treasury Note U.S. Treasurer \$496,757.81 12/15/2021 0.61% 9/30/2023 122 \$1,875.00 Government Debt - Federal Agency Subtotal 1) First Commonwealth Bank Checking - SM \$114,246.28 5/31/2023 0.06% 6/1/2023 1 \$0.19 2) Federated Govt Obligations Is Money Market \$1371,086.94 5/31/2023 2.10% 6/1/2023 1 \$97.31 3) First American Obligations Fund Money Market \$10,159,047.55 5/31/2023 2.10% 6/1/2023 1 \$21.35 4) Star Ohio - General Money Market \$10,159,047.55 5/31/2023 2.28% 6/1/2023 1 \$634.59 Cash Account Subtotal \$20,995,764.05 \$12,335,800.13 \$20,995,764.05 5/31/2023 0.02% 6/1/2023 1 \$8.91 2) First Commonwealth Bank Checking - General \$16,260,143.64 \$/31/2023 0.02% 6/1/2023 1 \$8.91 2) First Commonwealth Bank Checking - General		U.S. Treasurer		12/6/2021	0.61%			
1) U.S. Treasury Note U.S. Treasurer \$496,757.81 12/15/2021 0.61% 9/30/2023 122 \$1,875.00 Government Debt - Federal Agency Subtotal Shore Checking - SM \$114,246.28 5/31/2023 0.06% 6/1/2023 1 \$0.19 2) Federated Govt Obligations Is Money Market \$1,691,419.36 5/31/2023 2.10% 6/1/2023 1 \$97.31 3) First American Obligations Fund Money Market \$371,086.94 \$/31/2023 2.10% 6/1/2023 1 \$21.35 4) Star Ohio - General Money Market \$10,159,047.55 \$/31/2023 2.28% 6/1/2023 1 \$634.59 Cash Account Subtotal Total Interim Funds 4) Star Ohio - General Operating Funds \$12,335,800.13 \$20,995,764.05 \$/31/2023 0.02% 6/1/2023 1 \$634.59 Total Interim Funds 1) First Commonwealth Bank Checking - General \$16,260,143.64 \$/31/2023 0.02% 6/1/2023 1 \$8.91 2) First Commonwealth Bank Checking - Payroll \$16,265,865.79 \$/31/2023 <td< td=""><td></td><td></td><td></td><td></td><td></td><td></td><td></td><td></td></td<>								
Government Debt - Federal Agency Subtotal \$6,716,950.64 Cash Accounts \$114,246.28 \$/31/2023 0.06% 6/1/2023 1 \$0.19 2) Federated Govt Obligations Is Money Market \$1,691,419.36 \$/31/2023 2.10% 6/1/2023 1 \$97.31 3) First American Obligations Fund Money Market \$371,086.94 \$/31/2023 2.10% 6/1/2023 1 \$97.31 4) Star Ohio - General Money Market \$10,159,047.55 \$/31/2023 2.10% 6/1/2023 1 \$21.35 6 Account Subtotal \$12,335,800.13 \$21.35 \$/31/2023 2.28% 6/1/2023 1 \$634.59 Cash Account Subtotal \$20,995,764.05 \$/31/2023 0.02% 6/1/2023 1 \$634.59 1) First Commonwealth Bank Checking - General \$16,260,143.64 \$/31/2023 0.02% 6/1/2023 1 \$8.91 2) First Commonwealth Bank Checking - Payroll \$16,265,865.79 \$/31/2023 0.00% 6/1/2023 1 \$0.00 \$16,265,865.79 \$16,265,	-							
1) First Commonwealth Bank Checking - SM \$114,246.28 5/31/2023 0.06% 6/1/2023 1 \$0.19 2) Federated Govt Obligations Is Money Market \$1,691,419.36 5/31/2023 2.10% 6/1/2023 1 \$97.31 3) First American Obligations Fund Money Market \$371,086.94 5/31/2023 2.10% 6/1/2023 1 \$21.35 4) Star Ohio - General Money Market \$10,159,047.55 5/31/2023 2.28% 6/1/2023 1 \$634.59 Cash Account Subtotal \$12,335,800.13 \$20,995,764.05 \$731/2023 0.02% 6/1/2023 1 \$8.91 1) First Commonwealth Bank Checking - General \$16,260,143.64 \$/31/2023 0.02% 6/1/2023 1 \$8.91 2) First Commonwealth Bank Checking - Payroll \$16,265,865.79 \$/31/2023 0.02% 6/1/2023 1 \$8.91 2) First Commonwealth Bank Checking - Payroll \$16,265,865.79 \$/31/2023 0.00% 6/1/2023 1 \$0.00 Total Active Funds \$16,265,865.79	-							
1) First Commonwealth Bank Checking - SM \$114,246.28 5/31/2023 0.06% 6/1/2023 1 \$0.19 2) Federated Govt Obligations Is Money Market \$1,691,419.36 5/31/2023 2.10% 6/1/2023 1 \$97.31 3) First American Obligations Fund Money Market \$371,086.94 5/31/2023 2.10% 6/1/2023 1 \$21.35 4) Star Ohio - General Money Market \$10,159,047.55 5/31/2023 2.28% 6/1/2023 1 \$634.59 Cash Account Subtotal \$12,335,800.13 \$20,995,764.05 \$731/2023 0.02% 6/1/2023 1 \$8.91 1) First Commonwealth Bank Checking - General \$16,260,143.64 \$/31/2023 0.02% 6/1/2023 1 \$8.91 2) First Commonwealth Bank Checking - Payroll \$16,265,865.79 \$/31/2023 0.02% 6/1/2023 1 \$8.91 2) First Commonwealth Bank Checking - Payroll \$16,265,865.79 \$/31/2023 0.00% 6/1/2023 1 \$0.00 Total Active Funds \$16,265,865.79	Cash Accounts							
2) Federated Govt Obligations Is Money Market \$1,691,419.36 5/31/2023 2.10% 6/1/2023 1 \$97.31 3) First American Obligations Fund Money Market \$371,086.94 \$/31/2023 2.10% 6/1/2023 1 \$21.35 4) Star Ohio - General Money Market \$10,159,047.55 \$/31/2023 2.28% 6/1/2023 1 \$634.59 Cash Account Subtotal \$12,335,800.13 \$20,995,764.05 \$/31/2023 0.02% 6/1/2023 1 \$634.59 ACTIVE FUNDS - General Operating Funds \$20,995,764.05 \$/31/2023 0.02% 6/1/2023 1 \$8.91 1) First Commonwealth Bank Checking - General \$16,260,143.64 \$/31/2023 0.02% 6/1/2023 1 \$8.91 2) First Commonwealth Bank Checking - Payroll \$16,265,865.79 \$/31/2023 0.00% 6/1/2023 1 \$0.00 Total Active Funds \$16,265,865.79 \$16,265,865.79 \$/31/2023 0.00% 6/1/2023 1 \$0.00		Checking - SM	\$114.246.28	5/31/2023	0.06%	6/1/2023	1	\$0.19
3) First American Obligations Fund Money Market \$371,086.94 \$/31/2023 2.10% 6/1/2023 1 \$21.35 4) Star Ohio - General Money Market \$10,159,047.55 5/31/2023 2.28% 6/1/2023 1 \$634.59 Cash Account Subtotal \$12,335,800.13 \$20,995,764.05 \$ 5/31/2023 2.28% 6/1/2023 1 \$634.59 ACTIVE FUNDS - General Operating Funds 1) First Commonwealth Bank Checking - General \$16,260,143.64 \$/31/2023 0.02% 6/1/2023 1 \$8.91 2) First Commonwealth Bank Checking - Payroll \$\$16,265,865.79 \$/31/2023 0.00% 6/1/2023 1 \$8.91 Total Active Funds \$16,265,865.79 \$/31/2023 0.00% 6/1/2023 1 \$8.91	-	•						
4) Star Ohio - General Money Market \$10,159,047.55 5/31/2023 2.28% 6/1/2023 1 \$634.59 Cash Account Subtotal \$12,335,800.13 \$20,995,764.05 \$							1	
Cash Account Subtotal \$12,335,800.13 Total Interim Funds \$20,995,764.05 ACTIVE FUNDS - General Operating Funds \$16,260,143.64 1) First Commonwealth Bank Checking - General 2) First Commonwealth Bank Checking - Payroll \$5,722.15 5/31/2023 0.02% 6/1/2023 1 \$8.91 Total Active Funds \$16,265,865.79 \$16,265,865.79 \$16,265,865.79 \$16,265,865.79		•					1	
ACTIVE FUNDS - General Operating Funds 1) First Commonwealth Bank Checking - General \$16,260,143.64 5/31/2023 0.02% 6/1/2023 1 \$8.91 2) First Commonwealth Bank Checking - Payroll \$5,722.15 5/31/2023 0.00% 6/1/2023 1 \$0.00 Total Active Funds	,	Money Market		0,01,2020	2.2070	0/1/2020		\$00 H.C.
ACTIVE FUNDS - General Operating Funds 1) First Commonwealth Bank Checking - General \$16,260,143.64 5/31/2023 0.02% 6/1/2023 1 \$8.91 2) First Commonwealth Bank Checking - Payroll \$5,722.15 5/31/2023 0.00% 6/1/2023 1 \$0.00 Total Active Funds	Total Intorim Funds		\$20,005,764,05					
1) First Commonwealth Bank Checking - General \$16,260,143.64 5/31/2023 0.02% 6/1/2023 1 \$8.91 2) First Commonwealth Bank Checking - Payroll \$5,722.15 5/31/2023 0.00% 6/1/2023 1 \$0.00 Total Active Funds	rotal interni runus		\$20,995,764.05					
2) First Commonwealth Bank Checking - Payroll \$5,722.15 5/31/2023 0.00% 6/1/2023 1 \$0.00 Total Active Funds \$16,265,865.79 \$16,265,865.79 \$10,000								
Total Active Funds \$16,265,865.79	1) First Commonwealth Bank	Checking - General	\$16,260,143.64	5/31/2023	0.02%	6/1/2023	1	\$8.91
	2) First Commonwealth Bank	Checking - Payroll	\$5,722.15	5/31/2023	0.00%	6/1/2023	1	\$0.00
Total Active and Interim Funds - General Operating \$37,261,629.84 1.35% 60 \$3,024,161.89	Total Active Funds		\$16,265,865.79					
	Total Active and Interim Funds - General Operating		\$37,261,629.84		1.35%		60	\$3,024,161.89

BIG WALNUT LOCAL SCHOOL DISTRICT CONSTRUCTION - INVESTMENT PORTFOLIO May 31, 2023

Institution	Instrument Type	<u>Cost Basis</u>	Purchase Date	<u>Yield</u> <u>Rate</u>	<u>Maturity</u> <u>Date</u>	<u>Days to</u> Maturity	<u>Est. Earnings</u> <u>Remaining</u>
May 2019 - Bond Proceeds							
8) First American Treasury Obligations Fund	Money Market	\$3,686,265.89 +	5/31/2023	2.10%	6/1/2023	1	\$212.09
9) Star Ohio - Construction Fund	Money Market	\$85,269.26 +	5/31/2023	2.28%	6/1/2023	1	\$5.33
Subtotal		\$3,771,535.15					
Total May 2019 - Bond Proceeds		\$3,771,535.15					
Grand Total Construction Proceed	S	\$3,771,535.15		2.10%		1	\$5,010,217.42

BIG WALNUT LOCAL SCHOOL DISTRICT INVESTMENT EARNINGS REVENUE May 31, 2023

Fund	Month to Date	Year to Date
General Fund (001)	\$111,598.77	\$702,682.82
Building Project Fund (004-9017)	\$14,198.17	\$113,611.57
Food Service Fund (006)	\$2,321.64	\$14,729.29
Sunbury Meadows CDA (022-9200)	\$54.99	\$122.75
Auxillary Services Fund (401)	\$734.65	\$4,019.64
Total All Funds	\$128,908.22	\$835,166.07

Thank you for your review of the May 2023 Big Walnut Local School District Financial Report.



Big Walnut Local School District 110 Tippett Court Sunbury, OH 43074