# Big Walnut Local School District

# **Monthly Financial Report**

*for the month ended* December 31, 2023



Prepared By: Darren Jenkins Treasurer

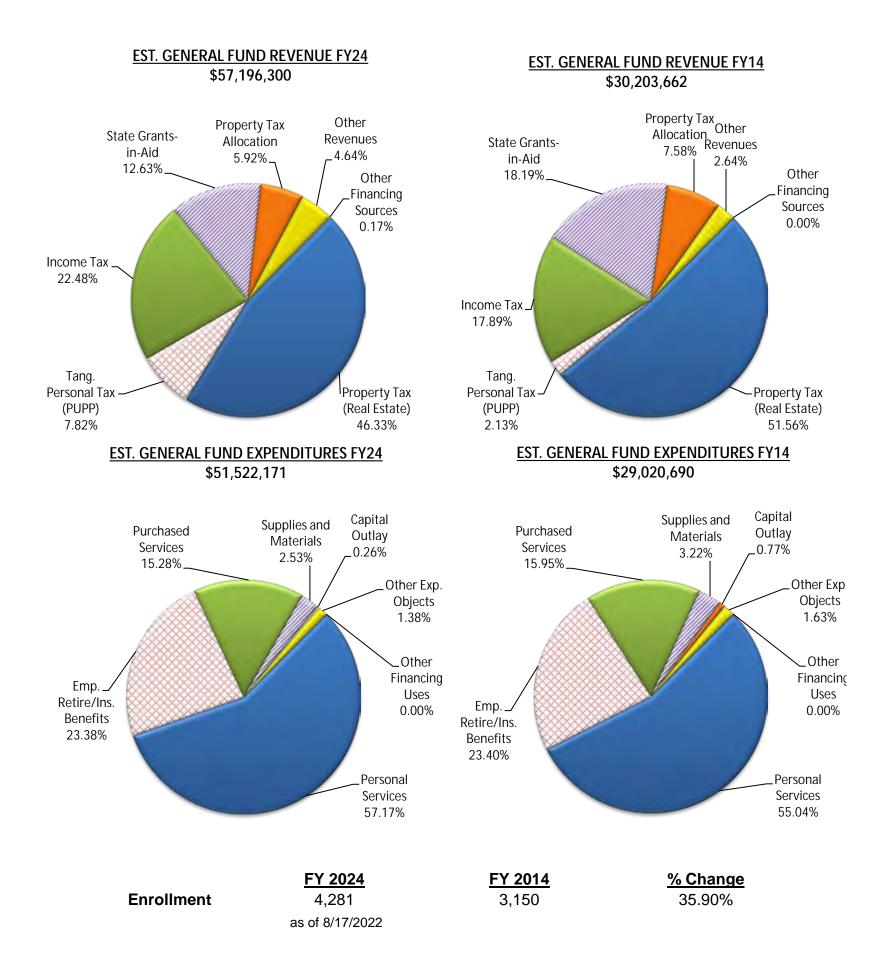
#### Description Page Pie Chart of Estimated Revenue and Expenditures for 1 fiscal years 2023-24 and 2013-14 Comparison of Fiscal Year 2024 YTD Estimated Revenue and 2 Expenditures with Fiscal Year 2024 YTD Actuals Variance Analysis 4 & 5 Comparison of Monthly Ending Cash Balances Comparison of Monthly and Total Revenues & Other Financing Sources 6&7 8 & 9 Comparison of Monthly and Total General Property Tax (Real Estate) 10 & 11 Comparison of Monthly and Total Tangible Personal Property Tax (PUPP) Comparison of Monthly and Total Income Tax 12 & 13 Comparison of Monthly and Total State Grants-in-Aid (Unrestricted & Restricted) 14 & 15 Comparison of Monthly and Total State Property Tax Allocations 16 & 17 Comparison of Monthly and Total Other Revenues & Other Financing Sources 18 & 19 Comparison of Monthly and Total Expenditures & Other Financing Uses 20 & 21 22 & 23 Comparison of Monthly and Total Personal Services (Salaries & Wages) Comparison of Monthly and Total Employees' Retirement/Insurance Benefits 24 & 25 26 & 27 Comparison of Monthly and Total Purchased Services 28 & 29 Comparison of Monthly and Total Supplies and Materials 30 & 31 Comparison of Monthly and Total Capital Outlay Comparison of Monthly and Total Other Expenditure Objects & Other Financing Uses 32 & 33

# Table of Contents

## **All Funds Reports**

Receipts, Expenditures and Fund Balances All Funds (Fund Report)	35
Summary Check Register (Disbursement Report)	36 - 45
Comparison of Fiscal Year 2024 YTD Appropriations with Fiscal YTD Actual Expenditures – All Funds (excluding General Fund)	47
Investments - All Funds	48 - 50

Page Intentionally Left Blank



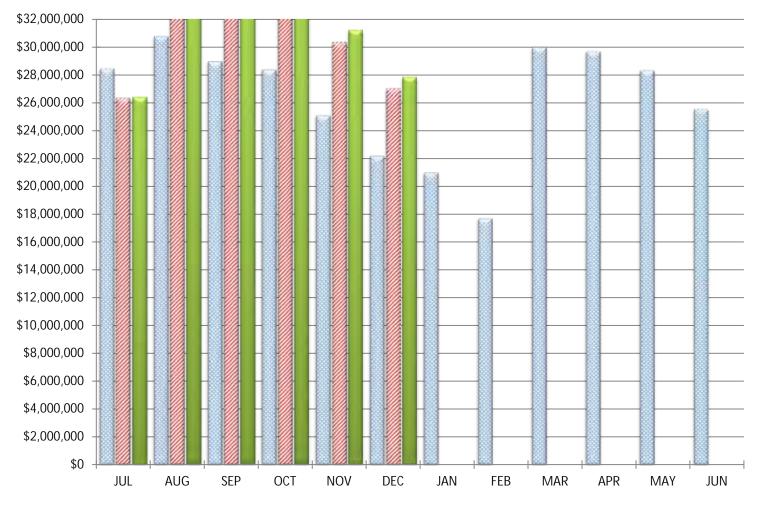
#### COMPARISON OF FISCAL YEAR 2024 YEAR-TO-DATE ESTIMATED REVENUES AND EXPENDITURES WITH FISCAL YEAR 2024 YEAR-TO-DATE ACTUALS GENERAL & REQUIRED DEBT SERVICE FUNDS ONLY

CATEGORY	FY 24 EST.	FY 24 ACTUAL	VARIANCE	PERCENTAGE
Revenues				
General Property Tax (Real Estate)	\$11,567,069	\$11,481,688	(\$85,381)	-0.7%
Tangible Personal Property (PUPP)	2,232,568	2,229,802	(2,766)	-0.1%
Income Tax	7,011,922	6,390,202	(621,720)	-8.9%
Unrestricted State Grants-in-Aid	2,410,963	3,639,635	1,228,672	51.0%
Restricted State Grants-in-Aid	1,113,436	52,625	(1,060,811)	-95.3%
Property Tax Allocation (Reimb.)	1,658,336	1,620,481	(37,855)	-2.3%
All Other Revenues	1,396,397	2,196,642	800,246	57.3%
Total Revenues	27,390,691	27,611,075	220,384	0.8%
Other Financing Sources				
Advances-In	\$0	\$0	\$0	0.0%
All Other Financing Sources	7,550	4,874	(2,676)	-35.4%
Total Other Financing Sources	7,550	4,874	(2,676)	-35.4%
Total Revenues & Other Fin. Sources	\$27,398,241	\$27,615,949	\$217,708	0.8%
Expenditures				
Personal Services (Salaries & Wages)	\$14,633,601	\$14,526,911	(\$106,690)	-0.7%
Retirement/Insurance Benefits	5,979,199	5,728,735	(250,464)	-4.2%
Purchased Services	3,693,843	3,347,824	(346,019)	-9.4%
Supplies and Materials	1,127,160	1,172,833	45,673	4.1%
Capital Outlay	123,689	199,890	76,201	61.6%
Other Expenditure Objects	364,521	367,645	3,124	0.9%
Total Expenditures	25,922,013	25,343,838	(578,175)	-2.2%
Other Financing Uses				
Operating Transfers-Out	\$0	\$0	\$0	0.0%
Advances-Out	0	0	0	0.0%
All Other Financing Uses	0	0	0	0.0%
Total Other Financing Uses	\$0	\$0	\$0	0.0%
Total Expenditures & Other Fin. Uses	\$25,922,013	\$25,343,838	(\$578,175)	-2.2%
Excess of Revenues & Other Fin.				
Sources over (under) Expenditures &				
Other Fin. Uses	\$1,476,228	\$2,272,111	\$795,883	53.9%
Beginning Cash Balance July 1	\$25,566,322	\$25,566,322	\$0	0.0%
Ending Cash Balance	\$27,042,550	\$27,838,433	\$795,883	2.9%
Estimated Encumbrances	\$0	\$2,983,755	(\$2,983,755)	
Unreserved Fund Balance	\$27,042,550	\$24,854,678	(\$2,187,872)	



VARIANCE ANALYSIS - GENERAL FUND

# COMPARISON OF MONTHLY ENDING CASH BALANCES



📓 FY 23 ACTUAL

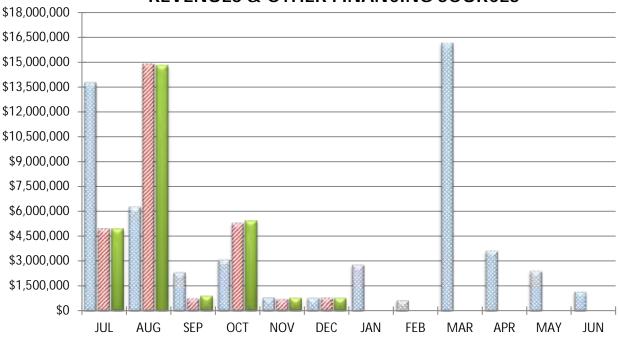
🛿 FY 24 EST.

FY 24 ACTUAL

## COMPARISON OF MONTHLY ENDING CASH BALANCES

## December 31, 2023

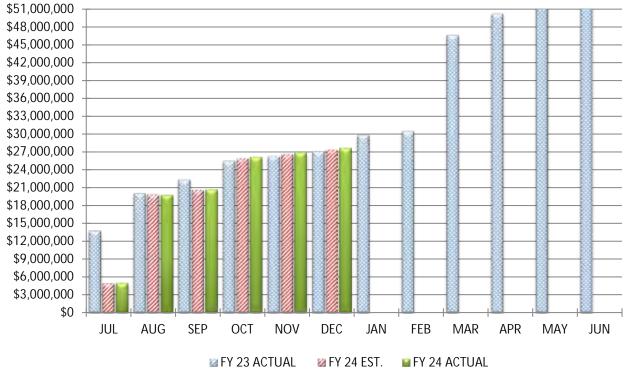
Actual Cash Balance		\$27,838,433
Estimated Cash Balance		\$27,042,550
Variance From Estimate	OVER	\$795,883
Percent Variance From Estimate	OVER	2.94%
Previous Year Cash Balance		\$22,195,770



## COMPARISON OF TOTAL MONTHLY REVENUES & OTHER FINANCING SOURCES

🛿 FY 23 ACTUAL 🛛 🖉 FY 24 EST. 🛛 📓 FY 24 ACTUAL

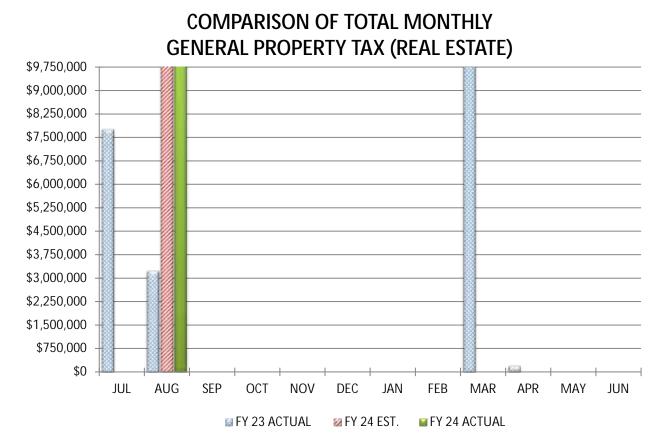
COMPARISON OF TOTAL YEAR-TO-DATE REVENUES & OTHER FINANCING SOURCES



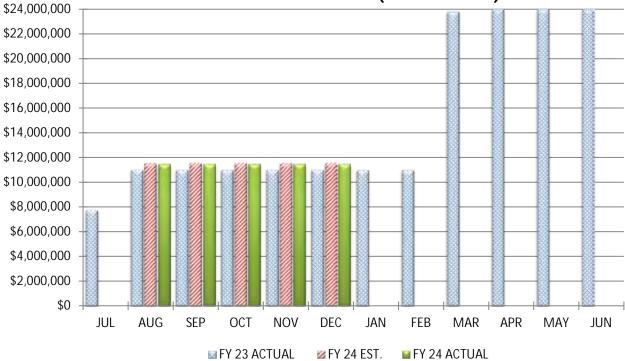
#### COMPARISON TOTAL REVENUES & OTHER FINANCING SOURCES

## December 31, 2023

	_	MONTH		YEAR-TO-DATE
Actual Receipts		\$735,747		\$27,615,949
Estimated Receipts		\$787,270		\$27,398,241
Variance From Estimate	UNDER	(\$51,524)	OVER	\$217,708
Variance From Estimate	UNDER	-6.54%	OVER	0.79%
Actual Prior Year		\$785,197		\$27,089,350
Total 2023-2024 Estimate				\$57,196,300
Percent Of Total Estimate Re	eceived			48.28%
Percent Of Budget Year Com	pleted	6	Months	50.00%



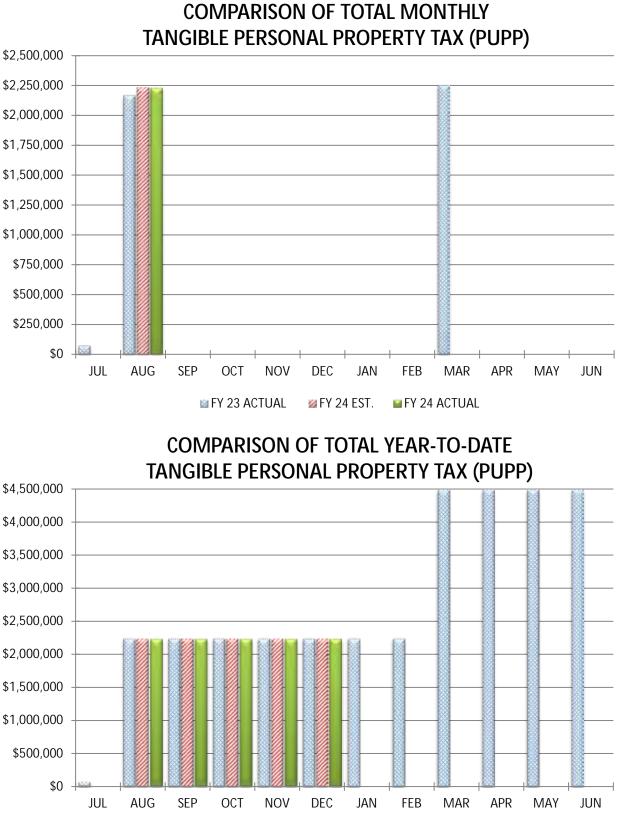
COMPARISON OF TOTAL YEAR-TO-DATE GENERAL PROPERTY TAX (REAL ESTATE)



## COMPARISON OF GENERAL PROPERTY TAX (REAL ESTATE)

## December 31, 2023

	MONTH		YEAR-TO-DATE
Actual Real Estate Tax Receipts	\$0		\$11,481,688
Estimated Real Estate Tax Receipts	\$0		\$11,567,069
Variance From Estimate	\$0	UNDER	(\$85,381)
Variance From Estimate	0.00%	UNDER	-0.74%
Actual Prior Year	\$0		\$11,028,971
Total 2023-2024 Estimate			\$26,501,573
Percent Of Total Estimate Received			43.32%
Percent Of Budget Year Completed	6	months	50.00%

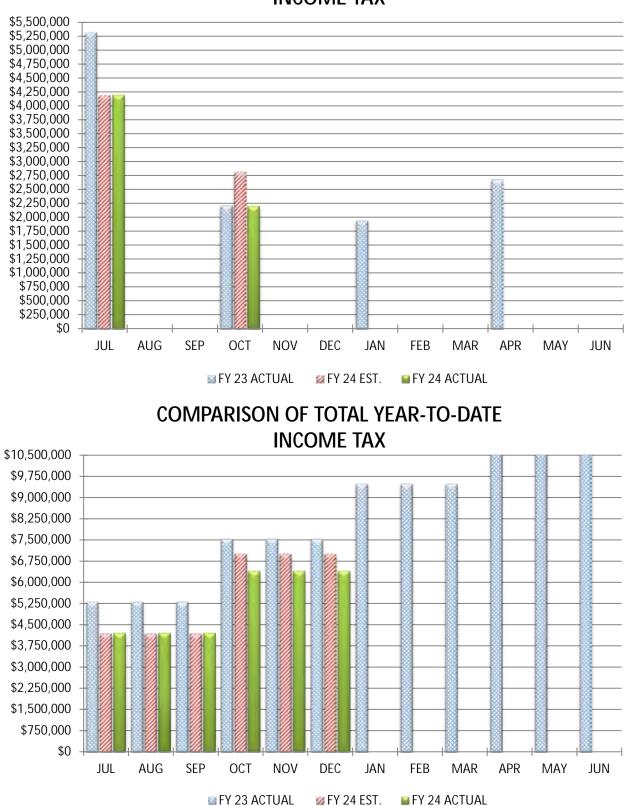


📓 FY 23 ACTUAL 🛛 🖉 FY 24 EST. 🛛 📓 FY 24 ACTUAL

### COMPARISON OF TANGIBLE PERSONAL PROPERTY TAX (PUPP)

## December 31, 2023

	MONTH		YEAR-TO-DATE
Actual PUPP Tax Receipts	\$0		\$2,229,802
Estimated PUPP Tax Receipts	\$0		\$2,232,568
Variance From Estimate	\$0	UNDER	(\$2,766)
Variance From Estimate	0.00%	UNDER	-0.12%
Actual Prior Year	\$0		\$2,241,402
Total 2023-2024 Estimate			\$4,474,344
Percent Of Total Estimate Received			49.84%
Percent Of Budget Year Completed	6	months	50.00%

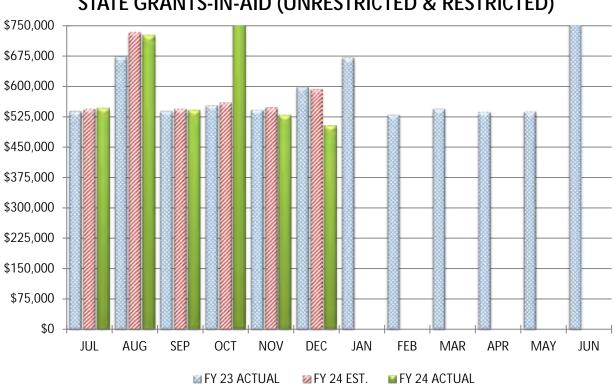


## COMPARISON OF TOTAL MONTHLY INCOME TAX

### COMPARISON OF INCOME TAX

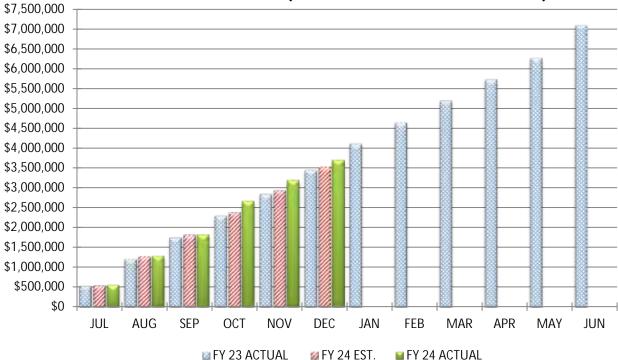
## December 31, 2023

	MONTH		YEAR-TO-DATE
Actual State Receipts	\$0		\$6,390,202
Estimated State Receipts	\$0		\$7,011,922
Variance From Estimate	\$0	UNDER	(\$621,720)
Variance From Estimate	0.00%	UNDER	-8.87%
Actual Prior Year	\$0		\$7,539,703
Total 2023-2024 Estimate			\$12,860,456
Percent Of Total Estimate Received			49.69%
Percent Of Budget Year Completed	6	months	50.00%



## COMPARISON OF TOTAL MONTHLY STATE GRANTS-IN-AID (UNRESTRICTED & RESTRICTED)

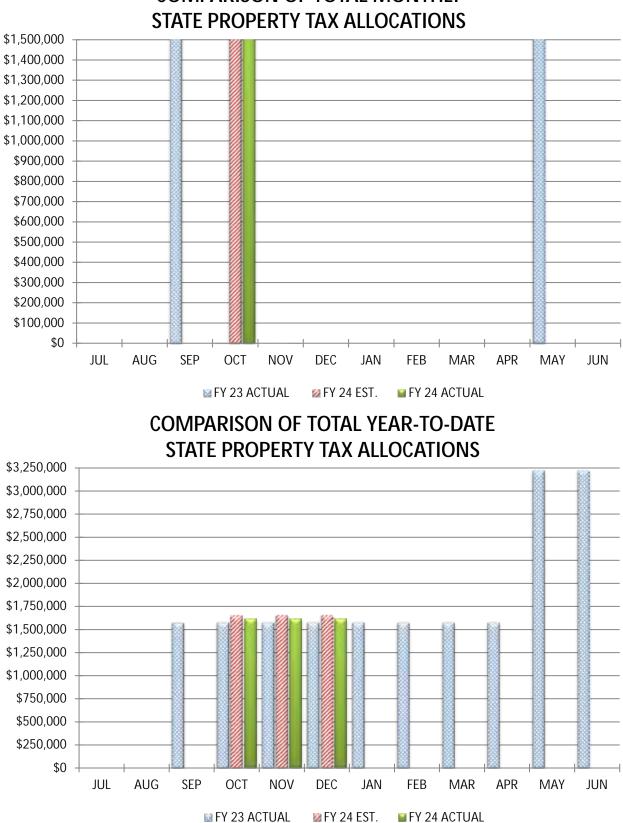
COMPARISON OF TOTAL YEAR-TO-DATE STATE GRANTS-IN-AID (URESTRICTED & RESTRICTED)



### COMPARISON OF STATE GRANTS-IN-AID (UNRESTRICTED & RESTRICTED)

## December 31, 2023

	_	MONTH		YEAR-TO-DATE
Actual State Receipts		\$503,414		\$3,692,260
Estimated State Receipts		\$593,154		\$3,524,399
Variance From Estimate	UNDER	(\$89,740)	OVER	\$167,861
Variance From Estimate	UNDER	-15.13%	OVER	4.76%
Actual Prior Year		\$599,722		\$3,448,980
Total 2023-2024 Estimate				\$7,223,917
Percent Of Total Estimate Rec	eived			51.11%
Percent Of Budget Year Comp	leted	6	months	50.00%

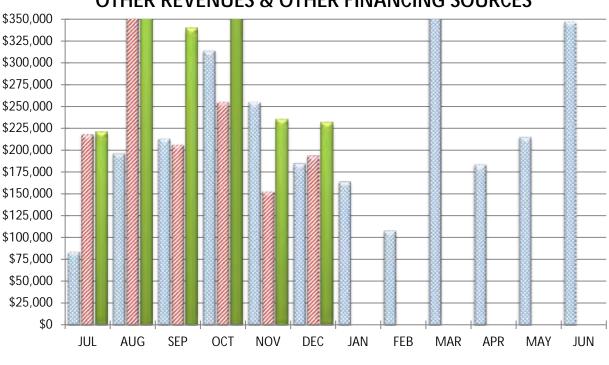


# COMPARISON OF TOTAL MONTHLY

## COMPARISON OF STATE PROPERTY TAX ALLOCATIONS

## December 31, 2023

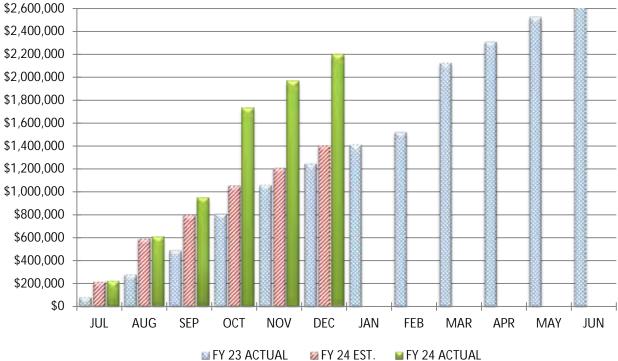
-	MONTH		YEAR-TO-DATE
Actual Tax Allocation Receipts	\$0		\$1,620,481
Estimated Tax Allocation Receipts	\$0		\$1,658,336
Variance From Estimate	\$0	UNDER	(\$37,855)
Variance From Estimate	0.00%	UNDER	-2.28%
Actual Prior Year	\$0		\$1,580,802
Total 2023-2024 Estimate			\$3,387,624
Percent Of Total Estimate Received			47.84%
Percent Of Budget Year Completed	6	months	50.00%



## COMPARISON OF TOTAL MONTHLY OTHER REVENUES & OTHER FINANCING SOURCES

📓 FY 23 ACTUAL 🛛 🖉 FY 24 EST. 🛛 📓 FY 24 ACTUAL

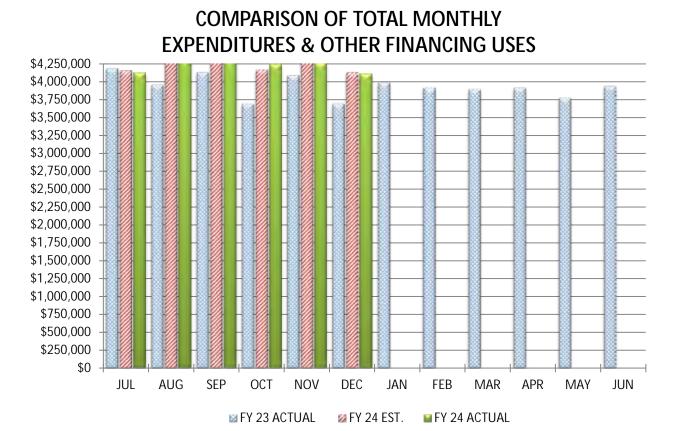
COMPARISON OF TOTAL YEAR-TO-DATE OTHER REVENUES & OTHER FINANCING SOURCES



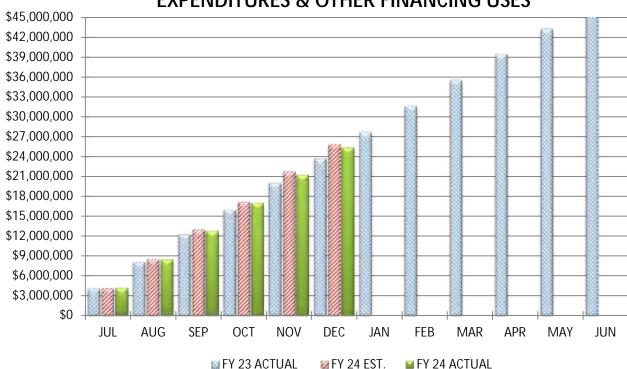
### COMPARISON OF OTHER REVENUES & OTHER FINANCING SOURCES

## December 31, 2023

	_	MONTH		YEAR-TO-DATE
Actual Other Receipts		\$232,333		\$2,201,516
Estimated Other Receipts		\$194,116		\$1,403,947
Variance From Estimate	OVER	\$38,217	OVER	\$797,569
Variance From Estimate	OVER	19.69%	OVER	56.81%
Actual Prior Year		\$185,475		\$1,249,493
Total 2023-2024 Estimate				\$2,748,386
Percent Of Total Estimate Rece	eived			80.10%
Percent Of Budget Year Compl	eted	6 г	months	50.00%



**COMPARISON OF TOTAL YEAR-TO-DATE** 

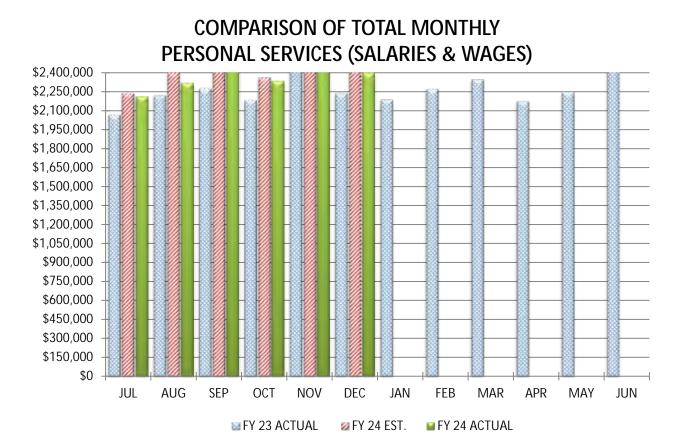


**EXPENDITURES & OTHER FINANCING USES** 

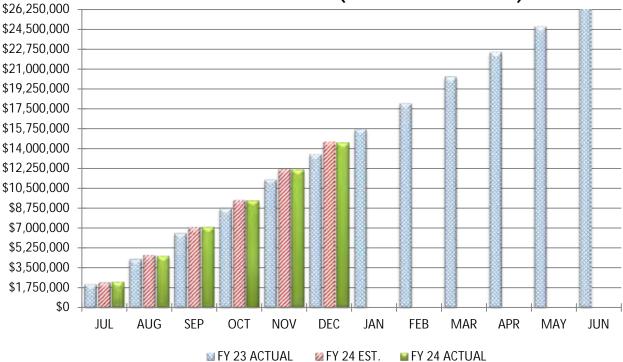
### COMPARISON OF TOTAL EXPENDITURES & OTHER FINANCING USES

## December 31, 2023

	_	MONTH		YEAR-TO-DATE
Actual Expenditures		\$4,114,586		\$25,343,838
Estimated Expenditures		\$4,135,311		\$25,922,013
Variance From Estimate	UNDER	(\$20,725)	UNDER	(\$578,175)
Variance From Estimate	UNDER	-0.50%	UNDER	-2.23%
Actual Prior Year		\$3,693,786		\$23,752,052
Total 2023-2024 Estimate				\$51,522,171
Percent Of Total Estimate Spe	ent			49.19%
Percent Of Budget Year Comp	leted	6	months	50.00%



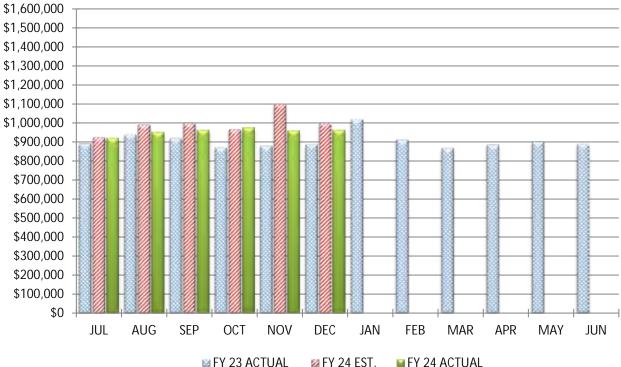
COMPARISON OF TOTAL YEAR-TO-DATE PERSONAL SERVICES (SALARIES & WAGES)



## COMPARISON OF PERSONAL SERVICES (SALARIES & WAGES)

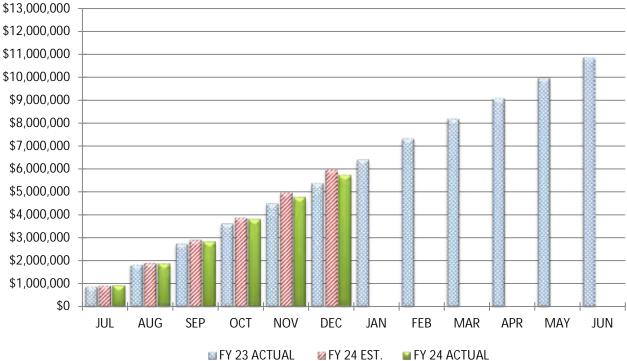
## December 31, 2023

	_	MONTH		YEAR-TO-DATE
Actual Wage Expenditures		\$2,399,807		\$14,526,911
Estimated Wage Expenditures		\$2,421,135		\$14,633,601
Variance From Estimate	UNDER	(\$21,328)	UNDER	(\$106,690)
Variance From Estimate	UNDER	-0.88%	UNDER	-0.73%
Actual Prior Year		\$2,238,412		\$13,529,206
Total 2023-2024 Estimate				\$29,453,373
Percent Of Total Estimate Sper	nt			49.32%
Percent Of Budget Year Compl	leted	6	months	50.00%



## COMPARISON OF TOTAL MONTHLY EMPLOYEES' RETIREMENT/INSURANCE BENEFITS

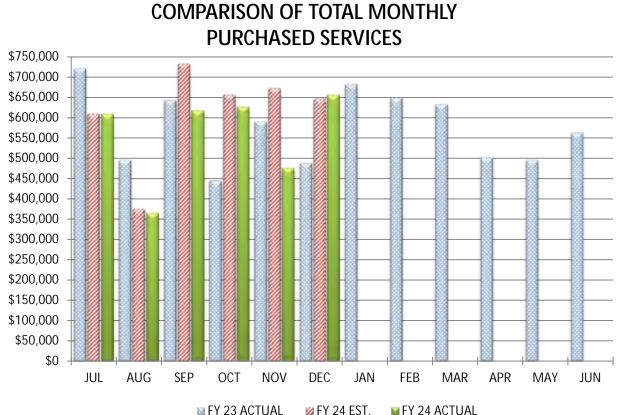
COMPARISON OF TOTAL YEAR-TO-DATE EMPLOYEES' RETIREMENT/INSURANCE BENEFITS



## COMPARISON OF EMPLOYEES' RETIREMENT/INSURANCE BENEFITS

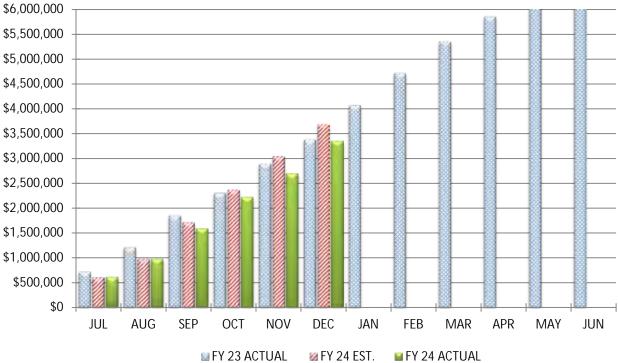
## December 31, 2023

		MONTH		YEAR-TO-DATE
Actual Fringe Benefit Expenditure	es	\$961,256		\$5,728,735
Estimated Fringe Benefit Expendi	itures	\$999,125		\$5,979,199
Variance From Estimate U	INDER	(\$37,869)	UNDER	(\$250,464)
Variance From Estimate U	INDER	-3.79%	UNDER	-4.19%
Actual Prior Year		\$888,330		\$5,392,670
Total 2023-2024 Estimate				\$12,044,992
Percent Of Total Estimate Spent				47.56%
Percent Of Budget Year Complete	ed	6	months	50.00%



MENTER ACTUAL MENTERS I. MENTERS ACTUAL

COMPARISON OF TOTAL YEAR-TO-DATE PURCHASED SERVICES

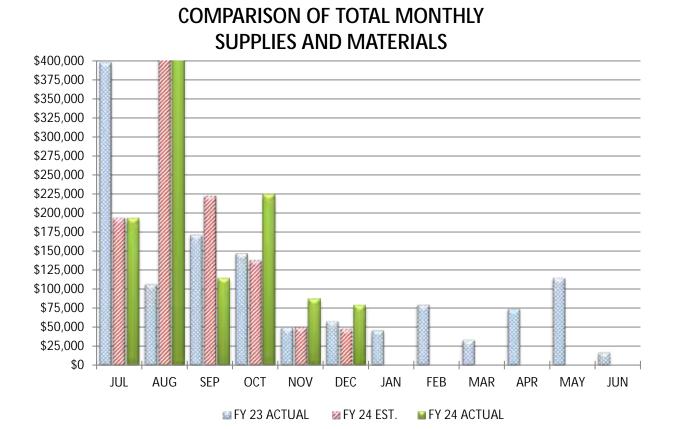


#### COMPARISON OF PURCHASED SERVICES

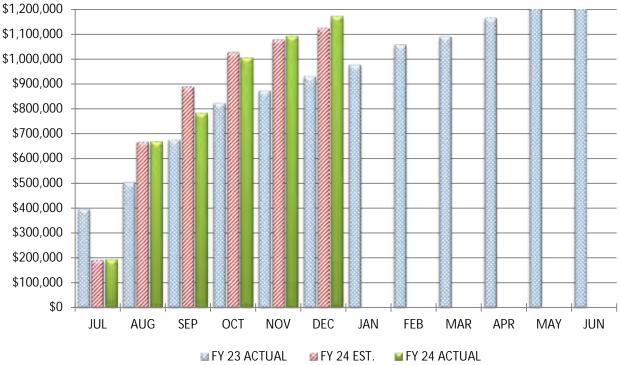
#### December 31, 2023

		MONTH		YEAR-TO-DATE
Actual Service Expenditures		\$656,152		\$3,347,824
Estimated Service Expenditu	res	\$646,366		\$3,693,843
Variance From Estimate	OVER	\$9,786	UNDER	(\$346,019)
Variance From Estimate	OVER	1.51%	UNDER	-9.37%
Actual Prior Year		\$488,622		\$3,387,225
Total 2023-2024 Estimate				\$7,874,942
Percent Of Total Estimate Sp	ent			42.51%
Percent Of Budget Year Com	pleted	6	months	50.00%

**COMMENTS:** We are on target with our annual estimates. We are noting significant increases compared to last year in this line due to increases in utilities and insurance costs for our additional buildings on top of general inflationary increases from most service providers. We have planned for increases in these areas in our fiscal year 2023 budget, but we will have to watch this cost area throughout the year.



## COMPARISON OF TOTAL YEAR-TO-DATE SUPPLIES AND MATERIALS

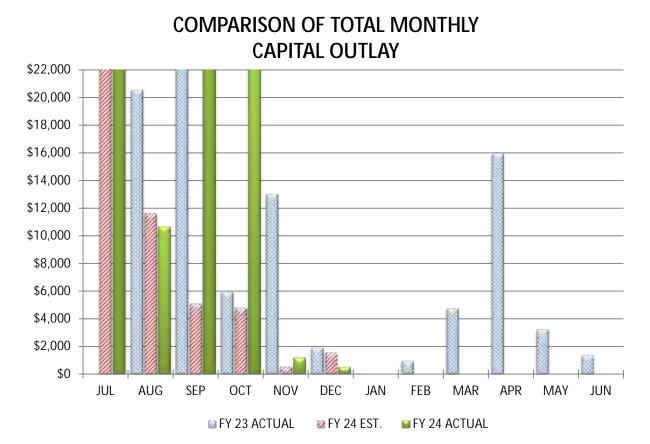


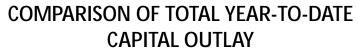
#### COMPARISON OF SUPPLIES AND MATERIALS

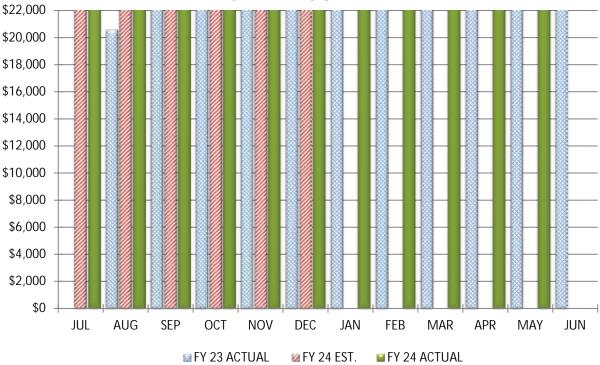
#### December 31, 2023

		MONTH		YEAR-TO-DATE
Actual Material Expenditures		\$79,137		\$1,172,833
Estimated Material Expenditur	es	\$48,336		\$1,127,160
Variance From Estimate	OVER	\$30,801	OVER	\$45,673
Variance From Estimate	OVER	63.72%	OVER	4.05%
Actual Prior Year		\$57,989		\$931,586
Total 2023-2024 Estimate				\$1,304,913
Percent Of Total Estimate Sper	nt			89.88%
Percent Of Budget Year Comple	eted	6	months	50.00%

**COMMENTS:** We are on target with our annual estimates. We are noting significant increases compared to last year in this line specifically due to bus fuel and our software subscriptions on top of general inflationary increases for many supply and material items. We have planned for increases in these areas in our fiscal year 2023 budget, but we will have to watch this cost area throughout the year.



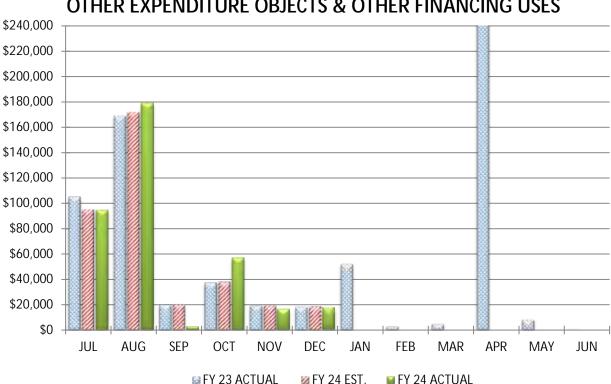




### COMPARISON OF CAPITAL OUTLAY

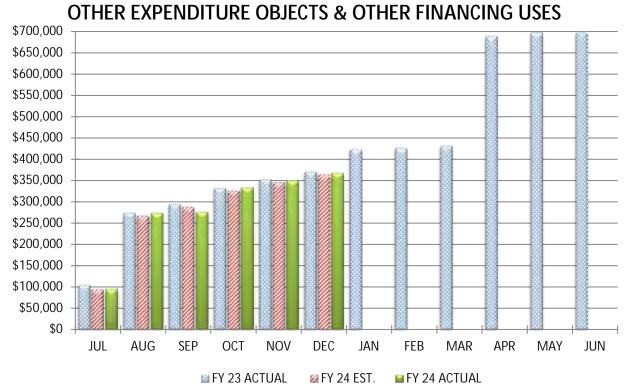
## December 31, 2023

		MONTH		YEAR-TO-DATE
Actual Equipment Expenditure	S	\$512		\$199,890
Estimated Equipment Expendit	tures	\$1,567		\$123,689
Variance From Estimate	UNDER	(\$1,055)	OVER	\$76,201
Variance From Estimate	UNDER	-67.33%	OVER	61.61%
Actual Prior Year		\$1,937		\$140,555
Total 2023-2024 Estimate				\$135,090
Percent Of Total Estimate Sper	nt			147.97%
Percent Of Budget Year Compl	eted	6	months	50.00%



## COMPARISON OF TOTAL MONTHLY OTHER EXPENDITURE OBJECTS & OTHER FINANCING USES

COMPARISON OF TOTAL YEAR-TO-DATE



#### COMPARISON OF OTHER EXPENDITURE OBJECTS & OTHER FINANCING USES

#### December 31, 2023

		MONTH		YEAR-TO-DATE
Actual Other Expenditures		\$17,722		\$367,645
Estimated Other Expenditures		\$18,782		\$364,521
Variance From Estimate	UNDER	(\$1,060)	OVER	\$3,124
Variance From Estimate	UNDER	-5.65%	OVER	0.86%
Actual Prior Year		\$18,496		\$370,811
Total 2023-2024 Estimate				\$708,861
Percent Of Total Estimate Spe	nt			51.86%
Percent Of Budget Year Compl	leted	6 1	months	50.00%

**COMMENTS:** We are on target with our annual estimates.



# RECEIPTS, EXPENDITURES, AND FUND BALANCES REPORT

AND

MONTHLY SUMMARY CHECK REGISTER

## Big Walnut Local Schools Fund Report - December 31, 2023

Code	Fund Description	FY Beginning Balance	MTD Actual Receipts	FYTD Actual Receipts	MTD Expended	FYTD Expended	Current Balance	FY Encumbrances	FYTD Unencumbered
001	GENERAL	\$ 25,566,321.85	\$ 735,746.50	\$ 27,615,948.95	\$ 4,114,586.46	\$ 25,343,838.06	\$ 27,838,432.74	\$ 2,983,755.10	\$ 24,854,677.64
002	BOND RETIREMENT	6,196,558.56	0.00	4,597,949.13	0.00	6,427,917.37	4,366,590.32	2,414,293.88	1,952,296.44
003	PERMANENT IMPROVEMENT	1,473,097.26	0.00	1,030,355.08	157,279.00	917,810.56	1,585,641.78	995,057.28	590,584.50
004	BUILDING	1,306,979.59	4,397.34	48,295.60	80,910.41	270,670.43	1,084,604.76	786,827.64	297,777.12
006	FOOD SERVICE	965,247.84	185,170.87	806,052.11	167,931.89	901,641.10	869,658.85	333,985.19	535,673.66
012	ADULT EDUCATION	4,019.80	0.00	0.00	0.00	0.00	4,019.80	0.00	4,019.80
014	ROTARY-INTERNAL SERVICES	9,184.92	2,048.94	15,469.91	1,188.55	1,188.55	23,466.28	22,921.45	544.83
018	PUBLIC SCHOOL SUPPORT	138,321.47	581.99	48,622.19	16,236.03	44,847.69	142,095.97	19,861.08	122,234.89
019	OTHER GRANT	6,408.95	5,000.00	7,125.00	265.33	320.39	13,213.56	8,802.05	4,411.51
022	DISTRICT CUSTODIAL	189,363.54	1,496.96	147,450.12	69.27	40,369.88	296,443.78	10,062.10	286,381.68
028	SPECIAL EDUCATION FUND	892.58	0.00	0.00	0.00	0.00	892.58	0.00	892.58
070	CAPITAL PROJECTS	58,861.22	0.00	0.00	0.00	0.00	58,861.22	0.00	58,861.22
200	STUDENT MANAGED ACTIVITY	166,341.40	6,227.55	60,659.13	8,478.68	57,983.68	169,016.85	79,601.38	89,415.47
300	DISTRICT MANAGED ACTIVITY	173,444.71	31,619.06	309,526.89	31,750.53	348,552.82	134,418.78	76,804.90	57,613.88
401	AUXILIARY SERVICES	166,807.36	330.96	232,523.60	31,025.13	341,133.15	58,197.81	96,875.75	(38,677.94)
451	DATA COMMUNICATION FUND	0.00	0.00	6,622.70	0.00	0.00	6,622.70	0.00	6,622.70
499	MISCELLANEOUS STATE GRANT FUND	350,317.73	0.00	0.00	30,240.21	124,381.28	225,936.45	201,321.62	24,614.83
507	ELEMENTARY AND SECONDARY SCHOOL EMERGENCY RELIEF FUND	(125,403.89)	0.00	616,510.20	73,140.29	781,103.21	(289,996.90)	3,990.00	(293,986.90)
516	IDEA PART B GRANTS	(58,732.57)	53,950.34	381,487.17	84,174.80	499,084.64	(176,330.04)	134,274.16	(310,604.20)
551	LIMITED ENGLISH PROFICIENCY	0.00	0.00	3,641.94	220.93	4,238.44	(596.50)	3,147.89	(3,744.39)
572	TITLE I DISADVANTAGED CHILDREN	0.00	0.00	45,438.60	18,175.44	81,789.48	(36,350.88)	0.00	(36,350.88)
584	DRUG FREE SCHOOL GRANT FUND	(6,603.73)	0.00	14,735.48	2,452.26	13,942.79	(5,811.04)	50.00	(5,861.04)
587	IDEA PRESCHOOL- HANDICAPPED	0.00	0.00	7,532.15	3,012.86	12,051.44	(4,519.29)	0.00	(4,519.29)
590	IMPROVING TEACHER QUALITY	(31,889.39)	(3,000.00)	47,094.77	3,869.68	24,351.90	(9,146.52)	10,405.20	(19,551.72)
Grand Total		\$ 36,549,539.20	\$ 1,023,570.51	\$ 36,043,040.72	\$ 4,825,007.75	\$ 36,237,216.86	\$ 36,355,363.06	\$ 8,182,036.67	\$ 28,173,326.39

Disbursement Report-An Checks-20231231							
Check # Check Type	Vendor # Primary Name	Date	Amount Reco	oncile Date Status	Void Date Type		
0 Electronic	900001 PNC Bank - Visa	12/19/2023	\$ 13,977.91	OUTSTANDING	ACCOUNTS_PAYA BLE		
0 Electronic		12/15/2023	1,253,177.29	OUTSTANDING	PAYROLL		
0 Electronic		12/15/2023	1,539.92	OUTSTANDING	PAYROLL		
0 Electronic	900500 Payroll Account	12/20/2023	34,952.40	OUTSTANDING	ACCOUNTS_PAYA BLE		
0 Electronic	920000 SCHOOL EMPLOYEES	12/20/2023	44,812.01	OUTSTANDING	ACCOUNTS_PAYA BLE		
0 Electronic	910000 STATE TEACHERS	12/20/2023	131,106.76	OUTSTANDING	ACCOUNTS_PAYA BLE		
0 Electronic		12/28/2023	1,274,635.10	OUTSTANDING	PAYROLL		
0 Electronic	900500 Payroll Account	12/29/2023	35,537.23	OUTSTANDING	ACCOUNTS_PAYA BLE		
0 Electronic	991739 Anthem Blue Cross Blue Sheild	12/29/2023	550,578.31	OUTSTANDING	ACCOUNTS_PAYA BLE		
0 Electronic	910000 STATE TEACHERS	12/29/2023	134,235.24	OUTSTANDING	ACCOUNTS_PAYA BLE		
0 Electronic	900800 Delta Dental Plan of Ohio, Inc	12/29/2023	14,139.81	OUTSTANDING	ACCOUNTS_PAYA BLE		
0 Electronic	920000 SCHOOL EMPLOYEES	12/29/2023	59,237.99	OUTSTANDING	ACCOUNTS_PAYA BLE		
0 Electronic	920001 CME Federal Credit Union	12/29/2023	500.00	OUTSTANDING	ACCOUNTS_PAYA BLE		
0 Electronic	900025 Dearborn Life Insurance Co	12/30/2023	1,772.19	OUTSTANDING	ACCOUNTS_PAYA BLE		
0 Electronic	723720 Ohio Department Of Education	12/29/2023	3,000.00	OUTSTANDING	REFUND		
131305 Check	5667 OASBO - Ohio Assoc. of School	12/7/2023	150.00	OUTSTANDING	ACCOUNTS_PAYA BLE		
131306 Check	124 Koester, Lisa	12/11/2023	46.25	OUTSTANDING	ACCOUNTS_PAYA BLE		
131307 Check	1008 Rumpke of Ohio, Inc.	12/11/2023	6,159.48	OUTSTANDING	ACCOUNTS_PAYA BLE		
131308 Check	1046 KE-WA-PA SALES & SERVICE	12/11/2023	415.27	OUTSTANDING	ACCOUNTS_PAYA BLE		
131309 Check	1115 Del-Co Water Co.	12/11/2023	5,625.22	OUTSTANDING	ACCOUNTS_PAYA BLE		
131310 Check	1536 Transportation Accessories Co	12/11/2023	230.94	OUTSTANDING	ACCOUNTS_PAYA BLE		
131311 Check	2038 Gordon Food Service	12/11/2023	2,932.90	OUTSTANDING	ACCOUNTS_PAYA BLE		
131312 Check	2504 American Electric	12/11/2023	33,138.93	OUTSTANDING	ACCOUNTS_PAYA BLE		
131313 Check	3137 Tristar Transportation Co	12/11/2023	6,581.79	OUTSTANDING	ACCOUNTS_PAYA BLE		
131314 Check	5830 Lakeshore Learning Materials	12/11/2023	220.93	OUTSTANDING	ACCOUNTS_PAYA BLE		
131315 Check	6360 Commercial Parts	12/11/2023	512.05	OUTSTANDING	ACCOUNTS_PAYA		

Check # Check Type	Vendor # Primary Name	Date	Amount Reconcile Date	Status	Void Date	Туре
	& Service Inc					BLE
131316 Check	6372 Cintas Corp. Location #003	12/11/2023	\$ 143.26	OUTSTANDING		ACCOUNTS_PAYA BLE
131317 Check	6471 Cardinal Bus Sales &	3 12/11/2023	207.62	OUTSTANDING		ACCOUNTS_PAYA BLE
131318 Check	8551 Professional Binding Products	12/11/2023	335.69	OUTSTANDING		ACCOUNTS_PAYA BLE
131319 Check	9111 Pyrinex, Inc.	12/11/2023	370.00	OUTSTANDING		ACCOUNTS_PAYA BLE
131320 Check	70820 Columbus Square Bowling Palace	12/11/2023	3,105.00	VOID	12/12/2023	ACCOUNTS_PAYA BLE
131321 Check	723739 Moore, Heidi	12/11/2023	11.29	OUTSTANDING		ACCOUNTS_PAYA BLE
131322 Check	790394 Aziz, Ann	12/11/2023	6.88	OUTSTANDING		ACCOUNTS_PAYA BLE
131323 Check	790734 Easton Telecom Services, LLC	12/11/2023	579.65	OUTSTANDING		ACCOUNTS_PAYA BLE
131324 Check	790883 Pearson Assessment	12/11/2023	110.00	OUTSTANDING		ACCOUNTS_PAYA BLE
131325 Check	791311 Clifford C. Seiler, II	12/11/2023	254.00	OUTSTANDING		ACCOUNTS_PAYA BLE
131326 Check	791495 Professional Speech Services	12/11/2023	50,163.75	OUTSTANDING		ACCOUNTS_PAYA BLE
131327 Check	791604 Collett, Jeanne	12/11/2023	64.45	OUTSTANDING		ACCOUNTS_PAYA BLE
131328 Check	792230 The Learning Spectrum, Ltd.	12/11/2023	25,954.00	OUTSTANDING		ACCOUNTS_PAYA BLE
131329 Check	792286 Britenstine Environmental	12/11/2023	881.20	OUTSTANDING		ACCOUNTS_PAYA BLE
131330 Check	792316 Unity School Bus Parts, Inc.	12/11/2023	537.90	OUTSTANDING		ACCOUNTS_PAYA BLE
131331 Check	792393 State Security, LLC	12/11/2023	115.00	OUTSTANDING		ACCOUNTS_PAYA BLE
131332 Check	792556 Consolidated Electric Coop Inc	12/11/2023	41,382.00	OUTSTANDING		ACCOUNTS_PAYA BLE
131333 Check	792640 Beem's BP Distributing, Inc.	12/11/2023	433.46	OUTSTANDING		ACCOUNTS_PAYA BLE
131334 Check	792938 Voss Bros. Sales & Rental	12/11/2023	239.99	OUTSTANDING		ACCOUNTS_PAYA BLE
131335 Check	793003 Dayton Precision Testing LLC	12/11/2023	667.75	OUTSTANDING		ACCOUNTS_PAYA BLE
131336 Check	793649 Franklin Computer Srvs Group	12/11/2023	16,931.25	OUTSTANDING		ACCOUNTS_PAYA BLE
131337 Check	793935 Knight Sound & Lighting, Inc.	12/11/2023	1,858.00	OUTSTANDING		ACCOUNTS_PAYA BLE
131338 Check	794241 Starner, Lynn	12/11/2023	76.79	OUTSTANDING		ACCOUNTS_PAYA BLE
131339 Check	794374 Boehm, Dawn	12/11/2023	10.88	OUTSTANDING		ACCOUNTS_PAYA BLE

Disbursement Report-An Checks-20231231							
Check # Check Type	Vendor # Primary Name	Date	Amount	Reconcile Date Status	Void Date Type		
131340 Check	794503 Equiparts Corp	12/11/2023	\$ 651.58	OUTSTANDING	ACCOUNTS_PAYA BLE		
131341 Check	794617 Vituccio, Meghan	12/11/2023	64.45	OUTSTANDING	ACCOUNTS_PAYA BLE		
131342 Check	794691 Central Ohio SwimAmerica	12/11/2023	206.00	OUTSTANDING	ACCOUNTS_PAYA BLE		
131343 Check		12/11/2023	1,750.00	OUTSTANDING	ACCOUNTS_PAYA BLE		
131344 Check		12/11/2023	302.99	OUTSTANDING	ACCOUNTS_PAYA BLE		
131345 Check	795140 Division 7 Roofing	12/11/2023	450.00	OUTSTANDING	ACCOUNTS_PAYA BLE		
131346 Check	795321 Sunbelt Rentals, Inc.	12/11/2023	2,340.50	OUTSTANDING	ACCOUNTS_PAYA BLE		
131347 Check	795339 Whiteside, Justin	12/11/2023	135.00	OUTSTANDING	ACCOUNTS_PAYA BLE		
131348 Check	795449 J & J Enterprises- Westerville	12/11/2023	530.49	OUTSTANDING	ACCOUNTS_PAYA BLE		
131349 Check	795548 Reach Educational Services	12/11/2023	23,940.00	OUTSTANDING	ACCOUNTS_PAYA BLE		
131350 Check		12/11/2023	152.55	OUTSTANDING	ACCOUNTS_PAYA BLE		
131351 Check		12/11/2023	1,068.75	OUTSTANDING	ACCOUNTS_PAYA BLE		
131352 Check		12/11/2023	5,202.20	OUTSTANDING	ACCOUNTS_PAYA BLE		
131353 Check		12/11/2023	5,354.14	OUTSTANDING	ACCOUNTS_PAYA BLE		
131354 Check		12/11/2023	710.00	OUTSTANDING	ACCOUNTS_PAYA BLE		
131355 Check		12/11/2023	159.62	OUTSTANDING	ACCOUNTS_PAYA BLE		
131356 Check	991690 Clark, Alyssa	12/11/2023	183.87	OUTSTANDING	ACCOUNTS_PAYA BLE		
131357 Check	991769 National Automotive Parts Association	12/11/2023	492.48	OUTSTANDING	ACCOUNTS_PAYA BLE		
131358 Check	991800 EI US, LLC.; dba LearnWell	12/11/2023	64.84	OUTSTANDING	ACCOUNTS_PAYA BLE		
131359 Check	991800 EI US, LLC.; dba LearnWell	12/11/2023	324.20	OUTSTANDING	ACCOUNTS_PAYA BLE		
131360 Check	991868 Baker, Julie	12/11/2023	47.03	OUTSTANDING	ACCOUNTS_PAYA BLE		
131361 Check	991871 Flahive, Kindra Marie	12/11/2023	60.20	OUTSTANDING	ACCOUNTS_PAYA BLE		
131362 Check	991936 Sherbourne, Michelle Nelson	12/11/2023	32.05	OUTSTANDING	ACCOUNTS_PAYA BLE		
131363 Check	991980 S&S Midwest Fire	12/11/2023	253.00	OUTSTANDING	ACCOUNTS_PAYA		

	Disbursement Report-All Checks-20231231						
Check # Check Type	Vendor # Primary Name	Date	Amount Reconcile Date	Status	Void Date Type		
	Protection LLC				BLE		
131364 Check	992009 Moseley, Nicole	12/11/2023	\$ 214.50	OUTSTANDING	ACCOUNTS_PAYA BLE		
131365 Check	992166 Hall, Rebecca	12/11/2023	270.00	OUTSTANDING	ACCOUNTS_PAYA BLE		
131366 Check	992175 Citro, Amanda	12/11/2023	333.06	OUTSTANDING	ACCOUNTS_PAYA BLE		
131367 Check	992206 Huffman, Nicole	12/11/2023	45.00	OUTSTANDING	ACCOUNTS_PAYA BLE		
131368 Check	70820 Columbus Square Bowling Palace	12/12/2023	3,105.00	OUTSTANDING	ACCOUNTS_PAYA BLE		
131369 Check	991059 Federer, Kim	12/13/2023	100.00	OUTSTANDING	REFUND		
131370 Check	992181 Argabrite, Gladys		27.50	OUTSTANDING	REFUND		
131371 Check	992209 McClincy, Kim	12/13/2023	100.00	OUTSTANDING	REFUND		
131372 Check		12/13/2023	100.00	OUTSTANDING	REFUND		
131373 Check	992211 Norris, Jennifer	12/13/2023	200.00	OUTSTANDING	REFUND		
131374 Check	992212 Saleh, Mohammad		255.00	OUTSTANDING	REFUND		
131375 Check	822 Watkins Memorial High School		250.00	OUTSTANDING	ACCOUNTS_PAYA BLE		
131376 Check	1064 Multi Ventures Limited	12/14/2023	32,718.00	OUTSTANDING	ACCOUNTS_PAYA BLE		
131377 Check	1122 MT Business Technologies Inc	12/14/2023	567.40	OUTSTANDING	ACCOUNTS_PAYA BLE		
131378 Check	2038 Gordon Food Service	12/14/2023	79,672.81	OUTSTANDING	ACCOUNTS_PAYA BLE		
131379 Check	2502 City of Sunbury	12/14/2023	30,838.41	OUTSTANDING	ACCOUNTS_PAYA BLE		
131380 Check	3058 Stanton's Sheet Music, Inc.	12/14/2023	222.71	OUTSTANDING	ACCOUNTS_PAYA BLE		
131381 Check	3102 CAROLINA BIOLOGICAL SUPPLY	12/14/2023	1,478.23	OUTSTANDING	ACCOUNTS_PAYA BLE		
131382 Check	3137 Tristar Transportation Co	12/14/2023	4,786.62	OUTSTANDING	ACCOUNTS_PAYA BLE		
131383 Check	5237 ESC of Central Ohio	12/14/2023	102,256.29	OUTSTANDING	ACCOUNTS_PAYA BLE		
131384 Check	5830 Lakeshore Learning Materials	12/14/2023	100.04	OUTSTANDING	ACCOUNTS_PAYA BLE		
131385 Check	6457 Delaware County Sheriff's Offc	12/14/2023	11,390.12	OUTSTANDING	ACCOUNTS_PAYA BLE		
131386 Check	6550 Central Restaurant Products	12/14/2023	530.19	OUTSTANDING	ACCOUNTS_PAYA BLE		
131387 Check	7017 Pioneer Manufacturing Company	12/14/2023	109.65	OUTSTANDING	ACCOUNTS_PAYA BLE		
131388 Check	7231 Duncan, Denise	12/14/2023	132.52	OUTSTANDING	ACCOUNTS_PAYA BLE		

Check # Check Type	Vendor # Primary Name	Date	Amount	Reconcile Date Status	Void Date Type
	7268 PJ's Pizza				
131389 Check	/268 PJ'S Pizza	12/14/2023	\$ 2,400.00	OUTSTANDING	ACCOUNTS_PAYA BLE
131390 Check	7391 OCLRE	12/14/2023	170.00	OUTSTANDING	ACCOUNTS_PAYA BLE
131391 Check	7483 Croton Craft LLC	12/14/2023	2,938.25	OUTSTANDING	ACCOUNTS_PAYA BLE
131392 Check	8001 Music In Motion	12/14/2023	95.95	OUTSTANDING	ACCOUNTS_PAYA BLE
131393 Check	8551 Professional Binding Products	12/14/2023	105.09	OUTSTANDING	ACCOUNTS_PAYA BLE
131394 Check	-	12/14/2023	9,848.85	OUTSTANDING	ACCOUNTS_PAYA BLE
131395 Check	70203 Music & Arts Center	12/14/2023	300.00	OUTSTANDING	ACCOUNTS_PAYA BLE
131396 Check	70262 CDW LLC	12/14/2023	1,796.70	OUTSTANDING	ACCOUNTS_PAYA BLE
131397 Check	70820 Columbus Square Bowling Palace	12/14/2023	130.00	OUTSTANDING	ACCOUNTS_PAYA BLE
131398 Check	70836 New Albany High School	12/14/2023	55.00	OUTSTANDING	ACCOUNTS_PAYA BLE
131399 Check		12/14/2023	852.20	OUTSTANDING	ACCOUNTS_PAYA BLE
131400 Check	711113 Read, Amy	12/14/2023	49.71	OUTSTANDING	ACCOUNTS_PAYA BLE
131401 Check	723780 Direct Energy Marketing Inc., DBA: NRG Business Marketing LLC	12/14/2023	9,312.15	OUTSTANDING	ACCOUNTS_PAYA BLE
131402 Check	750257 Ohio FFA Camps, Inc.	12/14/2023	2,329.00	OUTSTANDING	ACCOUNTS_PAYA BLE
131403 Check	790326 Friends Office	12/14/2023	626.34	OUTSTANDING	ACCOUNTS_PAYA BLE
131404 Check	790622 BUCKEYE VALLEY FFA	12/14/2023	575.00	OUTSTANDING	ACCOUNTS_PAYA BLE
131405 Check	791051 Auditor of State	12/14/2023	12,792.00	OUTSTANDING	ACCOUNTS_PAYA BLE
131406 Check	791092 EDGE Document Solutions, LLC	12/14/2023	163.64	OUTSTANDING	ACCOUNTS_PAYA BLE
131407 Check	791495 Professional Speech Services	12/14/2023	300.00	OUTSTANDING	ACCOUNTS_PAYA BLE
131408 Check	791693 Ohio BCI & I	12/14/2023	479.00	OUTSTANDING	ACCOUNTS_PAYA BLE
131409 Check	792107 Great America Leasing Corp	12/14/2023	215.60	OUTSTANDING	ACCOUNTS_PAYA BLE
131410 Check	792468 Healthcare Billing Services	12/14/2023	83.98	OUTSTANDING	ACCOUNTS_PAYA BLE
131411 Check	792517 Denton, Mike	12/14/2023	341.00	OUTSTANDING	ACCOUNTS_PAYA BLE
131412 Check	792902 ELK	12/14/2023	319.50	OUTSTANDING	ACCOUNTS_PAYA
			D 40		

Check # Check Type	Vendor # Primary Name	Date	Amount Reconcile Date	Status	Void Date Type
	PROMOTIONS				BLE
131413 Check	793094 Johnson-Stuber, Christie	12/14/2023	\$ 15.33	OUTSTANDING	ACCOUNTS_PAYA BLE
131414 Check	793706 Signature Control Systems, LLC	12/14/2023	291.57	OUTSTANDING	ACCOUNTS_PAYA BLE
131415 Check	793894 United Dairy, Inc.	12/14/2023	2,019.35	OUTSTANDING	ACCOUNTS_PAYA BLE
131416 Check	793906 Valley Tire Company	12/14/2023	9,739.80	OUTSTANDING	ACCOUNTS_PAYA BLE
131417 Check		12/14/2023	2,243.94	OUTSTANDING	ACCOUNTS_PAYA BLE
131418 Check	794352 Galion High School	12/14/2023	200.00	OUTSTANDING	ACCOUNTS_PAYA BLE
131419 Check	794517 Explain My Benefits, LLC	12/14/2023	4,050.00	OUTSTANDING	ACCOUNTS_PAYA BLE
131420 Check	794520 K-12 Business Consulting, Inc.	12/14/2023	3,250.00	OUTSTANDING	ACCOUNTS_PAYA BLE
131421 Check	794548 Granville High School	12/14/2023	275.00	OUTSTANDING	ACCOUNTS_PAYA BLE
131422 Check	794588 Lakes Golf & Country Club Inc.	12/14/2023	3,718.00	OUTSTANDING	ACCOUNTS_PAYA BLE
131423 Check	794661 Westerville S. Bowling Booster	12/14/2023	375.00	OUTSTANDING	ACCOUNTS_PAYA BLE
131424 Check	794868 Palmer, Steven	12/14/2023	98.67	OUTSTANDING	ACCOUNTS_PAYA BLE
131425 Check	795039 Kavalieros , Andrea	12/14/2023	177.70	OUTSTANDING	ACCOUNTS_PAYA BLE
131426 Check	795072 E.G. Systems, LLC	12/14/2023	10,500.00	OUTSTANDING	ACCOUNTS_PAYA BLE
131427 Check	795179 Mason, Carly	12/14/2023	63.79	OUTSTANDING	ACCOUNTS_PAYA BLE
131428 Check	795283 PaySchools	12/14/2023	1,931.14	OUTSTANDING	ACCOUNTS_PAYA BLE
131429 Check	795284 Stiles, Lisa	12/14/2023	298.95	OUTSTANDING	ACCOUNTS_PAYA BLE
131430 Check	795298 Big Walnut Apparel	12/14/2023	657.18	OUTSTANDING	ACCOUNTS_PAYA BLE
131431 Check	795376 Delaware Hayes High School	12/14/2023	150.00	OUTSTANDING	ACCOUNTS_PAYA BLE
131432 Check	795502 VEX Robotics, Inc.	12/14/2023	165.56	OUTSTANDING	ACCOUNTS_PAYA BLE
131433 Check	795557 AIR Training Solutions	12/14/2023	139.85	OUTSTANDING	ACCOUNTS_PAYA BLE
131434 Check	795653 Side Effects, Inc.	12/14/2023	599.00	OUTSTANDING	ACCOUNTS_PAYA BLE
131435 Check	795786 Delaware Speech and Hearing	12/14/2023	213.75	OUTSTANDING	ACCOUNTS_PAYA BLE
131436 Check	795799 Riverside Assessments, LLC DBA: Riverside	12/14/2023	12,441.00	OUTSTANDING	ACCOUNTS_PAYA BLE

Check # Check Type	Vendor # Primary Name	Date	Amount	Reconcile Date Status	Void Date	Туре
<u> </u>	Insights	_		·		
131437 Check	795902 Concord Theatricals Corp	12/14/2023	\$ 5,460.50	VOID	12/31/2023	ACCOUNTS_PAYA BLE
131438 Check	795905 CRH OHIO LTD	12/14/2023	15.48	OUTSTANDING		ACCOUNTS_PAYA BLE
131439 Check	991318 Quadient Leasing USA, Inc.	12/14/2023	1,998.10	OUTSTANDING		ACCOUNTS_PAYA BLE
131440 Check	991546 Saathoff, Chad	12/14/2023	21.65	OUTSTANDING		ACCOUNTS_PAYA BLE
131441 Check	991578 Rea & Associates, Inc.	12/14/2023	1,388.00	OUTSTANDING		ACCOUNTS_PAYA BLE
131442 Check	991584 Hydra Aquatics, Inc.	12/14/2023	3,000.00	OUTSTANDING		ACCOUNTS_PAYA BLE
131443 Check	991599 WEX Health, Inc.	12/14/2023	948.15	OUTSTANDING		ACCOUNTS_PAYA BLE
131444 Check	991712 Parker, Francesca	12/14/2023	279.70	OUTSTANDING		ACCOUNTS_PAYA BLE
131445 Check	991737 Delaware Communications LLC; DBA: Oki Inc.	12/14/2023	10,320.00	OUTSTANDING		ACCOUNTS_PAYA BLE
131446 Check	991754 I Am Boundless, Inc.	12/14/2023	3,502.00	OUTSTANDING		ACCOUNTS_PAYA BLE
131447 Check	991800 EI US, LLC.; dba LearnWell	12/14/2023	583.56	OUTSTANDING		ACCOUNTS_PAYA BLE
131448 Check	991849 United States Awards, Inc.	12/14/2023	715.26	OUTSTANDING		ACCOUNTS_PAYA BLE
131449 Check	991872 Williams, Anthony B. DBA: Michaels Angels Transportation Services, LLC	12/14/2023	3,760.00	OUTSTANDING		ACCOUNTS_PAYA BLE
131450 Check	991878 Byahatti, Brittanie	12/14/2023	186.80	OUTSTANDING		ACCOUNTS_PAYA BLE
131451 Check	991930 ACESDiving, LLC	12/14/2023	1,532.30	OUTSTANDING		ACCOUNTS_PAYA BLE
131452 Check	991982 Hartzler Pianos, LLC	12/14/2023	125.00	OUTSTANDING		ACCOUNTS_PAYA BLE
131453 Check	992016 Oakland Nursery, Inc.	12/14/2023	275.00	OUTSTANDING		ACCOUNTS_PAYA BLE
131454 Check	992085 Penlin Seeding, Inc.	12/14/2023	6,075.00	OUTSTANDING		ACCOUNTS_PAYA BLE
131455 Check	992155 Brady, Shelby	12/14/2023	87.11	OUTSTANDING		ACCOUNTS_PAYA BLE
131456 Check	992166 Hall, Rebecca	12/14/2023	270.00	OUTSTANDING		ACCOUNTS_PAYA BLE
131457 Check	992173 Ninja De-Icer LLC	12/14/2023	3,765.98	OUTSTANDING		ACCOUNTS_PAYA BLE
131458 Check	992175 Citro, Amanda	12/14/2023	110.27	OUTSTANDING		ACCOUNTS_PAYA BLE

Disbursement Report-An Checks-20231231								
Check # Check Type	Vendor # Primary Name	Date	Amount Reconc	ile Date Status	Void Date Type			
131459 Check	992180 RJP Interpreting LLC	12/14/2023	\$ 1,495.00	OUTSTANDING	ACCOUNTS_PAYA BLE			
131460 Check	992187 Strategic Turf Systems, Inc.	12/14/2023	10,125.00	OUTSTANDING	ACCOUNTS_PAYA BLE			
131461 Check	992205 Andrews, Heather	12/14/2023	266.10	OUTSTANDING	ACCOUNTS_PAYA BLE			
131462 Check	992207 Leve 3 Financing, Inc. DBA Lumen Technologies Company	12/14/2023	1,609.81	OUTSTANDING	ACCOUNTS_PAYA BLE			
131463 Check	992213 Grywalski, Erin	12/14/2023	16.98	OUTSTANDING	ACCOUNTS_PAYA BLE			
131464 Check	794691 Central Ohio SwimAmerica	12/15/2023	20.00	OUTSTANDING	ACCOUNTS_PAYA BLE			
131465 Check	1008 Rumpke of Ohio, Inc.	12/20/2023	654.42	OUTSTANDING	ACCOUNTS_PAYA BLE			
131466 Check	1046 KE-WA-PA SALES & SERVICE	12/20/2023	1,334.62	OUTSTANDING	ACCOUNTS_PAYA BLE			
131467 Check	2503 Columbia Gas Of Ohio	12/20/2023	4,799.05	OUTSTANDING	ACCOUNTS_PAYA BLE			
131468 Check	3058 Stanton's Sheet Music, Inc.	12/20/2023	60.40	OUTSTANDING	ACCOUNTS_PAYA BLE			
131469 Check	3137 Tristar Transportation Co	12/20/2023	6,790.69	OUTSTANDING	ACCOUNTS_PAYA BLE			
131470 Check	5565 OASSA	12/20/2023	545.00	OUTSTANDING	ACCOUNTS_PAYA BLE			
131471 Check	5725 BRICKER Graydon LLP	12/20/2023	3,221.92	OUTSTANDING	ACCOUNTS_PAYA BLE			
131472 Check	6372 Cintas Corp. Location #003	12/20/2023	48.07	OUTSTANDING	ACCOUNTS_PAYA BLE			
131473 Check	6471 Cardinal Bus Sales &	12/20/2023	64,090.32	OUTSTANDING	ACCOUNTS_PAYA BLE			
131474 Check	7116 DUBLIN CITY SCHOOLS	12/20/2023	375.00	OUTSTANDING	ACCOUNTS_PAYA BLE			
131475 Check	7231 Duncan, Denise	12/20/2023	86.93	OUTSTANDING	ACCOUNTS_PAYA BLE			
131476 Check	790360 Kuhn, Charleen	12/20/2023	47.55	OUTSTANDING	ACCOUNTS_PAYA BLE			
131477 Check	790888 Matt Ryan Mobile DJ	12/20/2023	475.00	OUTSTANDING	ACCOUNTS_PAYA BLE			
131478 Check	790923 Semple Math, Inc.	12/20/2023	1,319.84	OUTSTANDING	ACCOUNTS_PAYA BLE			
131479 Check	792244 Castiglione, Kim	12/20/2023	119.96	OUTSTANDING	ACCOUNTS_PAYA BLE			
131480 Check	792275 FRANK, ALAN	12/20/2023	194.21	OUTSTANDING	ACCOUNTS_PAYA BLE			
131481 Check	793078 Truax, Megan (reimbursements)	12/20/2023	81.75	OUTSTANDING	ACCOUNTS_PAYA BLE			
131482 Check	793097 Desormeaux, Penny	12/20/2023	202.77	OUTSTANDING	ACCOUNTS_PAYA BLE			

	Disbuisein	епт кероі	t-All Checks-20231	231		
Check # Check Type	Vendor # Primary Name	Date	Amount Reconcil	e Date Status	Void Date	Туре
131483 Check	793723 Roberto, Laura	12/20/2023	\$ 399.98	OUTSTANDING		ACCOUNTS_PAYA BLE
131484 Check	793732 Jet's Pizza	12/20/2023	990.00	OUTSTANDING		ACCOUNTS_PAYA BLE
131485 Check	793894 United Dairy, Inc.	12/20/2023	3,938.62	OUTSTANDING		ACCOUNTS_PAYA BLE
131486 Check	794319 Welch, Hope	12/20/2023	192.43	OUTSTANDING		ACCOUNTS_PAYA BLE
131487 Check	794587 The College Board	12/20/2023	1,188.55	OUTSTANDING		ACCOUNTS_PAYA BLE
131488 Check	794792 Game One	12/20/2023	150.00	OUTSTANDING		ACCOUNTS_PAYA BLE
131489 Check	794951 Powell, Nicholas P.	12/20/2023	51.21	OUTSTANDING		ACCOUNTS_PAYA BLE
131490 Check	795298 Big Walnut Apparel	12/20/2023	1,698.50	OUTSTANDING		ACCOUNTS_PAYA BLE
131491 Check		12/20/2023	281.25	OUTSTANDING		ACCOUNTS_PAYA BLE
131492 Check	795345 Access 2 Interpreters, LLC	12/20/2023	211.31	OUTSTANDING		ACCOUNTS_PAYA BLE
131493 Check		12/20/2023	250.00	OUTSTANDING		ACCOUNTS_PAYA BLE
131494 Check	795548 Reach Educational Services	12/20/2023	20,160.00	OUTSTANDING		ACCOUNTS_PAYA BLE
131495 Check	795685 US Bank National Association	12/20/2023	6,040.21	OUTSTANDING		ACCOUNTS_PAYA BLE
131496 Check	795814 Nauman, Heather	12/20/2023	32.47	OUTSTANDING		ACCOUNTS_PAYA BLE
131497 Check	795857 Plummer, Justin A	12/20/2023	67.14	OUTSTANDING		ACCOUNTS_PAYA BLE
131498 Check	991546 Saathoff, Chad	12/20/2023	15.99	OUTSTANDING		ACCOUNTS_PAYA BLE
131499 Check	991800 EI US, LLC.; dba LearnWell	12/20/2023	64.84	OUTSTANDING		ACCOUNTS_PAYA BLE
131500 Check	991856 Maxim Healthcare Staffing Services Inc.	12/20/2023	3,081.00	OUTSTANDING		ACCOUNTS_PAYA BLE
131501 Check	991904 Brechbuhler Scales, Inc.	12/20/2023	401.40	OUTSTANDING		ACCOUNTS_PAYA BLE
131502 Check	991921 Horton, Christyne	12/20/2023	447.91	OUTSTANDING		ACCOUNTS_PAYA BLE
131503 Check	991948 Transfinder Corportaion	12/20/2023	34,018.00	OUTSTANDING		ACCOUNTS_PAYA BLE
131504 Check	991980 S&S Midwest Fire Protection LLC	12/20/2023	727.00	OUTSTANDING		ACCOUNTS_PAYA BLE
131505 Check		12/20/2023	3,500.00	OUTSTANDING		ACCOUNTS_PAYA BLE
131506 Check	992086 The Meeting Connection	12/20/2023	630.00	VOID	12/20/2023	ACCOUNTS_PAYA BLE
131507 Check		12/20/2023	88.49	OUTSTANDING		BLE ACCOUNTS_PAYA
			Daga 11			

Check # Check Type	Vendor # Primary Name	Date	Amount	Reconcile Date Status	Void Date Type
	В.				BLE
131508 Check	992157 Safeware, Inc.	12/20/2023	\$ 174,132.42	OUTSTANDING	ACCOUNTS_PAYA BLE
131509 Check	992163 Great Minds PBC	12/20/2023	44,783.40	OUTSTANDING	ACCOUNTS_PAYA BLE
131510 Check	992166 Hall, Rebecca	12/20/2023	270.00	OUTSTANDING	ACCOUNTS_PAYA BLE
131511 Check	992215 SanFillipo, Cooper Anthony	12/20/2023	108.00	OUTSTANDING	ACCOUNTS_PAYA BLE
131512 Check	992218 Travis J Rles, DBA Above the Light Photography	: 12/20/2023	840.00	OUTSTANDING	ACCOUNTS_PAYA BLE
131513 Check	992219 Whiting, Rober E.	12/20/2023	28.50	OUTSTANDING	ACCOUNTS_PAYA BLE
131514 Check	2503 Columbia Gas Of Ohio	12/20/2023	207.01	OUTSTANDING	ACCOUNTS_PAYA BLE
131515 Check	992086 The Meeting Connection	12/20/2023	630.00	OUTSTANDING	ACCOUNTS_PAYA BLE
Grand Total			\$ 4,609,854.14		



COMPARISON OF FISCAL YEAR 2024 YTD APPROPRIATIONS WITH FISCAL YTD ACTUAL -ALL FUNDS (EXCLUDING GENERAL FUND)

AND

INVESTMENT REPORT FOR ALL FUNDS

Notes	BOE Temporary Appropriation	09/15/2023 First Amendment	BOE Approved Appropriation	Prior FY Encumbrance	FYTD Expendable	FYTD Expenditures	Current Encumbrances	Unencumbered Balance	Unencumbered Percent						
001 - GENERAL FUND	51,874,312	-	51,874,312	612,827	52,487,138	25,343,838	2,983,755	24,159,545	46%						
002 - BOND RETIREMENT	8,790,314	115,617	8,905,931	-	8,905,931	6,427,917	2,414,294	63,720	1%						
003 - PERMANENT IMPROVEMENT	2,810,835	-	2,810,835	277,011	3,087,846	917,811	995,057	1,174,978	38%						
004 - BUILDING IMPROVEMENT	609,000	-	609,000	796,505	1,405,505	270,670	786,828	348,007	25%						
006 - FOOD SERVICE	2,142,793	-	2,142,793	18,387	2,161,180	901,641	333,985	925,554	43%						
014 - ROTARY-INTERNAL SERVICES	25,000	-	25,000	-	25,000	1,189	22,921	890	4%						
018 - PUBLIC SCHOOL SUPPORT	128,700	1,100	129,800	7,662	137,462	44,848	19,861	72,753	53%						
019 - OTHER GRANT	6,267	130	6,397	-	6,397	320	8,802	(2,725)	-43%						
022 - DISTRICT AGENCY	233,527	12,000	245,527	3,630	249,158	40,370	10,062	198,726	80%						
070 - CAPITAL PROJECTS	52,316	-	52,316	-	52,316	-	-	52,316	100%						
200 - STUDENT MANAGED ACTIVITY	135,781	6,300	142,081	14,082	156,163	57,984	79,601	18,578	12%						
300 - DISTRICT MANAGED STUDENT ACTIVITY	524,191	3,193	527,383	7,223	534,606	348,553	76,805	109,248	20%						
401 - AUXILLIARY SERVICES	451,182	-	451,182	157,545	608,727	341,133	96,876	170,718	28%						
439 - EARLY CHILDHOOD EDUCATION		276,250	276,250	-	276,250	-	-	276,250	100%						
451 - DATA COMMUNICATION FUND	12,600	-	12,600	-	12,600	-	-	12,600	100%						
467 - STUDENT WELLNESS AND SUCCESS	-	-	-	-	-	-	-	-							
499 - MISCELLANEOUS STATE GRANT FUND	349,758	-	349,758	6,860	356,618	124,381	201,322	30,915	9%						
507 - ESSER FUND	1,172,062	-	1,172,062	252,994	1,425,056	781,103	3,990	639,963	0%						
516 - IDEA PART-B GRANT	1,090,302	68,787	1,159,089	78,981	1,238,070	499,085	134,274	604,711	49%						
551 LIMITED ENGLISH PROFICIENCY	10,791	1,436	12,226	-	12,226	4,238	3,148	4,840	40%						
572 - TITLE I	165,297	(6,411)	158,886	-	158,886	81,789	-	77,096	49%						
584 - TITLE IV ACADEMIC ENRICHMENT	26,630	3,680	30,310	-	30,310	13,943	50	16,317	54%						
587 - EARLY CHILDHOOD SPECIAL EDUCATION GRANT	26,592	523	27,116	-	27,116	12,051	-	15,064	56%						
590 - TITLE II-A IMPROVING TEACHER QUALITY	88,034	5,509	93,543	11,831	105,375	24,352	10,405	70,617	67%						
599 - MISCELLANEOUS FEDERAL GRANTS									100%						
TOTAL ALL FUNDS	18,851,973	488,114	19,340,086	1,632,711	20,972,798	10,893,379	5,198,282	4,881,137	23%						
# - The accounts have adequate current or anticipated resources	70,726,284 and appropriation modifi	cations will be mad	71,214,398 de to account for this	2,245,538 and other necessary	73,459,936 appropriations.	36,237,217	8,182,037	70,726,284 71,214,398 2,245,538 73,459,936 36,237,217 8,182,037 29,040,682 # - The accounts have adequate current or anticipated resources and appropriation modifications will be made to account for this and other necessary appropriations.							

# - The accounts have adequate current or anticipated resources and appropriation modifications will be made to account for this and other necessary appropriations.

#### BIG WALNUT LOCAL SCHOOL DISTRICT INVESTMENT PORTFOLIO December 31, 2023

	De	ecember $31, 20$	123				
Institution	Instrument Type	Cost Basis	<u>Purchase</u> Date	<u>Yield</u> <u>Rate</u>	Maturity Date	<u>Days to</u> Maturity	<u>Est. Interest</u> <u>Remaining</u>
INTERIM FUNDS - General Operating Funds	<u>instrument rype</u>		Date	<u>nato</u>	<u>Maturity Buto</u>	matanty	<u>itornannig</u>
Fifth Third Securities, Inc Investments							
5) U.S. Treasury Note	U.S. Treasurer	\$520,019.53	12/15/2021	0.65%	12/31/2023	0	\$3,671.8
6) U.S. Treasury Note	U.S. Treasurer	\$511,816.41	12/15/2021	0.81%	6/30/2024	182	\$7,652.9
7) U.S. Treasury Note	U.S. Treasurer	\$394,556.25	12/15/2021	0.88%	9/15/2024	259	\$9,193.7
U.S. Treasury Note	U.S. Treasurer	\$496,210.94	11/9/2023	4.38%	10/31/2024	305	\$21,875.0
U.S. Treasury Note	U.S. Treasurer	\$496,425.78	11/9/2023	4.50%	11/30/2024	335	\$22,500.0
U.S. Treasury Note	U.S. Treasurer	\$494,726.56	11/9/2023	4.25%	12/31/2024	366	\$21,250.0
U.S. Treasury Note	U.S. Treasurer	\$494,238.28	11/9/2023	4.13%	1/31/2025	397	\$20,625.0
U.S. Treasury Note	U.S. Treasurer	\$198,750.00	11/9/2023	4.63%	2/28/2025	425	\$9,250.0
Fifth Third Investment Total Subt	otal	\$3,606,743.75 +					
RedTree Investment Group - Investments							
City National Bank	Certificates of Deposit	\$243,756.00 +	11/23/2022	4.85%	11/25/2024	330	\$23,654.5
Univest Bank & Trust Co	•				12/30/2024		\$23,054.5
	Certificates of Deposit	\$248,751.00 +		4.40%		365	
Royal Bank of Canada (RBC)	Commercial Paper	\$962,247.78 +		5.79%	2/29/2024	60	\$0.0 \$0.0
National Bank of Canada	Commercial Paper	\$484,373.06 +		5.75%	1/31/2024	31	\$0.C
JP Morgan	Commercial Paper	\$958,000.00 +		5.85%	4/1/2024	92	\$0.0
Bank of Montreal	Commercial Paper	\$478,737.50 +		5.92%	4/5/2024	96	\$0.C
MUFG Bank	Commercial Paper	\$479,047.92 +		5.90%	4/5/2024	96	\$0.0
Natixis NY	Commercial Paper	\$239,563.20 +		5.90%	4/5/2024	96	\$O.C
TD USA	Commercial Paper	\$478,775.00 +		5.91%	4/8/2024	99	\$O.C
Canadian Imp Holding	Commercial Paper	\$239,425.00 +	7/24/2023	5.89%	4/19/2024	110	\$O.C
MUFG Bank	Commercial Paper	\$239,428.89 +	7/26/2023	5.93%	4/19/2024	110	\$0.0
Bank of America	Commercial Paper	\$240,500.00 +	10/4/2023	5.93%	5/31/2024	152	\$0.0
Natixis NY	Commercial Paper	\$478,978.61 +	9/11/2023	5.94%	6/3/2024	155	\$0.0
TD USA	Commercial Paper	\$239,481.25 +	9/7/2023	5.86%	6/3/2024	155	\$O.C
Bank of America	Commercial Paper	\$240,381.25 +	10/5/2023	5.93%	6/4/2024	156	\$O.C
MUFG Bank	Commercial Paper	\$190,160.48 +	12/29/2023	5.49%	6/13/2024	165	\$0.0
Toyota Motor Credit	Commercial Paper	\$239,464.18 +	10/3/2023	5.89%	6/28/2024	180	\$0.0
Natixis NY	Commercial Paper	\$240,488.06 +		5.88%	7/1/2024	183	\$0.0
Bank of America	Commercial Paper	\$344,747.70 +		5.92%	7/12/2024	194	\$0.0
Bank of America	Commercial Paper	\$479,637.50 +		5.66%	8/26/2024	239	\$0.0
2) City of Farview Park	Municipal Bond	\$0.00	7/1/2021	0.35%	12/1/2023	-30	\$165,858.8
Federal Farm Credit Bank	U.S. Gov't Agency Note	\$229,650.40 +		5.39%	9/26/2024	270	\$0.C
3) Federal Home Loan Bank	U.S. Gov't Agency Note	\$150,000.00 +		0.40%	6/28/2024	180	\$1,095.C
4) Federal Home Loan Bank	U.S. Gov't Agency Note	\$150,000.00 +		0.40%	8/26/2024	239	\$1,095.0
Federal Farm Credit Bank	U.S. Gov't Agency Note	\$134,046.50 +		4.25%	9/30/2025	639	\$14,343.7
Federal Home Loan Bank	U.S. Gov't Agency Note	\$189,910.70 +		4.75%	3/8/2024	68	\$9,025.0
Federal Home Loan Bank	U.S. Gov't Agency Note	\$250,000.00 +		5.00%	1/26/2024	26	\$12,361.1
Federal Farm Credit Bank	U.S. Gov't Agency Note	\$298,137.00 +		3.88%	3/30/2026	820	\$34,875.0
Federal Home Loan Bank	U.S. Gov't Agency Note	\$200,000.00 +		6.00%	4/26/2027	1212	
Federal Home Loan Bank	U.S. Agency Notes	\$307,536.90 +		5.53%	3/25/2026	815	
1) U.S. Treasury Note	U.S. Treasurer	\$249,658.20 +	6/30/2021	0.42%	4/15/2024	106	\$1,875.0
Government Debt - Federal Agen		\$10,014,884.08					
ash Accounts	ol / · · · · · ·					-	
1) First Commonwealth Bank	Checking - SM	\$229,273.06 +		0.06%	1/1/2024	1	\$0.3
2) Federated Govt Obligations Is	Money Market	\$70,493.34 +		2.10%	1/1/2024	1	\$4.0
<ol><li>First American Obligations Fund</li></ol>	Money Market	\$7,046.12 +		2.10%	1/1/2024	1	\$0.4
4) Star Ohio - General	Money Market	\$10,489,167.89 +	12/31/2023	2.28%	1/1/2024	1	\$655.2
Cash Account Subtotal		\$10,795,980.41					
otal Interim Funds		\$24,417,608.24					
CTIVE FUNDS - General Operating Funds							
1) First Commonwealth Bank	Checking - General	\$11,740,496.07 +		0.02%	1/1/2024	1	\$6.4
2) First Commonwealth Bank	Checking - Payroll	\$168,408.24 +	12/31/2023	0.00%	1/1/2024	1	\$0.0
otal Active Funds		\$11,908,904.31					
otal Active and Interim Funds - General Op	erating	\$36,326,512.55		2.42%		84	\$4,983,731.4
	J			,,,			. ,

#### BIG WALNUT LOCAL SCHOOL DISTRICT CONSTRUCTION - INVESTMENT PORTFOLIO December 31, 2023

Institution	Instrument Type	Cost Basis	<u>Purchase</u> <u>Date</u>	<u>Yield</u> Rate	<u>Maturity</u> <u>Date</u>	<u>Days to</u> Maturity	<u>Est. Earnings</u> <u>Remaining</u>
May 2019 - Bond Proceeds							
8) First American Treasury Obligations Fund	Money Market	\$947,312.95 ··	+ 12/31/2023	2.10%	1/1/2024	1	\$54.50
9) Star Ohio - Construction Fund	Money Market	\$88,040.11	+ 12/31/2023	2.28%	1/1/2024	1	\$5.50
Subtotal		\$1,035,353.06					
Total May 2019 - Bond Proceeds		\$1,035,353.06					
Grand Total Construction Proceeds		\$1,035,353.06		2.12%		1	\$5,010,060.00

#### BIG WALNUT LOCAL SCHOOL DISTRICT INVESTMENT EARNINGS REVENUE December 31, 2023

Fund	Month to Date	Year to Date
General Fund (001)	\$140,836.28	\$686,668.96
Building Project Fund (004-9017)	\$4,397.34	\$48,295.60
Food Service Fund (006)	\$3,173.72	\$15,055.80
Sunbury Meadows CDA (022-9200)	\$96.96	\$457.06
Auxillary Services Fund (401)	\$330.96	\$1,878.35
Total All Funds	\$148,835.26	\$752,355.77

Thank you for your review of the December 2023 Big Walnut Local School District Financial Report.



Big Walnut Local School District 110 Tippett Court Sunbury, OH 43074