Big Walnut Local School District

Monthly Financial Report

for the month ended January 31, 2024



Prepared By: Darren Jenkins Treasurer

Table of Contents

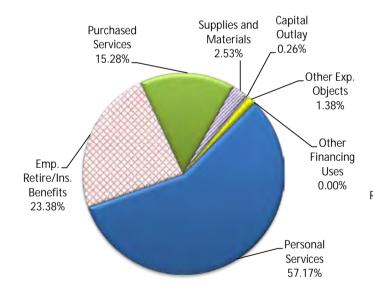
<u>Description</u>	<u>Page</u>
Pie Chart of Estimated Revenue and Expenditures for fiscal years 2023-24 and 2013-14	1
Comparison of Fiscal Year 2024 YTD Estimated Revenue and Expenditures with Fiscal Year 2024 YTD Actuals	2
Variance Analysis	
Comparison of Monthly Ending Cash Balances	4 & 5
Comparison of Monthly and Total Revenues & Other Financing Sources	6 & 7
Comparison of Monthly and Total General Property Tax (Real Estate)	8 & 9
Comparison of Monthly and Total Tangible Personal Property Tax (PUPP)	10 & 11
Comparison of Monthly and Total Income Tax	12 & 13
Comparison of Monthly and Total State Grants-in-Aid (Unrestricted & Restricted)	14 & 15
Comparison of Monthly and Total State Property Tax Allocations	16 & 17
Comparison of Monthly and Total Other Revenues & Other Financing Sources	18 & 19
Comparison of Monthly and Total Expenditures & Other Financing Uses	20 & 21
Comparison of Monthly and Total Personal Services (Salaries & Wages)	22 & 23
Comparison of Monthly and Total Employees' Retirement/Insurance Benefits	24 & 25
Comparison of Monthly and Total Purchased Services	26 & 27
Comparison of Monthly and Total Supplies and Materials	28 & 29
Comparison of Monthly and Total Capital Outlay	30 & 31
Comparison of Monthly and Total Other Expenditure Objects & Other Financing Uses	32 & 33
All Funds Reports	
Receipts, Expenditures and Fund Balances All Funds (Fund Report)	35
Summary Check Register (Disbursement Report)	36 - 47
Comparison of Fiscal Year 2024 YTD Appropriations with Fiscal YTD Actual Expenditures – All Funds (excluding General Fund)	49
Investments - All Funds	50 - 52



EST. GENERAL FUND REVENUE FY24 \$57,196,300

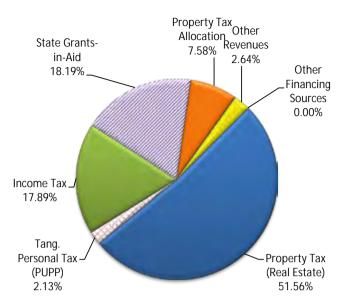
Other Property Tax State Grants-Revenues Allocation in-Aid 4.64% 5.92% 12.63% Other Financing Sources 0.17% Income Tax. 22.48% Tang. Personal Tax Property Tax (PUPP) (Real Estate) 7.82% 46.33%

EST. GENERAL FUND EXPENDITURES FY24 \$51,522,171

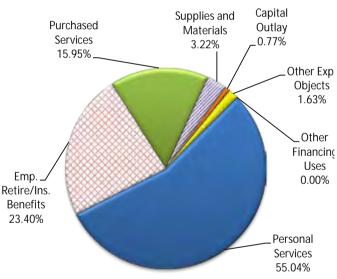


Enrollment FY 2024 4,281 as of 8/17/2022

EST. GENERAL FUND REVENUE FY14 \$30,203,662



EST. GENERAL FUND EXPENDITURES FY14 \$29,020,690



FY 2014 % Change 3,150 35.90%

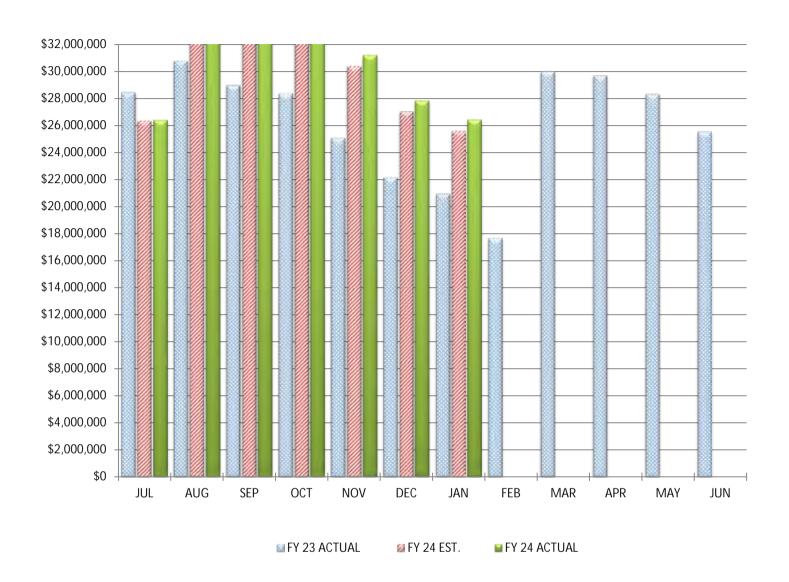
COMPARISON OF FISCAL YEAR 2024 YEAR-TO-DATE ESTIMATED REVENUES AND EXPENDITURES WITH FISCAL YEAR 2024 YEAR-TO-DATE ACTUALS GENERAL & REQUIRED DEBT SERVICE FUNDS ONLY

CATEGORY	FY 24 EST.	FY 24 ACTUAL	VARIANCE	PERCENTAGE
Revenues				
General Property Tax (Real Estate)	\$11,567,069	\$11,481,688	(\$85,381)	-0.7%
Tangible Personal Property (PUPP)	2,232,568	2,229,802	(2,766)	-0.1%
Income Tax	8,852,593	8,233,134	(619,459)	-7.0%
Unrestricted State Grants-in-Aid	3,942,696	4,274,908	332,212	8.4%
Restricted State Grants-in-Aid	221,338	52,625	(168,713)	-76.2%
Property Tax Allocation (Reimb.)	1,658,336	1,620,481	(37,855)	-2.3%
All Other Revenues	1,589,147	2,390,181	801,034	50.4%
Total Revenues	30,063,747	30,282,818	219,072	0.7%
Other Financing Sources				
Advances-In	\$0	\$0	\$0	0.0%
All Other Financing Sources	8,800	4,874	(3,926)	-44.6%
Total Other Financing Sources	8,800	4,874	(3,926)	-44.6%
Total Revenues & Other Fin. Sources	\$30,072,547	\$30,287,693	\$215,146	0.7%
Expenditures				
Personal Services (Salaries & Wages)	\$17,000,547	\$16,870,545	(\$130,002)	-0.8%
Retirement/Insurance Benefits	7,044,199	6,800,836	(243,363)	-3.5%
Purchased Services	4,245,139	3,868,658	(376,481)	-8.9%
Supplies and Materials	1,207,160	1,248,621	41,461	3.4%
Capital Outlay	130,689	207,144	76,455	58.5%
Other Expenditure Objects	413,521	416,925	3,404	0.8%
Total Expenditures	30,041,255	29,412,730	(628,525)	-2.1%
Other Financing Uses				
Operating Transfers-Out	\$0	\$0	\$0	0.0%
Advances-Out	0	0	0	0.0%
All Other Financing Uses	0	0	0	0.0%
Total Other Financing Uses	\$0	\$0	\$0	0.0%
Total Expenditures & Other Fin. Uses	\$30,041,255	\$29,412,730	(\$628,525)	-2.1%
Excess of Revenues & Other Fin.				
Sources over (under) Expenditures &				
Other Fin. Uses	\$31,292	\$874,963	\$843,671	2696.1%
Beginning Cash Balance July 1	\$25,566,322	\$25,566,322	\$0	0.0%
Ending Cash Balance	\$25,597,614	\$26,441,285	\$843,671	3.3%
Estimated Encumbrances	\$0	\$2,591,675	(\$2,591,675)	
Unreserved Fund Balance	\$25,597,614	\$23,849,610	(\$1,748,004)	



VARIANCE ANALYSIS - GENERAL FUND

COMPARISON OF MONTHLY ENDING CASH BALANCES

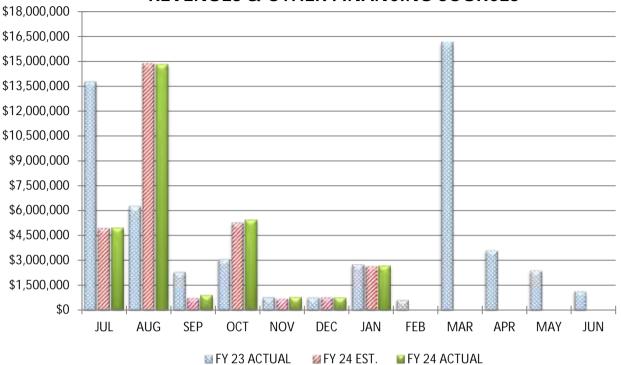


COMPARISON OF MONTHLY ENDING CASH BALANCES

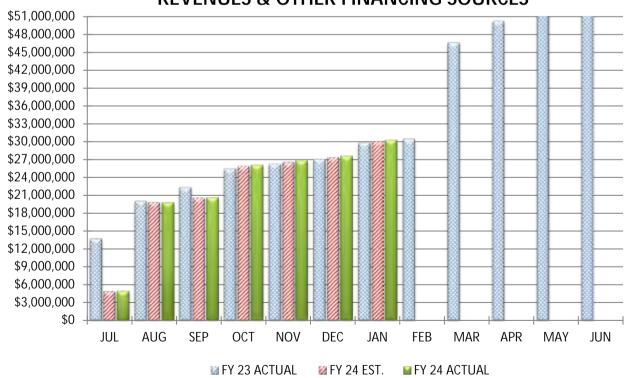
January 31, 2024

Actual Cash Balance		\$26,441,285
Estimated Cash Balance		\$25,597,614
Variance From Estimate	OVER	\$843,671
Percent Variance From Estimate	OVER	3.30%
Previous Year Cash Balance		\$20,991,394

COMPARISON OF TOTAL MONTHLY REVENUES & OTHER FINANCING SOURCES



COMPARISON OF TOTAL YEAR-TO-DATE REVENUES & OTHER FINANCING SOURCES

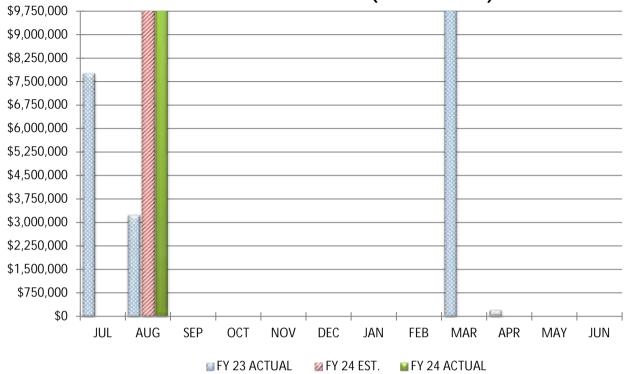


COMPARISON TOTAL REVENUES & OTHER FINANCING SOURCES

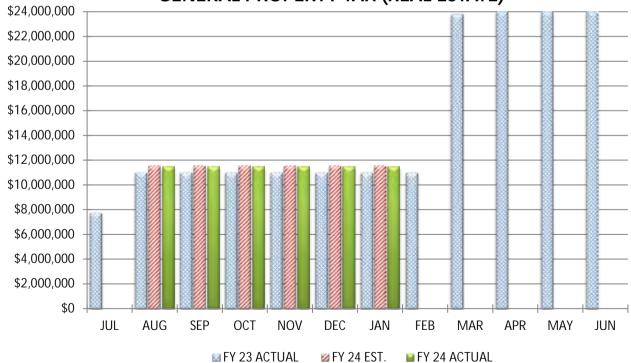
January 31, 2024

		MONTH		YEAR-TO-DATE
Actual Receipts		\$2,671,744		\$30,287,693
Estimated Receipts		\$2,674,306		\$30,072,547
Variance From Estimate	UNDER	(\$2,562)	OVER	\$215,146
Variance From Estimate	UNDER	-0.10%	OVER	0.72%
Actual Prior Year		\$2,786,592		\$29,875,942
Total 2023-2024 Estimate				\$57,196,300
Percent Of Total Estimate Re	eceived			52.95%
Percent Of Budget Year Com	npleted	7 1	Months	58.33%

COMPARISON OF TOTAL MONTHLY GENERAL PROPERTY TAX (REAL ESTATE)



COMPARISON OF TOTAL YEAR-TO-DATE GENERAL PROPERTY TAX (REAL ESTATE)

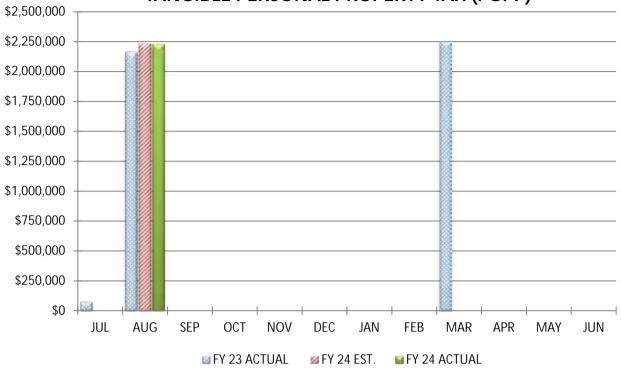


COMPARISON OF GENERAL PROPERTY TAX (REAL ESTATE)

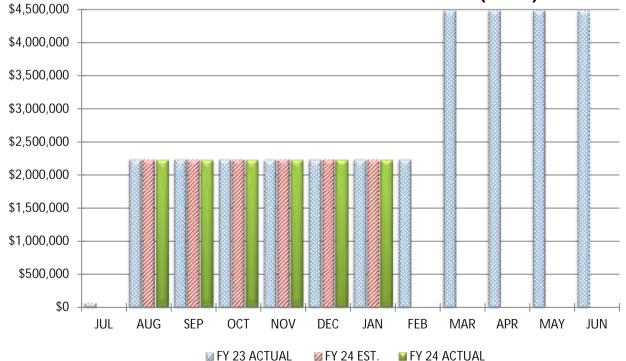
January 31, 2024

	MONTH	_	YEAR-TO-DATE
Actual Real Estate Tax Receipts	\$0		\$11,481,688
Estimated Real Estate Tax Receipts	\$0		\$11,567,069
Variance From Estimate	\$0	UNDER	(\$85,381)
Variance From Estimate	0.00%	UNDER	-0.74%
Actual Prior Year	\$0		\$11,028,971
Total 2023-2024 Estimate			\$26,501,573
Percent Of Total Estimate Received			43.32%
Percent Of Budget Year Completed	7	months	58.33%

COMPARISON OF TOTAL MONTHLY TANGIBLE PERSONAL PROPERTY TAX (PUPP)



COMPARISON OF TOTAL YEAR-TO-DATE TANGIBLE PERSONAL PROPERTY TAX (PUPP)

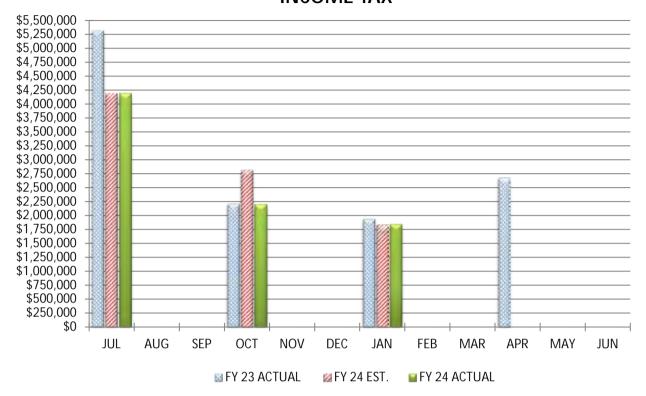


COMPARISON OF TANGIBLE PERSONAL PROPERTY TAX (PUPP)

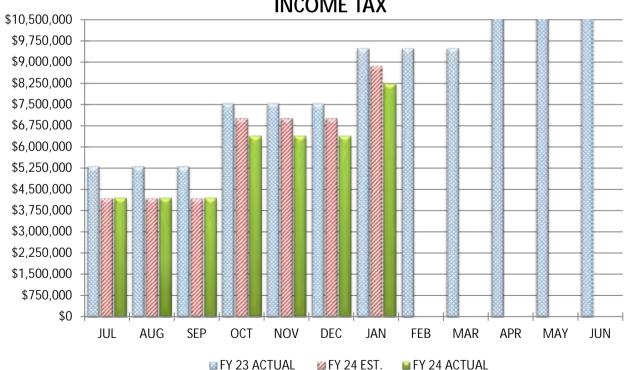
January 31, 2024

	MONTH		YEAR-TO-DATE
Actual PUPP Tax Receipts	\$0		\$2,229,802
Estimated PUPP Tax Receipts	\$0		\$2,232,568
Variance From Estimate	\$0	UNDER	(\$2,766)
Variance From Estimate	0.00%	UNDER	-0.12%
Actual Prior Year	\$0		\$2,241,402
Total 2023-2024 Estimate			\$4,474,344
Percent Of Total Estimate Received			49.84%
Percent Of Budget Year Completed	7	months	58.33%

COMPARISON OF TOTAL MONTHLY INCOME TAX



COMPARISON OF TOTAL YEAR-TO-DATE INCOME TAX

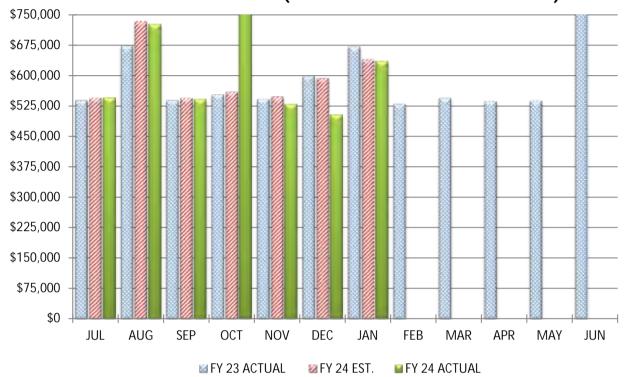


COMPARISON OF INCOME TAX

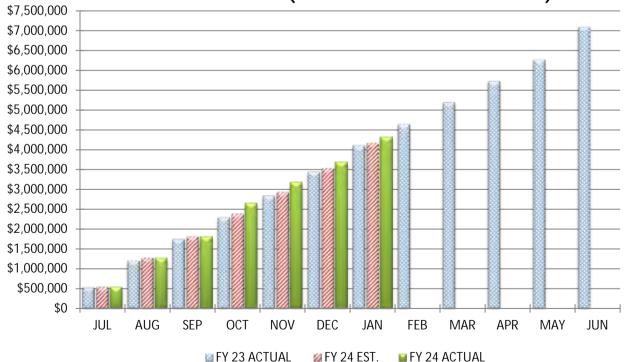
January 31, 2024

		MONTH		YEAR-TO-DATE
Actual State Receipts		\$1,842,932		\$8,233,134
Estimated State Receipts		\$1,840,671		\$8,852,593
Variance From Estimate	OVER	\$2,261	UNDER	(\$619,459)
Variance From Estimate	OVER	0.12%	UNDER	-7.00%
Actual Prior Year		\$1,949,957		\$9,489,660
Total 2023-2024 Estimate				\$12,860,456
Percent Of Total Estimate Rec	eived			64.02%
Percent Of Budget Year Comp	leted	7 1	months	58.33%

COMPARISON OF TOTAL MONTHLY STATE GRANTS-IN-AID (UNRESTRICTED & RESTRICTED)



COMPARISON OF TOTAL YEAR-TO-DATE STATE GRANTS-IN-AID (URESTRICTED & RESTRICTED)

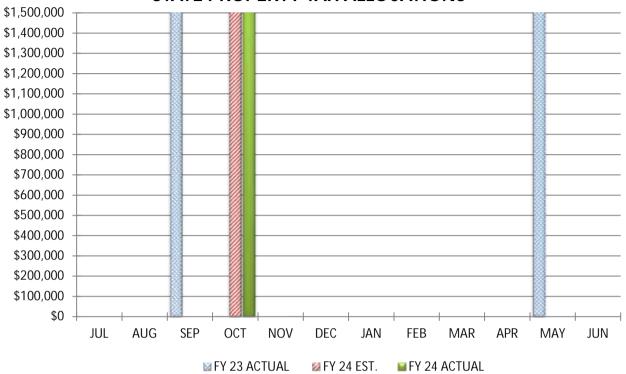


COMPARISON OF STATE GRANTS-IN-AID (UNRESTRICTED & RESTRICTED)

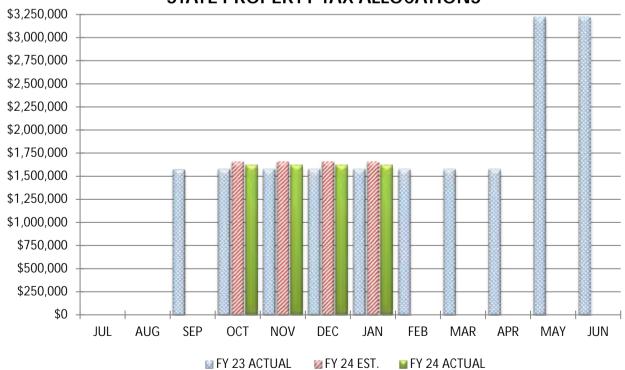
January 31, 2024

	_	MONTH		YEAR-TO-DATE
Actual State Receipts		\$635,273		\$4,327,533
Estimated State Receipts		\$639,635		\$4,164,034
Variance From Estimate	UNDER	(\$4,362)	OVER	\$163,499
Variance From Estimate	UNDER	-0.68%	OVER	3.93%
Actual Prior Year		\$672,044		\$4,121,024
Total 2023-2024 Estimate				\$7,223,917
Percent Of Total Estimate Rec	eived			59.91%
Percent Of Budget Year Comp	leted	7	months	58.33%

COMPARISON OF TOTAL MONTHLY STATE PROPERTY TAX ALLOCATIONS



COMPARISON OF TOTAL YEAR-TO-DATE STATE PROPERTY TAX ALLOCATIONS

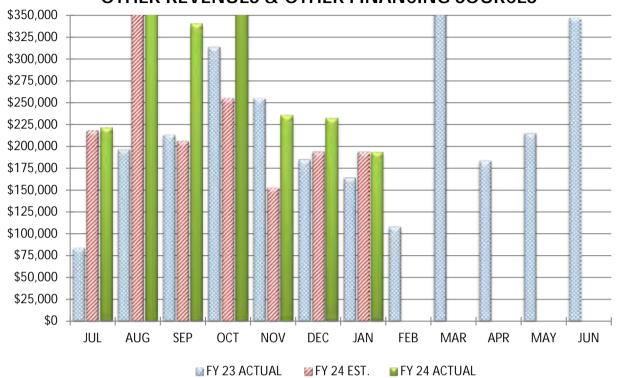


COMPARISON OF STATE PROPERTY TAX ALLOCATIONS

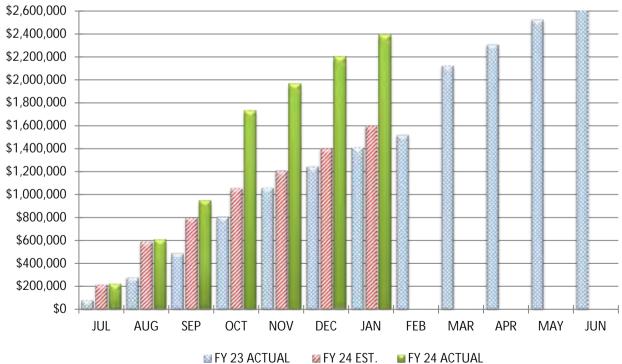
January 31, 2024

	MONTH		YEAR-TO-DATE
Actual Tax Allocation Receipts	\$0		\$1,620,481
Estimated Tax Allocation Receipts	\$0		\$1,658,336
Variance From Estimate	\$0	UNDER	(\$37,855)
Variance From Estimate	0.00%	UNDER	-2.28%
Actual Prior Year	\$0		\$1,580,802
Total 2023-2024 Estimate			\$3,387,624
Percent Of Total Estimate Received			47.84%
Percent Of Budget Year Completed	7	months	58.33%

COMPARISON OF TOTAL MONTHLY OTHER REVENUES & OTHER FINANCING SOURCES



COMPARISON OF TOTAL YEAR-TO-DATE OTHER REVENUES & OTHER FINANCING SOURCES

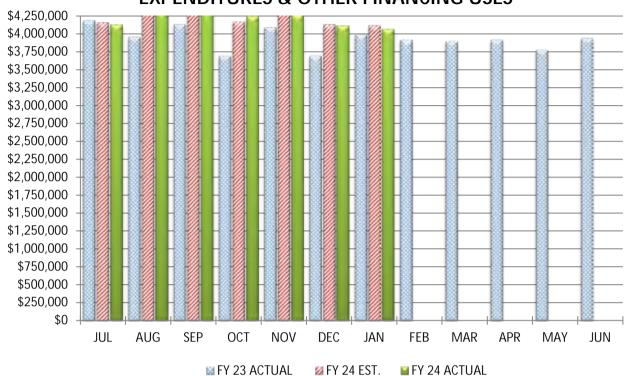


COMPARISON OF OTHER REVENUES & OTHER FINANCING SOURCES

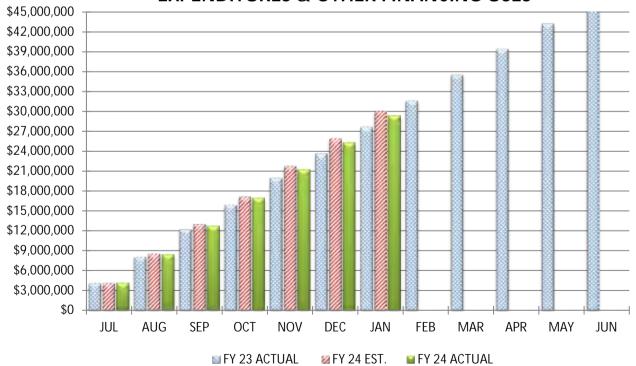
January 31, 2024

		MONTH		YEAR-TO-DATE
Actual Other Receipts		\$193,539		\$2,395,055
Estimated Other Receipts		\$194,000		\$1,597,947
Variance From Estimate	UNDER	(\$461)	OVER	\$797,108
Variance From Estimate	UNDER	-0.24%	OVER	49.88%
Actual Prior Year		\$164,591		\$1,414,083
Total 2023-2024 Estimate				\$2,748,386
Percent Of Total Estimate Rec	ceived			87.14%
Percent Of Budget Year Comp	oleted	7 1	months	58.33%

COMPARISON OF TOTAL MONTHLY EXPENDITURES & OTHER FINANCING USES



COMPARISON OF TOTAL YEAR-TO-DATE EXPENDITURES & OTHER FINANCING USES

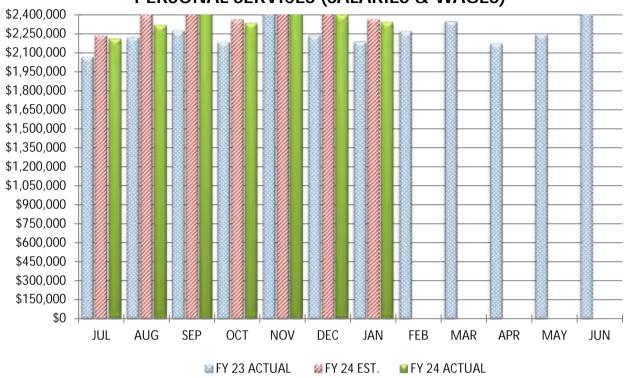


COMPARISON OF TOTAL EXPENDITURES & OTHER FINANCING USES

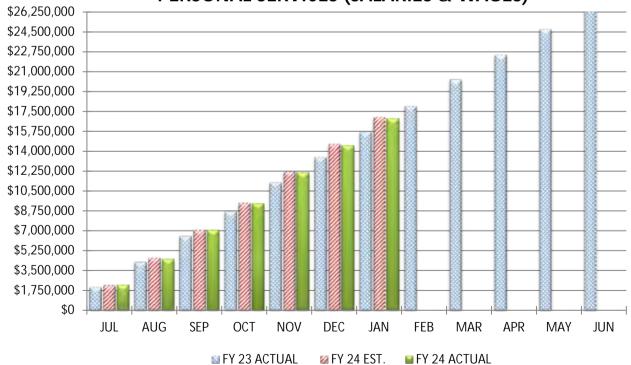
January 31, 2024

	_	MONTH		YEAR-TO-DATE
Actual Expenditures		\$4,068,892		\$29,412,730
Estimated Expenditures		\$4,119,242		\$30,041,255
Variance From Estimate	UNDER	(\$50,350)	UNDER	(\$628,525)
Variance From Estimate	UNDER	-1.22%	UNDER	-2.09%
Actual Prior Year		\$3,990,968		\$27,743,020
Total 2023-2024 Estimate				\$51,522,171
Percent Of Total Estimate Spe	ent			57.09%
Percent Of Budget Year Comp	oleted	7	months	58.33%

COMPARISON OF TOTAL MONTHLY PERSONAL SERVICES (SALARIES & WAGES)



COMPARISON OF TOTAL YEAR-TO-DATE PERSONAL SERVICES (SALARIES & WAGES)

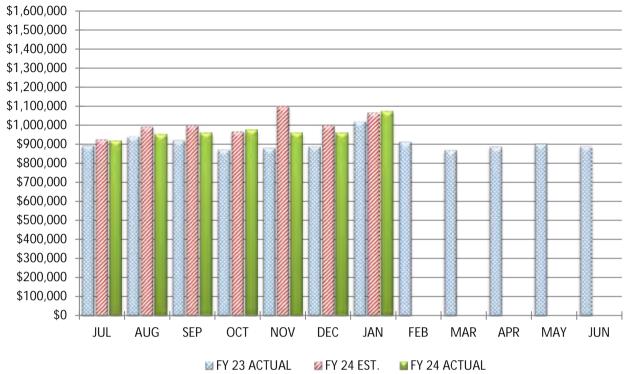


COMPARISON OF PERSONAL SERVICES (SALARIES & WAGES)

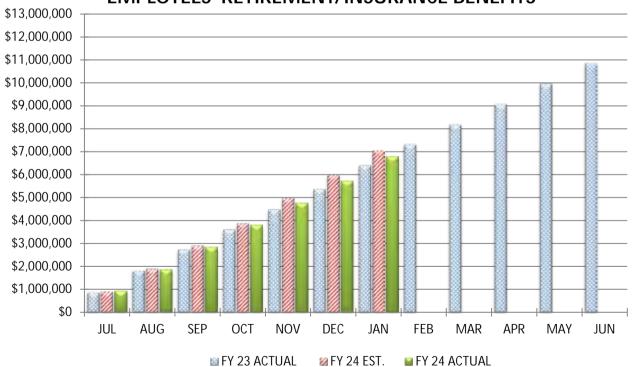
January 31, 2024

	_	MONTH		YEAR-TO-DATE
Actual Wage Expenditures		\$2,343,634		\$16,870,545
Estimated Wage Expenditures		\$2,366,946		\$17,000,547
Variance From Estimate	UNDER	(\$23,312)	UNDER	(\$130,002)
Variance From Estimate	UNDER	-0.98%	UNDER	-0.76%
Actual Prior Year		\$2,188,313		\$15,717,518
Total 2023-2024 Estimate				\$29,453,373
Percent Of Total Estimate Spe	ent			57.28%
Percent Of Budget Year Comp	leted	7	months	58.33%

COMPARISON OF TOTAL MONTHLY EMPLOYEES' RETIREMENT/INSURANCE BENEFITS



COMPARISON OF TOTAL YEAR-TO-DATE EMPLOYEES' RETIREMENT/INSURANCE BENEFITS

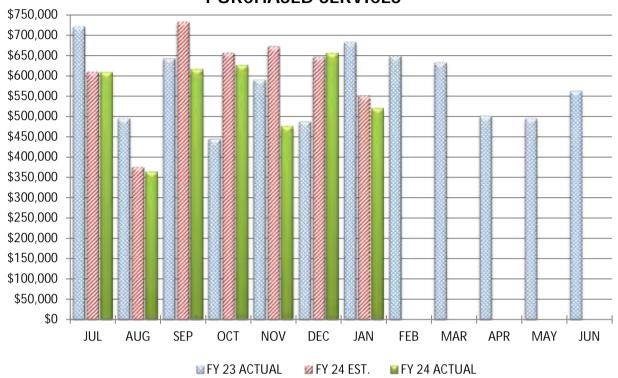


COMPARISON OF EMPLOYEES' RETIREMENT/INSURANCE BENEFITS

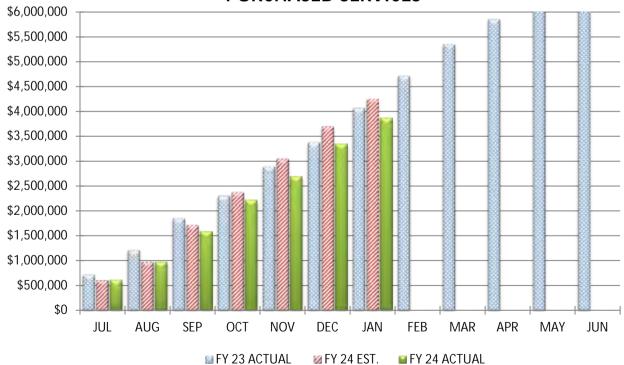
January 31, 2024

		MONTH	_	YEAR-TO-DATE
Actual Fringe Benefit Expenditures		\$1,072,102		\$6,800,836
Estimated Fringe Benefit Expenditures		\$1,065,000	\$7,044,199	
Variance From Estimate	OVER	\$7,102	UNDER	(\$243,363)
Variance From Estimate	OVER	0.67%	UNDER	-3.45%
Actual Prior Year		\$1,020,589		\$6,413,259
Total 2023-2024 Estimate				\$12,044,992
Percent Of Total Estimate Spent				56.46%
Percent Of Budget Year Completed		7	months	58.33%

COMPARISON OF TOTAL MONTHLY PURCHASED SERVICES



COMPARISON OF TOTAL YEAR-TO-DATE PURCHASED SERVICES



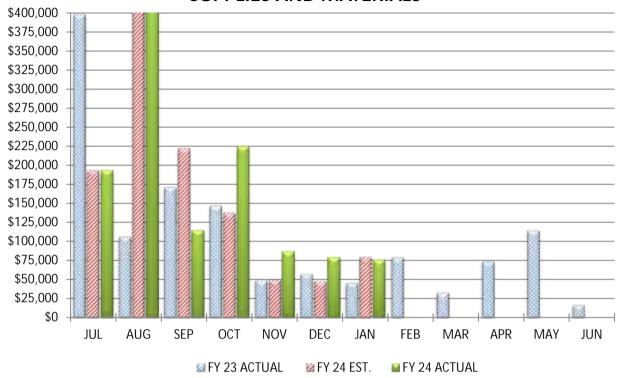
COMPARISON OF PURCHASED SERVICES

January 31, 2024

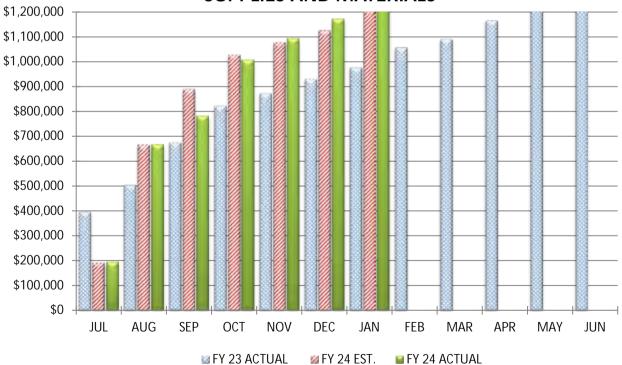
		MONTH		YEAR-TO-DATE
Actual Service Expenditures		\$520,834		\$3,868,658
Estimated Service Expenditures		\$551,296		\$4,245,139
Variance From Estimate	UNDER	(\$30,462)	UNDER	(\$376,481)
Variance From Estimate	UNDER	-5.53%	UNDER	-8.87%
Actual Prior Year		\$683,691		\$4,070,915
Total 2023-2024 Estimate				\$7,874,942
Percent Of Total Estimate Sp	pent			49.13%
Percent Of Budget Year Com	npleted	7	months	58.33%

COMMENTS: We are on target with our annual estimates. We are noting significant increases compared to last year in this line due to increases in utilities and insurance costs for our additional buildings on top of general inflationary increases from most service providers. We have planned for increases in these areas in our fiscal year 2024 budget, but we will have to watch this cost area throughout the year.

COMPARISON OF TOTAL MONTHLY SUPPLIES AND MATERIALS



COMPARISON OF TOTAL YEAR-TO-DATE SUPPLIES AND MATERIALS



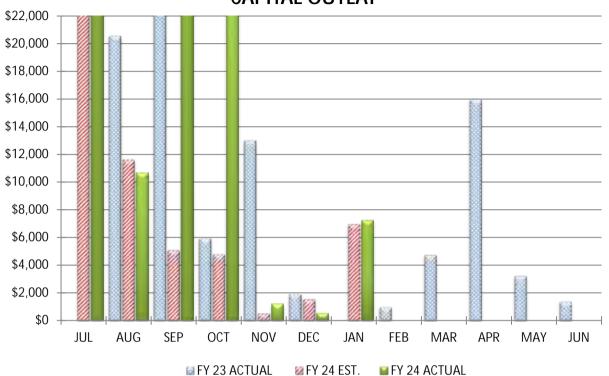
COMPARISON OF SUPPLIES AND MATERIALS

January 31, 2024

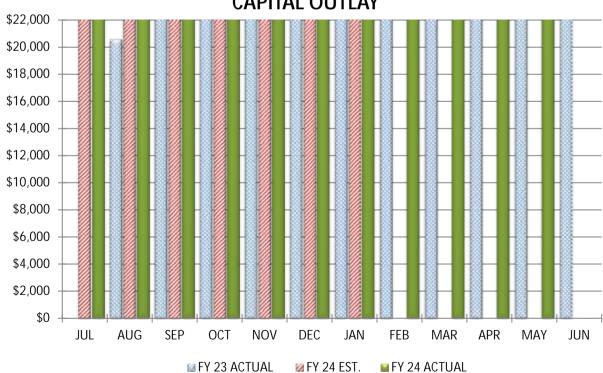
	_	MONTH		YEAR-TO-DATE
Actual Material Expenditures		\$75,788		\$1,248,621
Estimated Material Expenditures		\$80,000		\$1,207,160
Variance From Estimate	UNDER	(\$4,212)	OVER	\$41,461
Variance From Estimate	UNDER	-5.27%	OVER	3.43%
Actual Prior Year		\$45,876		\$977,462
Total 2023-2024 Estimate				\$1,304,913
Percent Of Total Estimate Spe	nt			95.69%
Percent Of Budget Year Comp	leted	7 ।	months	58.33%

COMMENTS: We are on target with our annual estimates. We are noting significant increases compared to last year in this line specifically due to bus fuel and our software subscriptions on top of general inflationary increases for many supply and material items. We have planned for increases in these areas in our fiscal year 2024 budget, but we will have to watch this cost area throughout the year.

COMPARISON OF TOTAL MONTHLY CAPITAL OUTLAY



COMPARISON OF TOTAL YEAR-TO-DATE CAPITAL OUTLAY

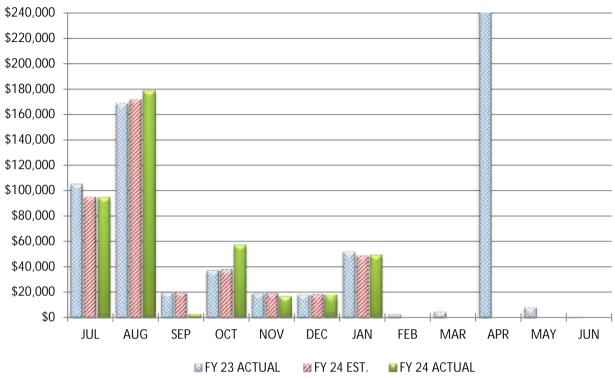


COMPARISON OF CAPITAL OUTLAY

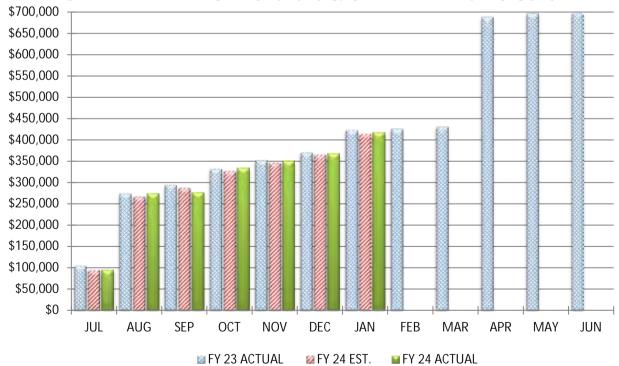
January 31, 2024

		MONTH		YEAR-TO-DATE
Actual Equipment Expenditures		\$7,254		\$207,144
Estimated Equipment Expenditures		\$7,000		\$130,689
Variance From Estimate	OVER	\$254	OVER	\$76,455
Variance From Estimate	OVER	3.63%	OVER	58.50%
Actual Prior Year		\$47		\$140,602
Total 2023-2024 Estimate				\$135,090
Percent Of Total Estimate Spen	t			153.34%
Percent Of Budget Year Comple	eted	7 r	months	58.33%

COMPARISON OF TOTAL MONTHLY OTHER EXPENDITURE OBJECTS & OTHER FINANCING USES



COMPARISON OF TOTAL YEAR-TO-DATE OTHER EXPENDITURE OBJECTS & OTHER FINANCING USES



COMPARISON OF OTHER EXPENDITURE OBJECTS & OTHER FINANCING USES

January 31, 2024

	-	MONTH		YEAR-TO-DATE
Actual Other Expenditures		\$49,280		\$416,925
Estimated Other Expenditures		\$49,000		\$413,521
Variance From Estimate	OVER	\$280	OVER	\$3,404
Variance From Estimate	OVER	0.57%	OVER	0.82%
Actual Prior Year		\$52,453		\$423,264
Total 2023-2024 Estimate				\$708,861
Percent Of Total Estimate Sper	nt			58.82%
Percent Of Budget Year Compl	eted	7	months	58.33%

COMMENTS: We are on target with our annual estimates.



RECEIPTS, EXPENDITURES, AND FUND BALANCES REPORT AND

MONTHLY SUMMARY CHECK REGISTER

Big Walnut Local Schools Fund Report - January 31, 2024

Code	Fund Description	FY Beginning Balance	MTD Actual Receipts	FYTD Actual Receipts	MTD Expended	FYTD Expended	Current Balance	FY Encumbrances	FYTD Unencumbered
001	GENERAL	\$ 25,566,321.85	\$ 2,671,743.56	\$ 30,287,692.51	\$ 4,068,891.57	\$ 29,412,729.63	\$ 26,441,284.73	\$ 2,591,674.86	\$ 23,849,609.87
001	BOND RETIREMENT	6,196,558.56	0.00	4,597,949.13	0.00	6,427,917.37	4,366,590.32	2,414,293.88	1,952,296.44
003	PERMANENT	1,473,097.26	100,000.00	1,130,355.08	64,207.98	982,018.54	1,621,433.80	1,080,656.68	540,777.12
000	IMPROVEMENT	1,1,0,00,120	100,000.00	1,100,000.00	01,207.00	002,010.01	1,021,100.00	1,000,000.00	010,777112
004	BUILDING	1,306,979.59	4,433.56	52,729.16	115,442.29	386,112.72	973,596.03	671,385.35	302,210.68
006	FOOD SERVICE	965,247.84	208,866.92	1,014,919.03	171,255.88	1,072,896.98	907,269.89	307,457.96	599,811.93
012	ADULT EDUCATION	4,019.80	0.00	0.00	0.00	0.00	4,019.80	0.00	4,019.80
014	ROTARY-INTERNAL SERVICES	9,184.92	1,932.51	17,402.42	1,389.00	2,577.55	24,009.79	21,532.45	2,477.34
018	PUBLIC SCHOOL SUPPORT	138,321.47	23,600.18	72,222.37	1,586.52	46,434.21	164,109.63	56,931.03	107,178.60
019	OTHER GRANT	6,408.95	0.00	7,125.00	1,726.96	2,047.35	11,486.60	7,075.09	4,411.51
022	DISTRICT CUSTODIAL	189,363.54	619.94	148,070.06	101,150.67	141,520.55	195,913.05	10,857.91	185,055.14
028	SPECIAL EDUCATION FUND	892.58	0.00	0.00	0.00	0.00	892.58	0.00	892.58
070	CAPITAL PROJECTS	58,861.22	0.00	0.00	0.00	0.00	58,861.22	3,227.00	55,634.22
200	STUDENT MANAGED ACTIVITY	166,341.40	3,995.67	64,654.80	4,217.31	62,200.99	168,795.21	76,124.19	92,671.02
300	DISTRICT MANAGED ACTIVITY	173,444.71	26,927.76	336,454.65	34,153.54	382,706.36	127,193.00	62,085.22	65,107.78
401	AUXILIARY SERVICES	166,807.36	181.42	232,705.02	19,477.88	360,611.03	38,901.35	89,348.46	(50,447.11)
451	DATA COMMUNICATION	0.00	0.00	6,622.70	0.00	0.00	6,622.70	0.00	6,622.70
	FUND				.=		40.000.00		
499	MISCELLANEOUS STATE GRANT FUND	350,317.73	0.00	0.00	179,666.46	304,047.74	46,269.99	19,547.16	26,722.83
507	ELEMENTARY AND SECONDARY SCHOOL EMERGENCY RELIEF FUND	(125,403.89)	0.00	616,510.20	77,513.18	858,616.39	(367,510.08)	0.00	(367,510.08)
516	IDEA PART B GRANTS	(58,732.57)	116,350.68	497,837.85	89,464.84	588,549.48	(149,444.20)	98,704.89	(248,149.09)
551	LIMITED ENGLISH PROFICIENCY	0.00	375.57	4,017.51	1,823.99	6,062.43	(2,044.92)	1,532.55	(3,577.47)
572	TITLE I DISADVANTAGED CHILDREN	0.00	18,175.44	63,614.04	18,175.44	99,964.92	(36,350.88)	0.00	(36,350.88)
584	DRUG FREE SCHOOL GRANT FUND	(6,603.73)	3,709.91	18,445.39	702.26	14,645.05	(2,803.39)	50.00	(2,853.39)
587	IDEA PRESCHOOL- HANDICAPPED	0.00	3,012.86	10,545.01	3,012.86	15,064.30	(4,519.29)	0.00	(4,519.29)
590	IMPROVING TEACHER QUALITY	(31,889.39)	2,531.98	49,626.75	1,829.73	26,181.63	(8,444.27)	13,201.45	(21,645.72)
Grand Total	I	\$ 36,549,539.20	\$ 3,186,457.96	\$ 39,229,498.68	\$ 4,955,688.36	\$ 41,192,905.22	\$ 34,586,132.66	\$ 7,525,686.13	\$ 27,060,446.53

Check #	Check Type Vo	endor # Primary Name	Date	Amount Reco	ncile Date Status	Void Date	Туре
	0 Electronic	992061 DragonFly Athletics, LLC	1/11/2024	\$ 7,000.00	OUTSTANDING		ACCOUNTS_PAYA BLE
	0 Electronic		1/12/2024	1,227,560.17	OUTSTANDING		PAYROLL
	0 Check	992158 Capital City Concrete LLC	1/16/2024	6,200.00	VOID	1/16/2024	ACCOUNTS_PAYA BLE
	0 Electronic	991997 Ohio Dept of Taxation - Sales Tax	1/16/2024	240.33	OUTSTANDING		REFUND
	0 Check	795298 Big Walnut Apparel	1/18/2024	176.50	VOID	1/18/2024	ACCOUNTS_PAYA BLE
	0 Electronic		1/22/2024	17.18	OUTSTANDING		ACCOUNTS_PAYA BLE
	0 Electronic		1/30/2024	1,240,067.23	OUTSTANDING		PAYROLL
	0 Electronic	910000 STATE TEACHERS	1/25/2024	130,344.72	OUTSTANDING		ACCOUNTS_PAYA BLE
	0 Electronic	920000 SCHOOL EMPLOYEES	1/25/2024	41,980.13	OUTSTANDING		ACCOUNTS_PAYA BLE
	0 Electronic	900015 PNC Bank Visa - BWC	1/25/2024	91,214.00	OUTSTANDING		ACCOUNTS_PAYA BLE
	0 Electronic	900500 Payroll Account	1/25/2024	34,644.37	OUTSTANDING		ACCOUNTS_PAYA BLE
	0 Electronic	920001 CME Federal Credit Union	1/25/2024	31,550.00	OUTSTANDING		ACCOUNTS_PAYA BLE
	0 Electronic	900020 Discovery Benefits, Inc	1/25/2024	500.00	OUTSTANDING		ACCOUNTS_PAYA BLE
	0 Electronic	900001 PNC Bank - Visa	1/31/2024	12,718.65	OUTSTANDING		ACCOUNTS_PAYA BLE
	0 Electronic	910000 STATE TEACHERS	1/31/2024	134,997.28	OUTSTANDING		ACCOUNTS_PAYA BLE
	0 Electronic	900025 Dearborn Life Insurance Co	1/31/2024	1,741.54	OUTSTANDING		ACCOUNTS_PAYA BLE
	0 Electronic		1/31/2024	531,404.79	OUTSTANDING		ACCOUNTS_PAYA BLE
	0 Electronic	900800 Delta Dental Plan of Ohio, Inc	1/31/2024	14,429.68	OUTSTANDING		ACCOUNTS_PAYA BLE
	0 Electronic		1/31/2024	34,801.20	OUTSTANDING		ACCOUNTS_PAYA BLE
	0 Electronic	920000 SCHOOL EMPLOYEES	1/31/2024	62,069.87	OUTSTANDING		ACCOUNTS_PAYA BLE
	0 Electronic		1/31/2024	2,050.00	OUTSTANDING		ACCOUNTS_PAYA BLE
	0 Check	793955 Franklin Art Glass Studios Inc	1/31/2024	148.58	VOID	1/31/2024	ACCOUNTS_PAYA BLE
1315	16 Check		1/11/2024	200.00	OUTSTANDING		ACCOUNTS_PAYA BLE
1315	17 Check		1/11/2024	6,159.48	OUTSTANDING		ACCOUNTS_PAYA BLE
1315	18 Check	1046 KE-WA-PA SALES & SERVICE	1/11/2024	561.59	OUTSTANDING		ACCOUNTS_PAYA BLE
1315	19 Check		1/11/2024	248.76 Page 36	OUTSTANDING		ACCOUNTS_PAYA

Check # Check Type	Vendor # Primary Name	Date	Amount	Reconcile Date Status	Void Date Type
	Technologies Inc				BLE
131520 Check	1557 TruckPro, LLC	1/11/2024	\$ 64.19	OUTSTANDING	ACCOUNTS_PAYA BLE
131521 Check	1576 Pickaway County ESC	1/11/2024	120.00	OUTSTANDING	ACCOUNTS_PAYA BLE
131522 Check	2038 Gordon Food Service	1/11/2024	19,057.68	OUTSTANDING	ACCOUNTS_PAYA BLE
131523 Check		1/11/2024	28.80	OUTSTANDING	ACCOUNTS_PAYA BLE
131524 Check	3137 Tristar Transportation Co	1/11/2024	2,347.17	OUTSTANDING	ACCOUNTS_PAYA BLE
131525 Check	4290 School Specialty, Inc.	1/11/2024	410.27	OUTSTANDING	ACCOUNTS_PAYA BLE
131526 Check	5183 Apple Computer, Inc.	1/11/2024	299.99	OUTSTANDING	ACCOUNTS_PAYA BLE
131527 Check	5237 ESC of Central Ohio	1/11/2024	49,963.27	OUTSTANDING	ACCOUNTS_PAYA BLE
131528 Check		1/11/2024	4,019.40	OUTSTANDING	ACCOUNTS_PAYA BLE
131529 Check	5725 BRICKER Graydon LLP	1/11/2024	2,605.00	OUTSTANDING	ACCOUNTS_PAYA BLE
131530 Check	6372 Cintas Corp. Location #003	1/11/2024	48.07	OUTSTANDING	ACCOUNTS_PAYA BLE
131531 Check	6475 Parallel Technologies Inc.	1/11/2024	1,639.00	OUTSTANDING	ACCOUNTS_PAYA BLE
131532 Check		1/11/2024	200.00	OUTSTANDING	ACCOUNTS_PAYA BLE
131533 Check	8587 Music Is Elementary	1/11/2024	404.64	OUTSTANDING	ACCOUNTS_PAYA BLE
131534 Check	•	1/11/2024	648.06	OUTSTANDING	ACCOUNTS_PAYA BLE
131535 Check	790857 WorkHealth	1/11/2024	533.00	OUTSTANDING	ACCOUNTS_PAYA BLE
131536 Check	791693 Ohio BCI & I	1/11/2024	646.00	OUTSTANDING	ACCOUNTS_PAYA BLE
131537 Check	792107 Great America Leasing Corp	1/11/2024	212.41	OUTSTANDING	ACCOUNTS_PAYA BLE
131538 Check		1/11/2024	42.75	OUTSTANDING	ACCOUNTS_PAYA BLE
131539 Check	792278 Forman-Karbler, Megan	1/11/2024	2,221.56	OUTSTANDING	ACCOUNTS_PAYA BLE
131540 Check	792372 GLASSFORD, TAMMY	1/11/2024	91.40	OUTSTANDING	ACCOUNTS_PAYA BLE
131541 Check	792393 State Security, LLC	1/11/2024	380.00	OUTSTANDING	ACCOUNTS_PAYA BLE
131542 Check	792462 Roan, Jamie	1/11/2024	65.63	OUTSTANDING	ACCOUNTS_PAYA BLE
131543 Check	792468 Healthcare Billing Services	1/11/2024	387.62	OUTSTANDING	ACCOUNTS_PAYA BLE
131544 Check	792556 Consolidated	1/11/2024	36,972.00	OUTSTANDING	ACCOUNTS_PAYA

Check # Check Type	Vendor # Primary Name	Date	Amount	Reconcile Date Status	Void Date Type
	Electric Coop Inc				BLE
131545 Check	792640 Beem's BP Distributing, Inc.	1/11/2024	\$ 2,728.33	OUTSTANDING	ACCOUNTS_PAYA BLE
131546 Check	793024 McGraw-Hill Education, Inc.	1/11/2024	335.51	OUTSTANDING	ACCOUNTS_PAYA BLE
131547 Check	793078 Truax, Megan (reimbursements)	1/11/2024	139.78	OUTSTANDING	ACCOUNTS_PAYA BLE
131548 Check	793944 SC Strategic Solutions, LLC	1/11/2024	3,976.74	OUTSTANDING	ACCOUNTS_PAYA BLE
131549 Check	794068 Roger E. Howard	1/11/2024	5,229.85	OUTSTANDING	ACCOUNTS_PAYA BLE
131550 Check	794209 Highland Local School District	1/11/2024	225.00	OUTSTANDING	ACCOUNTS_PAYA BLE
131551 Check	794235 Pallone, Heidi	1/11/2024	13.96	OUTSTANDING	ACCOUNTS_PAYA BLE
131552 Check	794352 Galion High School	1/11/2024	150.00	OUTSTANDING	ACCOUNTS_PAYA BLE
131553 Check		1/11/2024	3,718.00	OUTSTANDING	ACCOUNTS_PAYA BLE
131554 Check	-	1/11/2024	4,861.01	OUTSTANDING	ACCOUNTS_PAYA BLE
131555 Check	794792 Game One	1/11/2024	2,460.00	OUTSTANDING	ACCOUNTS_PAYA BLE
131556 Check	794801 Keller, Angela	1/11/2024	20.96	OUTSTANDING	ACCOUNTS_PAYA BLE
131557 Check	795149 Reall, Jack	1/11/2024	250.00	OUTSTANDING	ACCOUNTS_PAYA BLE
131558 Check	795339 Whiteside, Justin	1/11/2024	630.00	OUTSTANDING	ACCOUNTS_PAYA BLE
131559 Check	795456 Donohue, Koby D	1/11/2024	68.99	OUTSTANDING	ACCOUNTS_PAYA BLE
131560 Check	795553 Background InvestigationBure au	1/11/2024	203.40	OUTSTANDING	ACCOUNTS_PAYA BLE
131561 Check	795667 Flourish Integrated Therapy, LLC	1/11/2024	570.00	OUTSTANDING	ACCOUNTS_PAYA BLE
131562 Check		1/11/2024	5,425.00	OUTSTANDING	ACCOUNTS_PAYA BLE
131563 Check	991578 Rea & Associates, Inc.	1/11/2024	1,512.00	OUTSTANDING	ACCOUNTS_PAYA BLE
131564 Check	991599 WEX Health, Inc.	1/11/2024	939.15	OUTSTANDING	ACCOUNTS_PAYA BLE
131565 Check	991607 Haskins, Christina	1/11/2024	22.27	OUTSTANDING	ACCOUNTS_PAYA BLE
131566 Check	991615 Smith, Christopher L.	1/11/2024	135.00	OUTSTANDING	ACCOUNTS_PAYA BLE
131567 Check	991690 Clark, Alyssa	1/11/2024	84.43	OUTSTANDING	ACCOUNTS_PAYA BLE
131568 Check	991725 The Powell	1/11/2024	489.12	OUTSTANDING	ACCOUNTS_PAYA

Check # Check Type	Vendor # Primary Name	Date	Amount	Reconcile Date Status	Void Date Type
	Company				BLE
131569 Check	991754 I Am Boundless, Inc.	1/11/2024	\$ 3,502.00	OUTSTANDING	ACCOUNTS_PAYA BLE
131570 Check	991769 National Automotive Parts Association	1/11/2024	12.24	OUTSTANDING	ACCOUNTS_PAYA BLE
131571 Check	991849 United States Awards, Inc.	1/11/2024	162.97	OUTSTANDING	ACCOUNTS_PAYA BLE
131572 Check	991856 Maxim Healthcare Staffing Services Inc.	1/11/2024	6,442.80	OUTSTANDING	ACCOUNTS_PAYA BLE
131573 Check	991868 Baker, Julie	1/11/2024	20.58	OUTSTANDING	ACCOUNTS_PAYA BLE
131574 Check	991871 Flahive, Kindra Marie	1/11/2024	36.16	OUTSTANDING	ACCOUNTS_PAYA BLE
131575 Check	991893 White, Destiny Renee	1/11/2024	104.80	OUTSTANDING	ACCOUNTS_PAYA BLE
131576 Check	991894 Flesch, Robert A.	1/11/2024	817.44	OUTSTANDING	ACCOUNTS_PAYA BLE
131577 Check	992133 Roy, Matthew G.	1/11/2024	483.75	OUTSTANDING	ACCOUNTS_PAYA BLE
131578 Check	992135 Collins, Eric	1/11/2024	270.00	OUTSTANDING	ACCOUNTS_PAYA BLE
131579 Check	992157 Safeware, Inc.	1/11/2024	319,318.23	OUTSTANDING	ACCOUNTS_PAYA BLE
131580 Check	992158 Capital City Concrete LLC	1/11/2024	6,200.00	OUTSTANDING	ACCOUNTS_PAYA BLE
131581 Check	992160 Frame & Spring Inc.	1/11/2024	553.48	OUTSTANDING	ACCOUNTS_PAYA BLE
131582 Check	992205 Andrews, Heather	1/11/2024	230.62	OUTSTANDING	ACCOUNTS_PAYA BLE
131583 Check	992220 Byanski, Kelly	1/11/2024	12.06	OUTSTANDING	ACCOUNTS_PAYA BLE
131584 Check	992228 Erndt, Samuel Elliot	1/11/2024	755.37	OUTSTANDING	ACCOUNTS_PAYA BLE
131585 Check	992231 Casey, Brett	1/16/2024	38.45	OUTSTANDING	REFUND
131586 Check	863 Jonathan Alder HIgh School	1/18/2024	400.00	OUTSTANDING	ACCOUNTS_PAYA BLE
131587 Check	1115 Del-Co Water Co.	1/18/2024	4,147.61	OUTSTANDING	ACCOUNTS_PAYA BLE
131588 Check	1536 Transportation Accessories Co	1/18/2024	2,256.27	OUTSTANDING	ACCOUNTS_PAYA BLE
131589 Check	1557 TruckPro, LLC	1/18/2024	2,677.32	OUTSTANDING	ACCOUNTS_PAYA BLE
131590 Check	2038 Gordon Food Service	1/18/2024	4,442.93	OUTSTANDING	ACCOUNTS_PAYA BLE
131591 Check	2502 City of Sunbury	1/18/2024	4,937.82	OUTSTANDING	ACCOUNTS_PAYA BLE
131592 Check	2504 American Electric	1/18/2024	32,037.00	OUTSTANDING	ACCOUNTS_PAYA BLE

Check # Check Type	Vendor # Primary Name	Date	Amount	Reconcile Date Status	Void Date Type
131593 Check	3058 Stanton's Sheet Music, Inc.	1/18/2024	\$ 50.95	OUTSTANDING	ACCOUNTS_PAYA BLE
131594 Check	5237 ESC of Central Ohio	1/18/2024	27,912.68	OUTSTANDING	ACCOUNTS_PAYA BLE
131595 Check		1/18/2024	204.36	OUTSTANDING	ACCOUNTS_PAYA BLE
131596 Check	6360 Commercial Parts & Service Inc	1/18/2024	479.99	OUTSTANDING	ACCOUNTS_PAYA BLE
131597 Check	6457 Delaware County Sheriff's Offc	1/18/2024	11,314.64	OUTSTANDING	ACCOUNTS_PAYA BLE
131598 Check	8346 Genoa Middle	1/18/2024	250.00	OUTSTANDING	ACCOUNTS_PAYA BLE
131599 Check	School 70883 FLORIDA FARM BUREAU	1/18/2024	838.80	OUTSTANDING	ACCOUNTS_PAYA BLE
131600 Check	711113 Read, Amy	1/18/2024	37.60	OUTSTANDING	ACCOUNTS_PAYA BLE
131601 Check	789716 Thomas Door	1/18/2024	2,959.00	OUTSTANDING	ACCOUNTS_PAYA BLE
131602 Check	790394 Aziz, Ann	1/18/2024	8.91	OUTSTANDING	ACCOUNTS_PAYA BLE
131603 Check	790857 WorkHealth	1/18/2024	258.00	OUTSTANDING	ACCOUNTS_PAYA BLE
131604 Check	790955 Jordan, Tammi	1/18/2024	250.00	OUTSTANDING	ACCOUNTS_PAYA BLE
131605 Check	792237 Farnham Equipment Co	1/18/2024	7,429.00	OUTSTANDING	ACCOUNTS_PAYA BLE
131606 Check		1/18/2024	396.00	OUTSTANDING	ACCOUNTS_PAYA BLE
131607 Check	793078 Truax, Megan (reimbursements)	1/18/2024	62.31	OUTSTANDING	ACCOUNTS_PAYA BLE
131608 Check	793894 United Dairy, Inc.	1/18/2024	2,040.03	OUTSTANDING	ACCOUNTS_PAYA BLE
131609 Check	794068 Roger E. Howard	1/18/2024	4,125.86	OUTSTANDING	ACCOUNTS_PAYA BLE
131610 Check	794374 Boehm, Dawn	1/18/2024	6.19	OUTSTANDING	ACCOUNTS_PAYA BLE
131611 Check	794503 Equiparts Corp	1/18/2024	502.78	OUTSTANDING	ACCOUNTS_PAYA BLE
131612 Check	794663 OHSAA	1/18/2024	598.00	OUTSTANDING	ACCOUNTS_PAYA BLE
131613 Check	794823 AED Superstore	1/18/2024	3,485.78	OUTSTANDING	ACCOUNTS_PAYA
131614 Check	795142 Westerville Central Athletic	1/18/2024	75.00	VOID	BLE 1/18/2024 ACCOUNTS_PAYA BLE
131615 Check		1/18/2024	45.00	OUTSTANDING	ACCOUNTS_PAYA
131616 Check	795692 General	1/18/2024	150.00	OUTSTANDING	BLE ACCOUNTS_PAYA
131617 Check	Enterprise 795712 Hard Eight LLC	1/18/2024	4,559.88	OUTSTANDING	BLE ACCOUNTS_PAYA BLE

Check # Check Type	Vendor # Primary Name	Date	Amount Reconci	le Date Status Vo	oid Date Type
131618 Check	795783 Hardwick Tree Care, LLC	1/18/2024	\$ 1,950.00	OUTSTANDING	ACCOUNTS_PAYA BLE
131619 Check	795857 Plummer, Justin A	1/18/2024	20.76	OUTSTANDING	ACCOUNTS_PAYA BLE
131620 Check	795904 Bellefontaine City	1/18/2024	250.00	OUTSTANDING	ACCOUNTS_PAYA
131621 Check	Schools 991476 ACT, Inc.	1/18/2024	1,139.00	OUTSTANDING	BLE ACCOUNTS_PAYA
131622 Check	991615 Smith, Christopher L.	1/18/2024	135.00	OUTSTANDING	BLE ACCOUNTS_PAYA BLE
131623 Check	991785 Laguna Clay Company	1/18/2024	1,196.96	OUTSTANDING	ACCOUNTS_PAYA BLE
131624 Check	991833 The Chillicothe Telephone Company, dba: Horizon Telcom	1/18/2024	3,000.00	OUTSTANDING	ACCOUNTS_PAYA BLE
131625 Check	991872 Williams, Anthony B. DBA: Michaels Angels Transportation Services, LLC	1/18/2024	3,360.00	OUTSTANDING	ACCOUNTS_PAYA BLE
131626 Check	991948 Transfinder Corportaion	1/18/2024	2,400.00	OUTSTANDING	ACCOUNTS_PAYA BLE
131627 Check	-	1/18/2024	237.00	OUTSTANDING	ACCOUNTS_PAYA BLE
131628 Check	992102 Air Control Products, DBA: ACP On Site	1/18/2024	3,390.00	OUTSTANDING	ACCOUNTS_PAYA BLE
131629 Check		1/18/2024	135.00	OUTSTANDING	ACCOUNTS_PAYA BLE
131630 Check	992174 Paul, Elizabeth	1/18/2024	111.53	OUTSTANDING	ACCOUNTS_PAYA BLE
131631 Check	992215 SanFillipo, Cooper	1/18/2024	44.96	OUTSTANDING	ACCOUNTS_PAYA BLE
131632 Check	Anthony 992222 Schneider, Alice	1/18/2024	57.40	OUTSTANDING	ACCOUNTS_PAYA BLE
131633 Check	992223 Wecker, Zack	1/18/2024	111.99	OUTSTANDING	ACCOUNTS_PAYA BLE
131634 Check	992224 Thompson, Taylor	1/18/2024	86.98	OUTSTANDING	ACCOUNTS_PAYA
131635 Check	Nicole 992225 Konduru, Jeevan	1/18/2024	28.98	OUTSTANDING	BLE ACCOUNTS_PAYA
131636 Check	992226 Car, Celia	1/18/2024	39.00	OUTSTANDING	BLE ACCOUNTS_PAYA
131637 Check	992227 Burke, Aubrey Elizabeth	1/18/2024	22.00	OUTSTANDING	BLE ACCOUNTS_PAYA BLE
131638 Check	795283 PaySchools	1/18/2024	120.45	OUTSTANDING	ACCOUNTS_PAYA BLE
131639 Check	991928 Quench USA, Inc.	1/18/2024	208.44	OUTSTANDING	ACCOUNTS_PAYA BLE

Check # Check Type	Vendor # Primary Name	Date	Amount	Reconcile Date Status	Void Date Type
131640 Check	795142 Westerville Central Athletic	1/18/2024	\$ 75.00	OUTSTANDING	ACCOUNTS_PAYA BLE
131641 Check	723780 Direct Energy Marketing Inc., DBA: NRG Business	1/19/2024	18,506.13	OUTSTANDING	ACCOUNTS_PAYA BLE
131642 Check	Marketing LLC 1008 Rumpke of Ohio, Inc.	1/25/2024	179.60	OUTSTANDING	ACCOUNTS_PAYA BLE
131643 Check	1046 KE-WA-PA SALES & SERVICE	1/25/2024	4,648.19	OUTSTANDING	ACCOUNTS_PAYA BLE
131644 Check	1079 Carl Zipf Lock Shop, Inc.	1/25/2024	427.60	OUTSTANDING	ACCOUNTS_PAYA BLE
131645 Check	1122 MT Business Technologies Inc	1/25/2024	154.15	OUTSTANDING	ACCOUNTS_PAYA BLE
131646 Check	2038 Gordon Food Service	1/25/2024	17,278.27	OUTSTANDING	ACCOUNTS_PAYA BLE
131647 Check	2503 Columbia Gas Of Ohio	1/25/2024	7,049.72	OUTSTANDING	ACCOUNTS_PAYA BLE
131648 Check	3137 Tristar Transportation Co	1/25/2024	3,674.03	OUTSTANDING	ACCOUNTS_PAYA BLE
131649 Check	4154 GOPHER SPORT	1/25/2024	1,726.27	OUTSTANDING	ACCOUNTS_PAYA BLE
131650 Check	5183 Apple Computer, Inc.	1/25/2024	1,524.00	OUTSTANDING	ACCOUNTS_PAYA BLE
131651 Check	5237 ESC of Central Ohio	1/25/2024	9,472.90	OUTSTANDING	ACCOUNTS_PAYA BLE
131652 Check	5565 OASSA	1/25/2024	195.00	OUTSTANDING	ACCOUNTS_PAYA BLE
131653 Check	6372 Cintas Corp. Location #003	1/25/2024	253.94	OUTSTANDING	ACCOUNTS_PAYA BLE
131654 Check	6471 Cardinal Bus Sales &	1/25/2024	19,529.90	OUTSTANDING	ACCOUNTS_PAYA BLE
131655 Check	7116 DUBLIN CITY SCHOOLS	1/25/2024	300.00	OUTSTANDING	ACCOUNTS_PAYA BLE
131656 Check	7339 PICKERINGTON NORTH HIGH SCHOOL	1/25/2024	235.00	OUTSTANDING	ACCOUNTS_PAYA BLE
131657 Check	7483 Croton Craft LLC	1/25/2024	228.00	OUTSTANDING	ACCOUNTS_PAYA BLE
131658 Check	8551 Professional Binding Products	1/25/2024	704.62	OUTSTANDING	ACCOUNTS_PAYA BLE
131659 Check	8566 Teacher's Discovery	1/25/2024	85.99	OUTSTANDING	ACCOUNTS_PAYA BLE
131660 Check	9111 Pyrinex, Inc.	1/25/2024	1,150.00	OUTSTANDING	ACCOUNTS_PAYA BLE
131661 Check	711070 Barnes & Noble	1/25/2024	5,030.30	OUTSTANDING	ACCOUNTS_PAYA BLE
131662 Check	789852 Delaware County Treasurer	1/25/2024	1,589.78	OUTSTANDING	ACCOUNTS_PAYA BLE

Check # Check Type	Vendor # Primary Name	Date	Amount Rec	oncile Date Status Voic	l Date Type
131663 Check	790326 Friends Office	1/25/2024	\$ 229.04	OUTSTANDING	ACCOUNTS_PAYA BLE
131664 Check	790734 Easton Telecom Services, LLC	1/25/2024	1,161.99	OUTSTANDING	ACCOUNTS_PAYA BLE
131665 Check	790835 COLUMBUS	1/25/2024	524.98	OUTSTANDING	ACCOUNTS_PAYA BLE
131666 Check	PERCUSSION 791051 Auditor of State	1/25/2024	12,625.50	OUTSTANDING	ACCOUNTS_PAYA BLE
131667 Check	791216 Northstar Golf, LLC DBA: Northstar Golf Club	1/25/2024	1,510.00	OUTSTANDING	ACCOUNTS_PAYA BLE
131668 Check	791311 Clifford C. Seiler, II	1/25/2024	496.00	OUTSTANDING	ACCOUNTS_PAYA BLE
131669 Check	791495 Professional Speech Services	1/25/2024	40,666.50	OUTSTANDING	ACCOUNTS_PAYA BLE
131670 Check	791604 Collett, Jeanne	1/25/2024	130.21	OUTSTANDING	ACCOUNTS_PAYA BLE
131671 Check	792185 Wood, Laura	1/25/2024	1,012.50	OUTSTANDING	ACCOUNTS_PAYA BLE
131672 Check	792230 The Learning Spectrum, Ltd.	1/25/2024	25,954.00	OUTSTANDING	ACCOUNTS_PAYA BLE
131673 Check	792244 Castiglione, Kim	1/25/2024	18.34	OUTSTANDING	ACCOUNTS_PAYA BLE
131674 Check	792249 Wampler, Kari	1/25/2024	412.50	OUTSTANDING	ACCOUNTS_PAYA BLE
131675 Check	792286 Britenstine Environmental	1/25/2024	1,098.70	OUTSTANDING	ACCOUNTS_PAYA BLE
131676 Check	792393 State Security, LLC	1/25/2024	5,922.00	OUTSTANDING	ACCOUNTS_PAYA BLE
131677 Check	792640 Beem's BP Distributing, Inc.	1/25/2024	1,441.60	OUTSTANDING	ACCOUNTS_PAYA BLE
131678 Check	792842 Erjavec, Erin	1/25/2024	352.50	OUTSTANDING	ACCOUNTS_PAYA BLE
131679 Check	792902 ELK PROMOTIONS	1/25/2024	325.00	OUTSTANDING	ACCOUNTS_PAYA BLE
131680 Check	792932 Byler's Sawmill	1/25/2024	215.00	OUTSTANDING	ACCOUNTS_PAYA BLE
131681 Check	793023 Phonak, LLC	1/25/2024	2,694.24	OUTSTANDING	ACCOUNTS_PAYA BLE
131682 Check	793169 Grieger, Jody	1/25/2024	346.50	OUTSTANDING	ACCOUNTS_PAYA BLE
131683 Check	793539 Doran, Christine	1/25/2024	312.50	OUTSTANDING	ACCOUNTS_PAYA BLE
131684 Check	793649 Franklin Computer Srvs Group	1/25/2024	3,706.00	OUTSTANDING	ACCOUNTS_PAYA BLE
131685 Check	793710 Rush Truck Centers of Ohio, Inc.	1/25/2024	103.24	OUTSTANDING	ACCOUNTS_PAYA BLE

Check # Check Type	Vendor # Primary Name	Date	Amount Recor	acile Date Status Vo	oid Date Type
131686 Check	793732 Jet's Pizza	1/25/2024	\$ 1,566.00	OUTSTANDING	ACCOUNTS_PAYA
131687 Check	793894 United Dairy, Inc.	1/25/2024	2,003.19	OUTSTANDING	BLE ACCOUNTS_PAYA
131688 Check	794202 Worthington	1/25/2024	275.00	OUTSTANDING	BLE ACCOUNTS_PAYA
131689 Check	Christian Schools 794503 Equiparts Corp	1/25/2024	487.61	OUTSTANDING	BLE ACCOUNTS_PAYA
131690 Check	794663 OHSAA	1/25/2024	1,300.00	OUTSTANDING	BLE ACCOUNTS_PAYA
131691 Check	794782 OhioGuidestone	1/25/2024	14,794.89	OUTSTANDING	BLE ACCOUNTS_PAYA
131692 Check	794792 Game One	1/25/2024	1,930.00	OUTSTANDING	BLE ACCOUNTS PAYA
131693 Check	794801 Keller, Angela	1/25/2024	21.90	OUTSTANDING	BLE ACCOUNTS PAYA
131694 Check	794977 Heath, Noah	1/25/2024	59.88	OUTSTANDING	BLE ACCOUNTS PAYA
131695 Check	795054 Columbus	1/25/2024	1,082.73	OUTSTANDING	BLE ACCOUNTS PAYA
131696 Check	Kenworth Inc. 795116 R & R Services	1/25/2024	190.00	OUTSTANDING	BLE ACCOUNTS PAYA
131697 Check	Plus LLC 795198 Mitchell Lock		9,314.50		BLE
		1/25/2024	•	OUTSTANDING	ACCOUNTS_PAYA BLE
131698 Check	795277 Ainsworth, Jenny A	1/25/2024	312.50	OUTSTANDING	ACCOUNTS_PAYA BLE
131699 Check	795298 Big Walnut Apparel	1/25/2024	547.04	OUTSTANDING	ACCOUNTS_PAYA BLE
131700 Check	795321 Sunbelt Rentals, Inc.	1/25/2024	888.12	OUTSTANDING	ACCOUNTS_PAYA BLE
131701 Check	795339 Whiteside, Justin	1/25/2024	517.50	OUTSTANDING	ACCOUNTS_PAYA BLE
131702 Check	795449 J & J Enterprises- Westerville	1/25/2024	775.69	OUTSTANDING	ACCOUNTS_PAYA BLE
131703 Check	795502 VEX Robotics, Inc.	1/25/2024	229.44	OUTSTANDING	ACCOUNTS_PAYA BLE
131704 Check	795558 Language Line Services, Inc.	1/25/2024	586.67	OUTSTANDING	ACCOUNTS_PAYA BLE
131705 Check	795658 Gary L Baumgartner	1/25/2024	100.00	OUTSTANDING	ACCOUNTS_PAYA BLE
131706 Check	795662 Olentangy Orange Ath Boosters	1/25/2024	350.00	OUTSTANDING	ACCOUNTS_PAYA BLE
131707 Check	795692 General Enterprise	1/25/2024	75.00	OUTSTANDING	ACCOUNTS_PAYA BLE
131708 Check	795807 DeLoss, Lindsey	1/25/2024	312.50	OUTSTANDING	ACCOUNTS_PAYA
131709 Check		1/25/2024	2,998.10	OUTSTANDING	BLE ACCOUNTS_PAYA
131710 Check	USA, Inc. 991538 TP Mechanical Contractors, Inc.	1/25/2024	2,990.00	OUTSTANDING	BLE ACCOUNTS_PAYA BLE

Check # Check Type	Vendor # Primary Name	Date	Amount	Reconcile Date Status	Void Date Type
131711 Check	991560 Generator Systems, LLC	1/25/2024	\$ 3,157.66	OUTSTANDING	ACCOUNTS_PAYA BLE
131712 Check	991681 Mason, Caylib	1/25/2024	54.63	OUTSTANDING	ACCOUNTS_PAYA
131713 Check	991712 Parker, Francesca	1/25/2024	233.92	OUTSTANDING	BLE ACCOUNTS_PAYA
131714 Check	991769 National Automotive Parts Association	1/25/2024	622.25	OUTSTANDING	BLE ACCOUNTS_PAYA BLE
131715 Check	991797 Bodnar, Michelle	1/25/2024	668.10	OUTSTANDING	ACCOUNTS_PAYA BLE
131716 Check	991806 Krasky, Meghan	1/25/2024	2,020.00	OUTSTANDING	ACCOUNTS_PAYA
131717 Check	991849 United States	1/25/2024	74.30	OUTSTANDING	BLE ACCOUNTS_PAYA
131718 Check	Awards, Inc. 991856 Maxim Healthcare Staffing Services Inc.	1/25/2024	2,170.80	OUTSTANDING	BLE ACCOUNTS_PAYA BLE
131719 Check	991897 Van Arsdale, Jeffrey	1/25/2024	643.50	OUTSTANDING	ACCOUNTS_PAYA BLE
131720 Check	991940 Raptor	1/25/2024	8.33	OUTSTANDING	ACCOUNTS_PAYA
131721 Check	Technologies LLC 991948 Transfinder	1/25/2024	3,990.00	OUTSTANDING	BLE ACCOUNTS_PAYA
131722 Check	Corportaion 991974 Alexander Local	1/25/2024	250.00	OUTSTANDING	BLE ACCOUNTS_PAYA
131723 Check	School District 992021 Holmes Rental &	1/25/2024	5,035.00	OUTSTANDING	BLE ACCOUNTS_PAYA
131724 Check	Sales, Inc. 992101 Fradette, Joseph	1/25/2024	1,832.50	OUTSTANDING	BLE ACCOUNTS_PAYA
131725 Check	992130 Rosa, Taylor	1/25/2024	1,987.50	OUTSTANDING	BLE ACCOUNTS_PAYA
131726 Check	992137 Peterfy, Geoffrey	1/25/2024	22.40	OUTSTANDING	BLE ACCOUNTS_PAYA
131727 Check	B. 992139 Kelly, Emma	1/25/2024	82.94	OUTSTANDING	BLE ACCOUNTS_PAYA
131728 Check	992163 Great Minds PBC	1/25/2024	3,735.00	OUTSTANDING	BLE ACCOUNTS_PAYA
131729 Check	992172 Gandee &	1/25/2024	4,440.00	OUTSTANDING	BLE ACCOUNTS_PAYA
131730 Check	Associates, Inc. 992175 Citro, Amanda	1/25/2024	71.18	OUTSTANDING	BLE ACCOUNTS_PAYA
131731 Check	992207 Level 3 Financing, Inc. DBA Lumen Technologies Company	1/25/2024	463.36	OUTSTANDING	BLE ACCOUNTS_PAYA BLE
131732 Check	992208 GV PRO LLC	1/25/2024	250.00	OUTSTANDING	ACCOUNTS_PAYA BLE
131733 Check	992230 Kalkreuth Roofing & Sheet Metal,	1/25/2024	525.04	OUTSTANDING	ACCOUNTS_PAYA BLE

Check # Check Type	Vendor # Primary Name	Date	Amount	Reconcile Date Status	Void Date Type
	Inc.				
131734 Check	992232 Jackson City School District	1/25/2024	\$ 250.00	OUTSTANDING	ACCOUNTS_PAYA BLE
131735 Check	540 COLUMBUS CITY SCHOOLS	1/31/2024	250.00	OUTSTANDING	ACCOUNTS_PAYA BLE
131736 Check	1008 Rumpke of Ohio, Inc.	1/31/2024	6,159.48	OUTSTANDING	ACCOUNTS_PAYA BLE
131737 Check	2038 Gordon Food Service	1/31/2024	36,940.12	OUTSTANDING	ACCOUNTS_PAYA BLE
131738 Check	3058 Stanton's Sheet Music, Inc.	1/31/2024	158.40	OUTSTANDING	ACCOUNTS_PAYA BLE
131739 Check	5522 OSBA	1/31/2024	2,400.00	OUTSTANDING	ACCOUNTS_PAYA BLE
131740 Check	5534 META - Marion Office	1/31/2024	8,187.30	OUTSTANDING	ACCOUNTS_PAYA BLE
131741 Check	5831 STERLING PAPER COMPANY	1/31/2024	919.50	OUTSTANDING	ACCOUNTS_PAYA BLE
131742 Check	6417 Ohio Middle Level Association	1/31/2024	1,250.00	OUTSTANDING	ACCOUNTS_PAYA BLE
131743 Check	7834 MT. VERNON HIGH SCHOOL	1/31/2024	200.00	OUTSTANDING	ACCOUNTS_PAYA BLE
131744 Check		1/31/2024	300.00	OUTSTANDING	ACCOUNTS_PAYA BLE
131745 Check	8898 Office Depot Dept #34063345	1/31/2024	377.86	OUTSTANDING	ACCOUNTS_PAYA BLE
131746 Check	9111 Pyrinex, Inc.	1/31/2024	150.00	OUTSTANDING	ACCOUNTS_PAYA BLE
131747 Check	725155 School Pride Ltd.	1/31/2024	135.00	OUTSTANDING	ACCOUNTS_PAYA BLE
131748 Check	791262 Blick Art Materials	1/31/2024	1,193.29	OUTSTANDING	ACCOUNTS_PAYA BLE
131749 Check	792107 Great America Leasing Corp	1/31/2024	971.32	OUTSTANDING	ACCOUNTS_PAYA BLE
131750 Check	792393 State Security, LLC	1/31/2024	345.00	OUTSTANDING	ACCOUNTS_PAYA BLE
131751 Check	793376 Sherwin-Williams Store #1383	1/31/2024	659.48	OUTSTANDING	ACCOUNTS_PAYA BLE
131752 Check	794068 Roger E. Howard	1/31/2024	6,071.82	OUTSTANDING	ACCOUNTS_PAYA BLE
131753 Check	794496 Nigl, Casandra	1/31/2024	95.99	OUTSTANDING	ACCOUNTS_PAYA BLE
131754 Check	794764 Glockner Oil Company	1/31/2024	350.00	OUTSTANDING	ACCOUNTS_PAYA BLE
131755 Check		1/31/2024	540.00	OUTSTANDING	ACCOUNTS_PAYA BLE
131756 Check	795561 Responsive Learning, LP	1/31/2024	1,674.00	OUTSTANDING	ACCOUNTS_PAYA BLE
131757 Check	991538 TP Mechanical Contractors, Inc.	1/31/2024	2,990.00	OUTSTANDING	ACCOUNTS_PAYA BLE
131758 Check	991681 Mason, Caylib	1/31/2024	63.79	OUTSTANDING	ACCOUNTS_PAYA

Page 46

Check #	Check Type	Vendor #	Primary Name	Date	Amount	Reconcile Date	Status	Void Date	Туре
									BLE
131759 (Check		I Am Boundless, Inc.	1/31/2024	\$ 3,502.00	(OUTSTANDING		ACCOUNTS_PAYA BLE
131760 (Check		National Automotive Parts Association	1/31/2024	138.42	,	OUTSTANDING		ACCOUNTS_PAYA BLE
131761 (Check	991888	Graziosi, Angela	1/31/2024	500.00	(OUTSTANDING		ACCOUNTS_PAYA BLE
131762 (Check	992093	ZLABS Inc.	1/31/2024	4,631.25	(OUTSTANDING		ACCOUNTS_PAYA BLE
131763 (Check	992133	Roy, Matthew G.	1/31/2024	135.00	(OUTSTANDING		ACCOUNTS_PAYA BLE
131764 (Check	992233	Nicks, Alice	1/31/2024	500.00	(OUTSTANDING		ACCOUNTS_PAYA BLE
131765 (Check		Delaware County Treasurer	1/31/2024	1,154.63	(OUTSTANDING		ACCOUNTS_PAYA BLE
131766 (Check	992015	Rainbow Art Glass, Inc.	1/31/2024	148.28		OUTSTANDING		ACCOUNTS_PAYA BLE
Crand Total		•		•	¢ 4 601 224 40			•	

Grand Total \$ 4,601,234.40



COMPARISON OF FISCAL YEAR 2024 YTD APPROPRIATIONS WITH FISCAL YTD ACTUAL -ALL FUNDS (EXCLUDING GENERAL FUND)

AND

INVESTMENT REPORT FOR ALL FUNDS

Notes	BOE Temporary Appropriation	09/15/2023 First Amendment	Second Amendment	BOE Approved Appropriation	Prior FY Encumbrance	FYTD Expendable	FYTD Expenditures	Current Encumbrances	Unencumbered Balance	Unencumbered Percent
001 - GENERAL FUND	51,874,312	-	607,682	52,481,994	612,827	53,094,821	29,412,730	2,591,675	21,090,416	40%
002 - BOND RETIREMENT	8,790,314	115,617	-	8,905,931	-	8,905,931	6,427,917	2,414,294	63,720	1%
003 - PERMANENT IMPROVEMENT	2,810,835	-	341,945	3,152,780	277,011	3,429,791	982,019	1,080,657	1,367,115	40%
004 - BUILDING IMPROVEMENT	609,000	-	-	609,000	796,505	1,405,505	386,113	671,385	348,007	25%
006 - FOOD SERVICE	2,142,793	-	-	2,142,793	18,387	2,161,180	1,072,897	307,458	780,825	36%
014 - ROTARY-INTERNAL SERVICES	25,000	-	-	25,000	-	25,000	2,578	21,532	890	4%
018 - PUBLIC SCHOOL SUPPORT	128,700	1,100	41,212	171,012	7,662	178,674	46,434	56,931	75,309	42%
019 - OTHER GRANT	6,267	130	7,125	13,522	-	13,522	2,047	7,075	4,400	33%
022 - DISTRICT AGENCY	233,527	12,000	37,900	283,427	3,630	287,058	141,521	10,858	134,679	47%
070 - CAPITAL PROJECTS	52,316	-	-	52,316	-	52,316	-	3,227	49,089	94%
200 - STUDENT MANAGED ACTIVITY	135,781	6,300	(6,311)	135,770	14,082	149,852	62,201	76,124	11,526	8%
300 - DISTRICT MANAGED STUDENT ACTIVITY	524,191	3,193	(892)	526,492	7,223	533,714	382,706	62,085	88,923	17%
401 - AUXILLIARY SERVICES	451,182	-	46	451,228	157,545	608,773	360,611	89,348	158,813	26%
439 - EARLY CHILDHOOD EDUCATION		276,250	-	276,250	-	276,250	-	-	276,250	100%
451 - DATA COMMUNICATION FUND	12,600	-	323	12,923	-	12,923	-	-	12,923	100%
467 - STUDENT WELLNESS AND SUCCESS	-	-	-	-	-	-	-	-	-	
499 - MISCELLANEOUS STATE GRANT FUND	349,758	-	-	349,758	6,860	356,618	304,048	19,547	33,023	9%
507 - ESSER FUND	1,172,062	-	-	1,172,062	252,994	1,425,056	858,616	-	566,439	0%
516 - IDEA PART-B GRANT	1,090,302	68,787	-	1,159,089	78,981	1,238,070	588,549	98,705	550,816	44%
551 LIMITED ENGLISH PROFICIENCY	10,791	1,436	-	12,226	-	12,226	6,062	1,533	4,631	38%
572 - TITLE I	165,297	(6,411)	(860)	158,026	-	158,026	99,965	-	58,061	37%
584 - TITLE IV ACADEMIC ENRICHMENT	26,630	3,680	-	30,310	-	30,310	14,645	50	15,615	52%
587 - EARLY CHILDHOOD SPECIAL EDUCATION GRANT	26,592	523	-	27,116	-	27,116	15,064	-	12,051	44%
590 - TITLE II-A IMPROVING TEACHER QUALITY	88,034	5,509	-	93,543	11,831	105,375	26,182	13,201	65,992	63%
599 - MISCELLANEOUS FEDERAL GRANTS										100%
TOTAL ALL FUNDS	18,851,973	488,114	1,028,170	19,760,574	1,632,711	21,393,285	11,780,176	4,934,011	4,679,099	22%
	70,726,284			72,242,568	2,245,538	74,488,106	41,192,905	7,525,686	25,769,515	

<sup>70,726,284 72,242,568 2,244
-</sup> The accounts have adequate current or anticipated resources and appropriation modifications will be made to account for this and other necessary appropriations.

BIG WALNUT LOCAL SCHOOL DISTRICT INVESTMENT PORTFOLIO

MITERIM FUNDS. General Operating Funds Part		INVE	STMENT PORTF	OLIO				
Institution		J	lanuary 31, <mark>20</mark> 2	24				
STEELEN FLOOR Concern Department Funds Fifth Tried Securities, Nr Lineary Natio U.S. Treasury Natio	Inctitution	Instrument Type	Cost Pasis			Maturity Data		
Security Securities Security Security Security Security Security Se		instrument Type	COST Dasis	<u>Date</u>	Kate	iviaturity Date	iviaturity	Remaining
10 U.S. Treasury Note								
19 U.S. Treasury Note U.S. Treasure S394,556.2 12/15/2021 0.88% 9/15/204 228 39/19/3.5 U.S. Treasury Note U.S. Treasure S496,457.8 11/19/2023 4.50% 11/19/2024 304 32/18/2050.00 U.S. Treasury Note U.S. Treasure S496,457.8 11/19/2023 4.50% 11/19/2025 306 52/0,625.00 U.S. Treasury Note U.S. Treasure S494,256.5 11/19/2023 4.50% 11/19/2025 306 52/0,625.00 U.S. Treasury Note U.S. Treasure S494,236.5 11/19/2023 4.13% 17/11/2025 306 52/0,625.00 U.S. Treasury Note U.S. Treasure S494,236.5 11/19/2023 4.13% 17/11/2025 306 52/0,625.00 U.S. Treasury Note U.S. Treasure S494,236.5 11/19/2023 4.13% 17/11/2025 306 52/0,625.00 U.S. Treasury Note U.S. Treasure S494,236.5 11/19/2023 4.13% 17/19/2024 304 52/0,625.00 U.S. Treasury Note U.S. Treasure S494,236.5 11/19/2023 4.13% 17/19/2024 304 30/19/2024 3		II S Troacuror	¢511 016 //1 .	12/15/2021	0.01%	6/20/2024	151	\$7,652,00
U.S. Treasury Note U.S. Treasury Commend U.S. Treasury Note U.S. Crew Agency Note 1970 1970 1970 1970 1970 1970 1970 1970								
U.S. Freasury Note U.S. Freasurer \$494,472.5 & 1,179/2023 4.0% 17/30/2024 305 \$22/50.00 U.S. Freasury Note U.S. Freasurer \$494,728.5 & 1,179/2023 4.13% 1/31/2025 366 \$506,579.00 U.S. Freasury Note U.S. Freasurer \$494,728.5 & 1,179/2023 4.13% 1/31/2025 366 \$506,579.00 U.S. Freasury Note U.S. Freasurer \$494,728.5 & 1,179/2023 4.13% 1/31/2025 366 \$506,579.00 U.S. Freasurer \$508,6724.22 U.S. Freasurer \$509,6724.22 U.S. Freasurer \$509,6724.22 U.S. Freasurer \$509,6724.22								
U.S. Treasury Note U.S. Treasury Commend U.S. Treasury Note U.S. Treasury Note U.S. Treasury Note U.S. Treasurer S198/750.0 • 111/9/2023 4.63% 27/250.00 5 394 89.250.00 Fifth Third Investment Total Subtract S198/750.0 • 111/9/2023 4.63% 27/250.25 394 89.250.00 Fifth Third Investment Total Subtract S198/750.0 • 111/27/2023 4.63% 27/250.00 5 394 89.250.00 Fifth Third Investment Total Subtract S198/750.0 • 111/23/2022 4.65% 111/25/2024 2.99 \$9.256.45 5 4.55% 111/25/2014 2.99 \$9.256.45% 111/25/2014 2.99 \$9.256.4								
U.S. Treasury Note U.S. Treasure \$494/288 11/97/023								
U.S. Treasury Note U.S. Treasure S198,750.00 + 11/9/2023								
City National Bank								
City National Bank	Fifth Third Investment Total Subto	otal	\$3,086,724.22					
Univest Bank & Trust Co	RedTree Investment Group - Investments							
Univest Bank & Trust Co	· · · · · · · · · · · · · · · · · · ·	Certificates of Deposit	\$243.756.00 +	11/23/2022	4.85%	11/25/2024	299	\$23,654,55
Royal Bank of Canada (RBC)								
PMorgan		•						
Bank of Montreal				7/6/2023		4/1/2024		
MUFG Bank	ğ .							
Natixis NY								
TD USA	Natixis NY				5.90%			
Canadian Imp Holding	TD USA		\$478,775.00 +		5.91%	4/8/2024		
Bank of America Commercial Paper \$240,500.00 \$10,47,2023 \$5,93% \$5,31/2024 \$121 \$0,000 \$10,0000 \$10,00000000000000000000000000000000000	Canadian Imp Holding		\$239,425.00 +	7/24/2023	5.89%	4/19/2024	79	\$0.00
Natixis NY	MUFG Bank		\$239,428.89 +	7/26/2023	5.93%	4/19/2024	79	\$0.00
TD USA	Bank of America	Commercial Paper	\$240,500.00 +	10/4/2023	5.93%	5/31/2024	121	\$0.00
Bank of America Commercial Paper \$240,381.25 10/5/2023 5.93% 6/4/2024 125 \$0.00 MUFG Bank Commercial Paper \$190,160.48 12/29/2023 5.89% 6/13/2024 134 \$0.00 Toyota Motor Credit Commercial Paper \$239,464.18 10/3/2023 5.89% 6/28/2024 149 \$0.00 Natixis NY Commercial Paper \$240,488.06 11/2/2023 5.89% 6/28/2024 152 \$0.00 Bank of America Commercial Paper \$240,488.06 11/2/2023 5.89% 7/1/2024 152 \$0.00 Bank of America Commercial Paper \$347,477.70 10/17/2023 5.89% 7/1/2024 163 \$0.00 Bank of America Commercial Paper \$479,637.50 11/30/2023 5.69% 8/26/2024 208 \$0.00 Federal Farm Credit Bank U.S. Gov't Agency Note \$229,650.40 7/26/2023 5.93% 9/26/2024 208 \$0.00 Federal Home Loan Bank U.S. Gov't Agency Note \$150,000.00 6/28/2021 0.40% 6/28/2024 149 \$1.095.00 Federal Home Loan Bank U.S. Gov't Agency Note \$450,000.00 1/29/2024 5.56% 8/13/2024 195 \$0.00 Federal Farm Credit Bank U.S. Gov't Agency Note \$260,000.00 8/26/2021 0.40% 6/28/2024 208 \$2.782.00 Federal Farm Credit Bank U.S. Gov't Agency Note \$134,046.50 9/30/2022 4.25% 9/30/2025 608 \$14,343.75 Federal Home Loan Bank U.S. Gov't Agency Note \$134,046.50 9/30/2022 4.25% 9/30/2025 608 \$14,343.75 Federal Home Loan Bank U.S. Gov't Agency Note \$189,910.70 1/26/2023 4.75% 3/8/2024 37 \$9.025.00 Federal Home Loan Bank U.S. Gov't Agency Note \$189,910.70 1/26/2023 4.75% 3/8/2024 37 \$9.025.00 Federal Home Loan Bank U.S. Gov't Agency Note \$189,910.70 1/26/2023 4.75% 3/8/2024 37 \$9.025.00 Federal Home Loan Bank U.S. Gov't Agency Note \$172,200.00 1/31/2024 4.17% 1/25/2029 1821 \$0.00 Federal Home Loan Bank U.S. Gov't Agency Note \$172,200.00 1/31/2024 4.17% 1/25/2029 1821 \$0.00 Federal Home Loan Bank U.S. Gov't Agency Note \$189,910.70 1/31/2024 4.17% 1/25/2024	Natixis NY	Commercial Paper	\$478,978.61 +	9/11/2023	5.94%	6/3/2024	124	\$0.00
MUFG Bank	TD USA	Commercial Paper	\$239,481.25 +	9/7/2023	5.86%	6/3/2024	124	\$0.00
Toyota Motor Credit	Bank of America	Commercial Paper	\$240,381.25 +	10/5/2023	5.93%	6/4/2024	125	\$0.00
Natixis NY	MUFG Bank	Commercial Paper	\$190,160.48 +	12/29/2023	5.49%	6/13/2024	134	\$0.00
Bank of America Commercial Paper \$344,747.70 + 10/17/2023 5.92% 7/12/2024 163 \$0.00 \$0	Toyota Motor Credit	Commercial Paper	\$239,464.18 +	10/3/2023	5.89%	6/28/2024	149	\$0.00
Bank of America Commercial Paper \$479,637.50 + 11/30/2023 5.66% 8/26/2024 208 \$0.00	Natixis NY	Commercial Paper	\$240,488.06 +	11/2/2023	5.88%	7/1/2024	152	\$0.00
Federal Farm Credit Bank U.S. Gov't Agency Note \$229,650.40 + 7/26/2023 5.39% 9/26/2024 239 \$0.00 3) Federal Home Loan Bank U.S. Gov't Agency Note \$150,000.00 + 1/29/2024 5.69% 8/13/2024 149 \$1.095.00 4) Federal Home Loan Bank U.S. Gov't Agency Note \$260,000.00 + 8/26/2021 0.40% 8/26/2024 208 \$2,782.00 4) Federal Home Loan Bank U.S. Gov't Agency Note \$260,000.00 + 8/26/2021 0.54% 8/26/2024 208 \$2,782.00 5.20%	Bank of America	Commercial Paper	\$344,747.70 +	10/17/2023	5.92%	7/12/2024	163	\$0.00
Sederal Home Loan Bank U.S. Gov't Agency Note \$150,000.00 + 6/28/2021 0.40% 6/28/2024 149 \$1,095.00 Federal Home Loan Bank U.S. Gov't Agency Note \$450,000.00 + 1/29/2024 5.56% 8/13/2024 195 \$0.00 \$0.00 \$1,000.00	Bank of America	Commercial Paper	\$479,637.50 +	11/30/2023	5.66%	8/26/2024	208	\$0.00
Federal Home Loan Bank U.S. Gov't Agency Note \$450,000.00 + 1/29/2024 5.56% 8/13/2024 195 \$0.00	Federal Farm Credit Bank		\$229,650.40 +	7/26/2023	5.39%	9/26/2024		
4) Federal Home Loan Bank U.S. Gov't Agency Note Federal Farm Credit Bank U.S. Gov't Agency Note Federal Home Loan Bank U.S. Gov't Agency Note Federal Home Loan Bank U.S. Gov't Agency Note S134,046.50 + 9/30/2022 4.25% 9/30/2025 608 \$14,343.75 Federal Home Loan Bank U.S. Gov't Agency Note Federal Home Loan Bank U.S. Gov't Agency Note S298,137.00 + 3/30/2023 3.86% 3/30/2026 789 \$34,875.00 Federal Home Loan Bank U.S. Gov't Agency Note S298,137.00 + 3/30/2023 3.86% 3/30/2026 789 \$34,875.00 Federal Home Loan Bank U.S. Gov't Agency Note S298,137.00 + 3/30/2023 3.86% 3/30/2026 789 \$34,875.00 Federal Home Loan Bank U.S. Agency Note S307,536.90 + 9/27/2023 5.53% 3/25/2026 784 \$0.00 U.S. Treasury Note U.S. Treasurer S24,466.80 + 1/31/2024 4.20% 6/15/2026 866 \$0.00 U.S. Treasury Note U.S. Treasurer S24,658.20 + 6/30/2021 0.42% 4/15/2024 75 \$1,875.00 Government Debt - Federal Agency Subtotal \$10,027,177.82 \$10,027,177.8	Federal Home Loan Bank	9 9	\$150,000.00 +		0.40%	6/28/2024	149	\$1,095.00
Federal Farm Credit Bank U.S. Gov't Agency Note \$134,046.50 + 9/30/2022 4.25% 9/30/2025 608 \$14,343.75 Federal Home Loan Bank U.S. Gov't Agency Note \$189,910.70 + 1/26/2023 4.75% 3/8/2024 37 \$9,025.00								
Federal Home Loan Bank U.S. Gov't Agency Note \$189,910.70 + 1/26/2023 4.75% 3/8/2024 37 \$9,025.00 Federal Farm Credit Bank U.S. Gov't Agency Note \$298,137.00 + 3/30/2023 3.88% 3/30/2026 789 \$34,875.00 Federal Home Loan Bank U.S. Gov't Agency Note \$172,200.00 + 1/31/2024 4.17% 1/25/2029 1821 \$0.00 Federal Home Loan Bank U.S. Agency Notes \$307,536.90 + 9/27/2023 5.53% 3/25/2026 784 \$0.00	,							
Federal Farm Credit Bank U.S. Gov't Agency Note \$298,137.00 + 3/30/2023 3.88% 3/30/2026 789 \$34,875.00 Federal Home Loan Bank U.S. Gov't Agency Note \$172,200.00 + 1/31/2024 4.17% 1/25/2029 1821 \$0.00 \$1.00.00 \$	Federal Farm Credit Bank							
Federal Home Loan Bank U.S. Gov't Agency Note \$172,200.00 + 1/31/2024 4.17% 1/25/2029 1821 \$0.00 Federal Home Loan Bank U.S. Agency Notes \$307,536.90 + 9/27/2023 5.53% 3/25/2026 784 \$0.00 U.S. Treasury Note U.S. Treasurer \$324,466.80 + 1/31/2024 4.20% 6/15/2026 866 \$0.00 U.S. Treasury Note U.S. Treasurer \$249,658.20 + 6/30/2021 0.42% 4/15/2024 75 \$1,875.00 Government Debt - Federal Agency Subtotal \$10,027,177.82 Federated Govt Obligations Is Money Market \$602,679.47 + 1/31/2024 2.10% 2/1/2024 1 \$34.67 Star Ohio - General Money Market \$18,334.06 + 1/31/2024 2.10% 2/1/2024 1 \$1.05 Alterian Funds \$11,288,873.19 Total Interim Funds \$24,402,775.23 ACTIVE FUNDS - General Operating Funds \$10,102,651.98 + 1/31/2024 0.00% 2/1/2024 1 \$5.54 Star Commonwealth Bank Checking - General \$10,102,651.98 + 1/31/2024 0.00% 2/1/2024 1 \$5.54 ACTIVE FUNDS - General Operating Funds \$10,102,651.98 + 1/31/2024 0.00% 2/1/2024 1 \$0.00% Total Active Funds \$10,236,266.20 \$10,236								
Federal Home Loan Bank U.S. Agency Notes \$307,536.90 + 9/27/2023 5.53% 3/25/2026 784 \$0.00 U.S. Treasury Note U.S. Treasurer \$324,466.80 + 1/31/2024 4.20% 6/15/2026 866 \$0.00 1) U.S. Treasury Note U.S. Treasurer \$249,658.20 + 6/30/2021 0.42% 4/15/2024 75 \$1,875.00 \$1,0027,177.82 \$1,								
U.S. Treasury Note 1) U.S. Treasurer 244,668.0 + 1/31/2024 4.20% 6/15/2026 866 \$0.00 1) U.S. Treasury Note U.S. Treasurer 3244,668.0 + 1/31/2021 0.42% 4/15/2024 75 \$1,875.00 Government Debt - Federal Agency Subtotal 510,027,177.82 Cash Accounts 1) First Commonwealth Bank Checking - SM \$129,366.06 + 1/31/2024 0.06% 2/1/2024 1 \$0.21 2) Federated Govt Obligations Is Money Market \$602,679.47 + 1/31/2024 2.10% 2/1/2024 1 \$34.67 3) First American Obligations Fund Money Market \$18,334.06 + 1/31/2024 2.10% 2/1/2024 1 \$1.05 4) Star Ohio - General Money Market \$10,538,493.60 + 1/31/2024 2.28% 2/1/2024 1 \$658.29 Cash Account Subtotal \$11,288,873.19 Total Interim Funds ACTIVE FUNDS - General Operating Funds 2) First Commonwealth Bank Checking - General \$10,102,651.98 + 1/31/2024 0.02% 2/1/2024 1 \$5.54 2) First Commonwealth Bank Checking - Payroll \$133,614.22 + 1/31/2024 0.00% 2/1/2024 1 \$0.00% 2/1/2024								
1) U.S. Treasury Note U.S. Treasurer \$249,658.20 + 6/30/2021 0.42% 4/15/2024 75 \$1,875.00 Government Debt - Federal Agency Subtotal \$10,027,177.82 Cash Accounts 1) First Commonwealth Bank Checking - SM \$129,366.06 + 1/31/2024 0.06% 2/1/2024 1 \$0.21 2) Federated Govt Obligations Is Money Market \$602,679.47 + 1/31/2024 2.10% 2/1/2024 1 \$34.67 3) First American Obligations Fund Money Market \$18,334.06 + 1/31/2024 2.10% 2/1/2024 1 \$1.05 4) Star Ohio - General Money Market \$10,538,493.60 + 1/31/2024 2.28% 2/1/2024 1 \$658.29 Cash Account Subtotal \$11,288,873.19 Total Interim Funds \$24,402,775.23 ACTIVE FUNDS - General Operating Funds 2) First Commonwealth Bank Checking - General Checking - Payroll \$133,614.22 + 1/31/2024 0.00% 2/1/2024 1 \$0.00 2/1/2024 1 \$5.54 2) First Commonwealth Bank Checking - Payroll \$133,614.22 + 1/31/2024 0.00% 2/1/2024 1 \$0.00 2/1/2024 1 \$0.00		0 3						
Star Ohio - General Operating Funds Star Ohecking - Subtotal Star Ohecking - General Operating Funds Star Ohecking - Payroll Star Ohe								
Cash Accounts 1) First Commonwealth Bank Checking - SM \$129,366.06 + 1/31/2024 0.06% 2/1/2024 1 \$0.21 2) Federated Govt Obligations Is Money Market \$602,679.47 + 1/31/2024 2.10% 2/1/2024 1 \$34.67 3) First American Obligations Fund Money Market \$18,334.06 + 1/31/2024 2.10% 2/1/2024 1 \$1.05 4) Star Ohio - General Money Market \$10,538,493.60 + 1/31/2024 2.28% 2/1/2024 1 \$658.29 Cash Account Subtotal \$11,288,873.19 Total Interim Funds \$24,402,775.23 ACTIVE FUNDS - General Operating Funds 1) First Commonwealth Bank Checking - General 2) First Commonwealth Bank Checking - Payroll \$13,614.22 + 1/31/2024 0.00% 2/1/2024 1 \$0.00% 2/1/2024 2/1/2024 2/1/2024 2/1/2024 2/1/2024 2/1/2024 2/1/2024 2/1/2024 2/1/2024 2	1) U.S. Treasury Note	U.S. Treasurer		6/30/2021	0.42%	4/15/2024	75	\$1,875.00
1) First Commonwealth Bank Checking - SM \$129,366.06 + 1/31/2024 0.06% 2/1/2024 1 \$0.21 2/1 Federated Govt Obligations Is Money Market \$602,679.47 + 1/31/2024 2.10% 2/1/2024 1 \$34.67 3/1 First American Obligations Fund Money Market \$18,334.06 + 1/31/2024 2.10% 2/1/2024 1 \$1.05 4/1 Star Ohio - General Money Market \$10,538,493.60 + 1/31/2024 2.28% 2/1/2024 1 \$658.29 Cash Account Subtotal \$11,288,873.19	Government Debt - Federal Agend	cy Subtotal	\$10,027,177.82					
1) First Commonwealth Bank Checking - SM \$129,366.06 + 1/31/2024 0.06% 2/1/2024 1 \$0.21 2) Federated Govt Obligations Is Money Market \$602,679.47 + 1/31/2024 2.10% 2/1/2024 1 \$34.67 3) First American Obligations Fund Money Market \$18,334.06 + 1/31/2024 2.10% 2/1/2024 1 \$1.05 4) Star Ohio - General Money Market \$10,538,493.60 + 1/31/2024 2.28% 2/1/2024 1 \$658.29 Cash Account Subtotal \$11,288,873.19 \$ Total Interim Funds \$24,402,775.23 \$ ACTIVE FUNDS - General Operating Funds	Cash Accounts							
2) Federated Govt Obligations Is Money Market \$602,679.47 + 1/31/2024 2.10% 2/1/2024 1 \$34.67 3) First American Obligations Fund Money Market \$18,334.06 + 1/31/2024 2.10% 2/1/2024 1 \$1.05 4) Star Ohio - General Money Market S10,538,493.60 + 1/31/2024 2.28% 2/1/2024 1 \$658.29 Cash Account Subtotal \$11,288,873.19	1) First Commonwealth Bank	Checking - SM	\$129,366.06 +	1/31/2024	0.06%	2/1/2024	1	\$0.21
3) First American Obligations Fund		=	\$602,679.47 +	1/31/2024	2.10%	2/1/2024	1	\$34.67
Cash Account Subtotal \$11,288,873.19 Total Interim Funds \$24,402,775.23 ACTIVE FUNDS - General Operating Funds \$10,102,651.98 + 1/31/2024 1/31/2024 0.02% 2/1/2024 1 \$5.54 2) First Commonwealth Bank Checking - Payroll \$133,614.22 + 1/31/2024 0.00% 2/1/2024 1 \$0.00 Total Active Funds \$10,236,266.20 <td>3) First American Obligations Fund</td> <td>=</td> <td>\$18,334.06 +</td> <td>1/31/2024</td> <td>2.10%</td> <td>2/1/2024</td> <td>1</td> <td>\$1.05</td>	3) First American Obligations Fund	=	\$18,334.06 +	1/31/2024	2.10%	2/1/2024	1	\$1.05
Total Interim Funds \$24,402,775.23 ACTIVE FUNDS - General Operating Funds 1) First Commonwealth Bank Checking - General Checking - General Checking - Payroll \$10,102,651.98 + 1/31/2024	4) Star Ohio - General	Money Market	\$10,538,493.60 +	1/31/2024	2.28%	2/1/2024	1	\$658.29
ACTIVE FUNDS - General Operating Funds 1) First Commonwealth Bank 2) First Commonwealth Bank Checking - Payroll 1) Stal Active Funds Checking - Payroll 10,102,651.98 + 1/31/2024 0.02% 2/1/2024 1 \$5.54 1/31/2024 0.00% 2/1/2024 1 \$0.00% 1/31/2024 0.00% 2/1/2024 1 \$0.00%	Cash Account Subtotal		\$11,288,873.19					
1) First Commonwealth Bank Checking - General 2) First Commonwealth Bank Checking - Payroll \$10,102,651.98 + 1/31/2024 0.02% 2/1/2024 1 \$5.54 2) First Commonwealth Bank Checking - Payroll \$133,614.22 + 1/31/2024 0.00% 2/1/2024 1 \$0.00 2/1/2024 \$0.00	Total Interim Funds		\$24,402,775.23					
1) First Commonwealth Bank Checking - General 2) First Commonwealth Bank Checking - Payroll \$10,102,651.98 + 1/31/2024 0.02% 2/1/2024 1 \$5.54 2) First Commonwealth Bank Checking - Payroll \$133,614.22 + 1/31/2024 0.00% 2/1/2024 1 \$0.00 2/1/2024 \$0.00	ACTIVE FUNDS - General Operating Funds							
Total Active Funds \$10,236,266.20		Checking - General	\$10,102,651.98 +	1/31/2024	0.02%	2/1/2024	1	\$5.54
	2) First Commonwealth Bank	Checking - Payroll	\$133,614.22 +	1/31/2024	0.00%	2/1/2024	1	\$0.00
Total Active and Interim Funds - General Operating \$34,639,041.43 2.54% 89 \$4,801,872.93	Total Active Funds		\$10,236,266.20					
	Total Active and Interim Funds - General Ope	erating	\$34,639,041.43		2.54%		89	\$4,801,872.93

BIG WALNUT LOCAL SCHOOL DISTRICT CONSTRUCTION - INVESTMENT PORTFOLIO January 31, 2024

<u>Institution</u>	Instrument Type	<u>Cost Basis</u>	<u>Purchase</u> <u>Date</u>	<u>Yield</u> <u>Rate</u>	<u>Maturity</u> <u>Date</u>	<u>Days to</u> <u>Maturity</u>	Est. Earnings Remaining
May 2019 - Bond Proceeds							
8) First American Treasury Obligations Fund	Money Market	\$950,135.12 +	1/31/2024	2.10%	2/1/2024	1	\$54.67
9) Star Ohio - Construction Fund	Money Market	\$88,454.12 +	1/31/2024	2.28%	2/1/2024	1	\$5.53
Subtotal		\$1,038,589.24					
Total May 2019 - Bond Proceeds		\$1,038,589.24					
Grand Total Construction Proceed	s	\$1,038,589.24		2.12%		1	\$5,010,060.20

BIG WALNUT LOCAL SCHOOL DISTRICT INVESTMENT EARNINGS REVENUE

January 31, 2024

Fund	Month to Date	Year to Date
General Fund (001)	\$106,349.01	\$793,017.97
Building Project Fund (004-9017)	\$4,433.56	\$52,729.16
Food Service Fund (006)	\$2,711.03	\$17,766.83
Sunbury Meadows CDA (022-9200)	\$97.32	\$554.38
Auxillary Services Fund (401)	\$181.42	\$2,059.77
Total All Funds	\$113,772.34	\$866,128.11

Thank you for your review of the January 2024 Big Walnut Local School District Financial Report.



Big Walnut Local School District 110 Tippett Court Sunbury, OH 43074