Big Walnut Local School District

Monthly Financial Report

for the month ended November 30, 2023



Prepared By: Darren Jenkins Treasurer

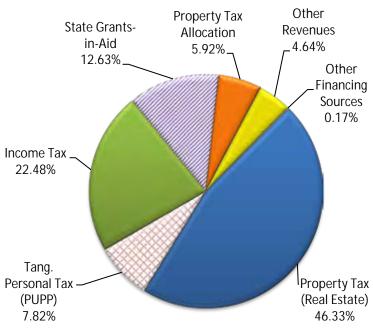
Table of Contents

| <u>Description</u> | <u>Page</u> |
|--|-------------|
| Pie Chart of Estimated Revenue and Expenditures for fiscal years 2023-24 and 2013-14 | 1 |
| Comparison of Fiscal Year 2024 YTD Estimated Revenue and Expenditures with Fiscal Year 2024 YTD Actuals | 2 |
| Variance Analysis | |
| Comparison of Monthly Ending Cash Balances | 4 & 5 |
| Comparison of Monthly and Total Revenues & Other Financing Sources | 6 & 7 |
| Comparison of Monthly and Total General Property Tax (Real Estate) | 8 & 9 |
| Comparison of Monthly and Total Tangible Personal Property Tax (PUPP) | 10 & 11 |
| Comparison of Monthly and Total Income Tax | 12 & 13 |
| Comparison of Monthly and Total State Grants-in-Aid (Unrestricted & Restricted) | 14 & 15 |
| Comparison of Monthly and Total State Property Tax Allocations | 16 & 17 |
| Comparison of Monthly and Total Other Revenues & Other Financing Sources | 18 & 19 |
| Comparison of Monthly and Total Expenditures & Other Financing Uses | 20 & 21 |
| Comparison of Monthly and Total Personal Services (Salaries & Wages) | 22 & 23 |
| Comparison of Monthly and Total Employees' Retirement/Insurance Benefits | 24 & 25 |
| Comparison of Monthly and Total Purchased Services | 26 & 27 |
| Comparison of Monthly and Total Supplies and Materials | 28 & 29 |
| Comparison of Monthly and Total Capital Outlay | 30 & 31 |
| Comparison of Monthly and Total Other Expenditure Objects & Other Financing Uses | 32 & 33 |
| All Funds Reports | |
| Receipts, Expenditures and Fund Balances All Funds (Fund Report) | 35 |
| Summary Check Register (Disbursement Report) | 36 - 44 |
| Comparison of Fiscal Year 2024 YTD Appropriations with Fiscal YTD Actual Expenditures – All Funds (excluding General Fund) | 47 |
| Investments - All Funds | 48 - 50 |

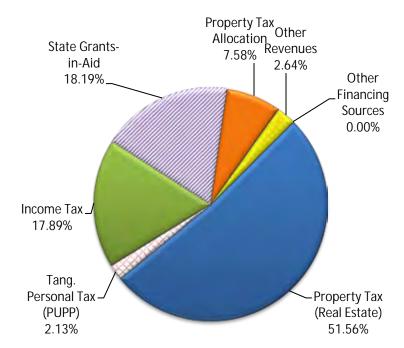


EST. GENERAL FUND REVENUE FY24 \$57,196,300

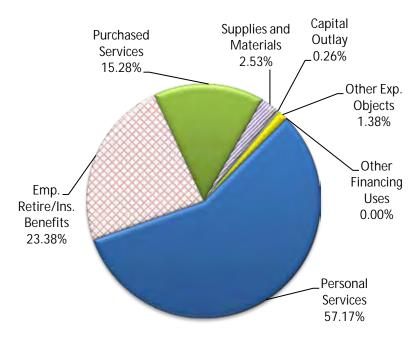
EST. GENERAL FUND REVENUE FY14 \$30,203,662



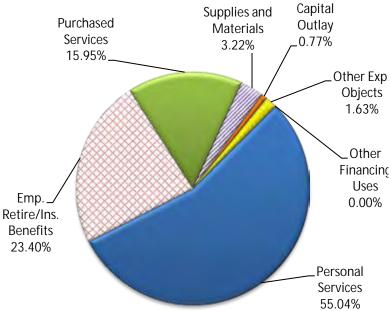
EST. GENERAL FUND EXPENDITURES FY24 \$51,522,171



EST. GENERAL FUND EXPENDITURES FY14 \$29,020,690



Enrollment FY 2024 4,281 as of 8/17/2022



 FY 2014
 % Change

 3,150
 35.90%

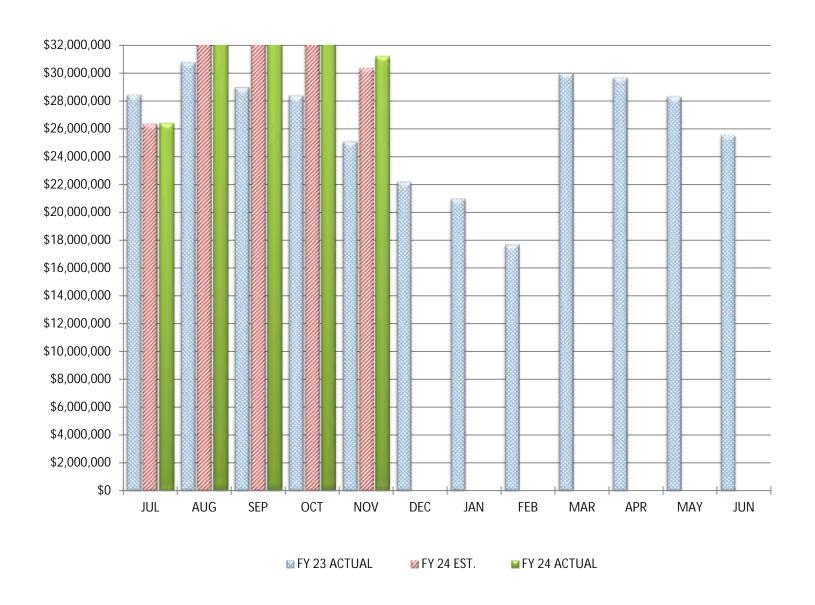
COMPARISON OF FISCAL YEAR 2024 YEAR-TO-DATE ESTIMATED REVENUES AND EXPENDITURES WITH FISCAL YEAR 2024 YEAR-TO-DATE ACTUALS GENERAL & REQUIRED DEBT SERVICE FUNDS ONLY

| CATEGORY | FY 24 EST. | FY 24 ACTUAL | VARIANCE | PERCENTAGE |
|--------------------------------------|--------------|--------------|---------------|------------|
| Revenues | | | | |
| General Property Tax (Real Estate) | \$11,567,069 | \$11,481,688 | (\$85,381) | -0.7% |
| Tangible Personal Property (PUPP) | 2,232,568 | 2,229,802 | (2,766) | -0.1% |
| Income Tax | 7,011,922 | 6,390,202 | (621,720) | -8.9% |
| Unrestricted State Grants-in-Aid | 2,799,716 | 3,136,221 | 336,506 | 12.0% |
| Restricted State Grants-in-Aid | 131,529 | 52,625 | (78,904) | -60.0% |
| Property Tax Allocation (Reimb.) | 1,658,336 | 1,620,481 | (37,855) | -2.3% |
| All Other Revenues | 1,202,781 | 1,964,309 | 761,529 | 63.3% |
| Total Revenues | 26,603,921 | 26,875,328 | 271,408 | 1.0% |
| Other Financing Sources | | | | |
| Advances-In | \$0 | \$0 | \$0 | 0.0% |
| All Other Financing Sources | 7,050 | 4,874 | (2,176) | -30.9% |
| Total Other Financing Sources | 7,050 | 4,874 | (2,176) | -30.9% |
| Total Revenues & Other Fin. Sources | \$26,610,971 | \$26,880,202 | \$269,231 | 1.0% |
| Expenditures | | | | |
| Personal Services (Salaries & Wages) | \$12,212,466 | \$12,127,103 | (\$85,363) | -0.7% |
| Retirement/Insurance Benefits | 4,980,074 | 4,767,479 | (212,595) | -4.3% |
| Purchased Services | 3,047,477 | 2,691,672 | (355,805) | -11.7% |
| Supplies and Materials | 1,078,824 | 1,093,696 | 14,872 | 1.4% |
| Capital Outlay | 122,122 | 199,378 | 77,256 | 63.3% |
| Other Expenditure Objects | 345,739 | 349,924 | 4,185 | 1.2% |
| Total Expenditures | 21,786,702 | 21,229,252 | (557,450) | -2.6% |
| Other Financing Uses | | | | |
| Operating Transfers-Out | \$0 | \$0 | \$0 | 0.0% |
| Advances-Out | 0 | 0 | 0 | 0.0% |
| All Other Financing Uses | 0 | 0 | 0 | 0.0% |
| Total Other Financing Uses | \$0 | \$0 | \$0 | 0.0% |
| Total Expenditures & Other Fin. Uses | \$21,786,702 | \$21,229,252 | (\$557,450) | -2.6% |
| Excess of Revenues & Other Fin. | | | | |
| Sources over (under) Expenditures & | | | | |
| Other Fin. Uses | \$4,824,269 | \$5,650,951 | \$826,682 | 17.1% |
| Beginning Cash Balance July 1 | \$25,566,322 | \$25,566,322 | \$0 | 0.0% |
| Ending Cash Balance | \$30,390,591 | \$31,217,273 | \$826,682 | 2.7% |
| Estimated Encumbrances | \$0 | \$3,438,782 | (\$3,438,782) | |
| Unreserved Fund Balance | \$30,390,591 | \$27,778,491 | (\$2,612,100) | |



VARIANCE ANALYSIS - GENERAL FUND

COMPARISON OF MONTHLY ENDING CASH BALANCES

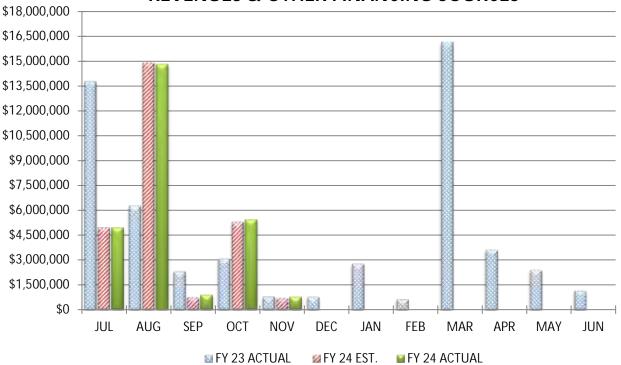


COMPARISON OF MONTHLY ENDING CASH BALANCES

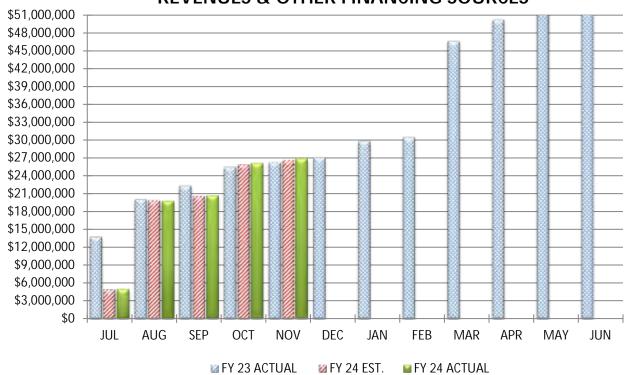
November 30, 2023

| Actual Cash Balance | | \$31,217,273 |
|--------------------------------|------|--------------|
| Estimated Cash Balance | | \$30,390,591 |
| Variance From Estimate | OVER | \$826,682 |
| Percent Variance From Estimate | OVER | 2.72% |
| Previous Year Cash Balance | | \$25,104,359 |

COMPARISON OF TOTAL MONTHLY REVENUES & OTHER FINANCING SOURCES



COMPARISON OF TOTAL YEAR-TO-DATE REVENUES & OTHER FINANCING SOURCES

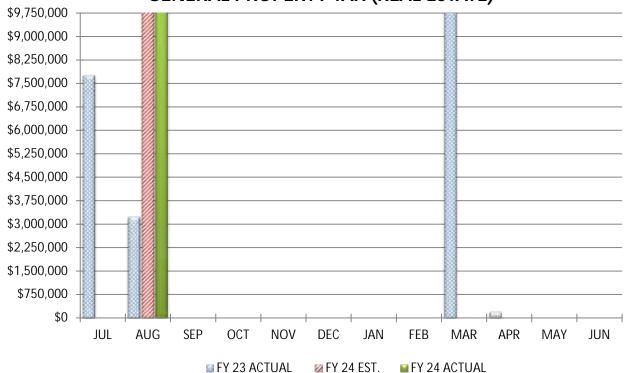


COMPARISON TOTAL REVENUES & OTHER FINANCING SOURCES

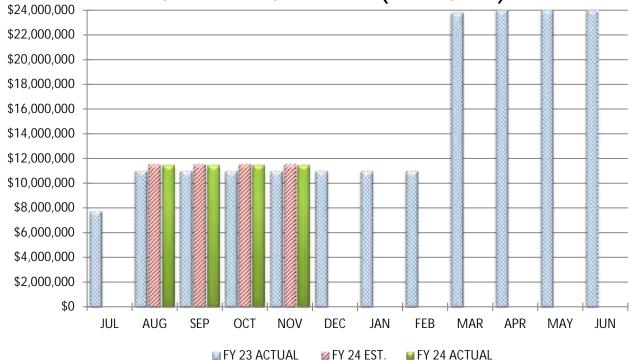
November 30, 2023

| | | MONTH | | YEAR-TO-DATE |
|------------------------------|---------|-----------|--------|--------------|
| Actual Receipts | | \$765,725 | | \$26,880,202 |
| Estimated Receipts | | \$702,092 | | \$26,610,971 |
| | | | | |
| Variance From Estimate | OVER | \$63,633 | OVER | \$269,231 |
| Variance From Estimate | OVER | 9.06% | OVER | 1.01% |
| Actual Prior Year | | \$798,621 | | \$26,304,152 |
| Total 2023-2024 Estimate | | | | \$57,196,300 |
| Percent Of Total Estimate Re | eceived | | | 47.00% |
| Percent Of Budget Year Com | pleted | 5 [| Months | 41.67% |

COMPARISON OF TOTAL MONTHLY GENERAL PROPERTY TAX (REAL ESTATE)



COMPARISON OF TOTAL YEAR-TO-DATE GENERAL PROPERTY TAX (REAL ESTATE)

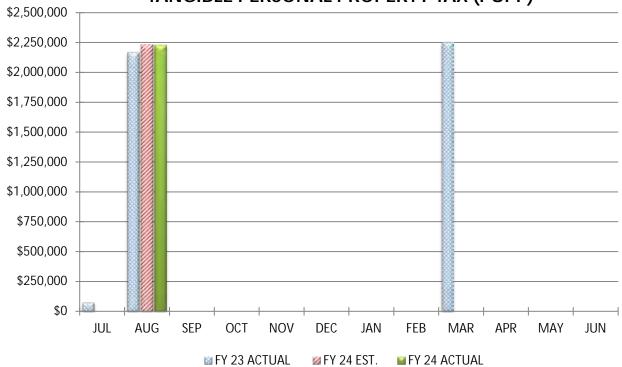


COMPARISON OF GENERAL PROPERTY TAX (REAL ESTATE)

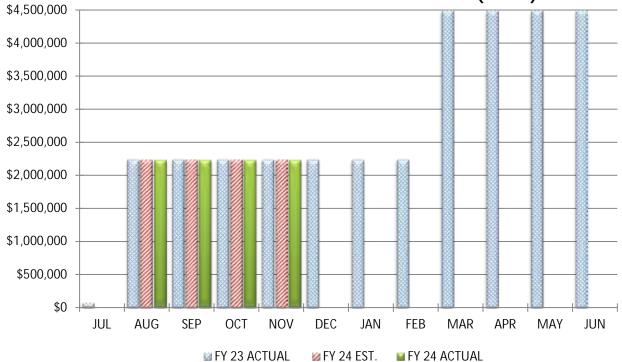
November 30, 2023

| | MONTH | | YEAR-TO-DATE |
|------------------------------------|-------|--------|--------------|
| Actual Real Estate Tax Receipts | \$0 | | \$11,481,688 |
| Estimated Real Estate Tax Receipts | \$0 | | \$11,567,069 |
| | | | |
| Variance From Estimate | \$0 | UNDER | (\$85,381) |
| Variance From Estimate | 0.00% | UNDER | -0.74% |
| Actual Prior Year | \$0 | | \$11,028,971 |
| Total 2023-2024 Estimate | | | \$26,501,573 |
| Percent Of Total Estimate Received | | | 43.32% |
| Percent Of Budget Year Completed | 5 | months | 41.67% |

COMPARISON OF TOTAL MONTHLY TANGIBLE PERSONAL PROPERTY TAX (PUPP)



COMPARISON OF TOTAL YEAR-TO-DATE TANGIBLE PERSONAL PROPERTY TAX (PUPP)

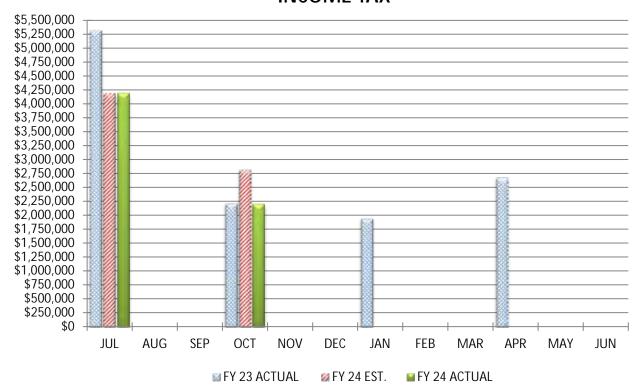


COMPARISON OF TANGIBLE PERSONAL PROPERTY TAX (PUPP)

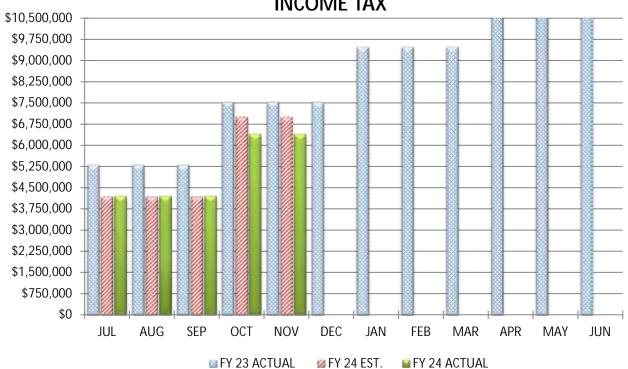
November 30, 2023

| | MONTH | | YEAR-TO-DATE |
|------------------------------------|-------|--------|--------------|
| Actual PUPP Tax Receipts | \$0 | | \$2,229,802 |
| Estimated PUPP Tax Receipts | \$0 | | \$2,232,568 |
| | | | |
| Variance From Estimate | \$0 | UNDER | (\$2,766) |
| Variance From Estimate | 0.00% | UNDER | -0.12% |
| Actual Prior Year | \$0 | | \$2,241,402 |
| Total 2023-2024 Estimate | | | \$4,474,344 |
| Percent Of Total Estimate Received | | | 49.84% |
| Percent Of Budget Year Completed | 5 | months | 41.67% |

COMPARISON OF TOTAL MONTHLY INCOME TAX



COMPARISON OF TOTAL YEAR-TO-DATE INCOME TAX

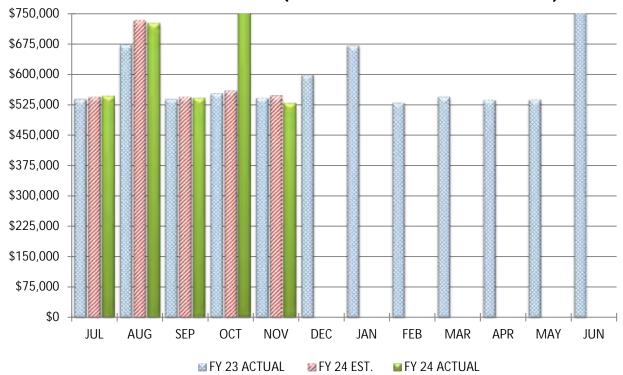


COMPARISON OF INCOME TAX

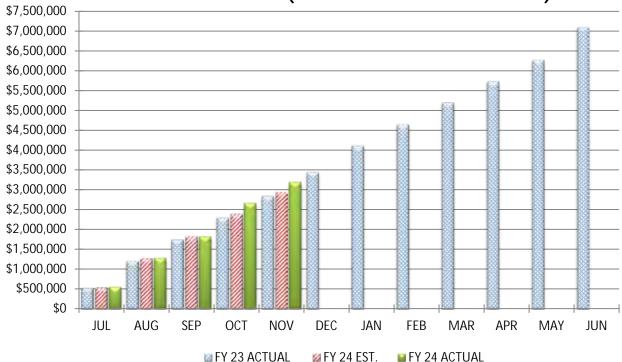
November 30, 2023

| | MONTH | | YEAR-TO-DATE |
|------------------------------------|-------|--------|--------------|
| Actual State Receipts | \$0 | | \$6,390,202 |
| Estimated State Receipts | \$0 | | \$7,011,922 |
| | | | |
| Variance From Estimate | \$0 | UNDER | (\$621,720) |
| Variance From Estimate | 0.00% | UNDER | -8.87% |
| Actual Prior Year | \$0 | | \$7,539,703 |
| Total 2023-2024 Estimate | | | \$12,860,456 |
| Percent Of Total Estimate Received | | | 49.69% |
| Percent Of Budget Year Completed | 5 | months | 41.67% |

COMPARISON OF TOTAL MONTHLY STATE GRANTS-IN-AID (UNRESTRICTED & RESTRICTED)



COMPARISON OF TOTAL YEAR-TO-DATE STATE GRANTS-IN-AID (URESTRICTED & RESTRICTED)

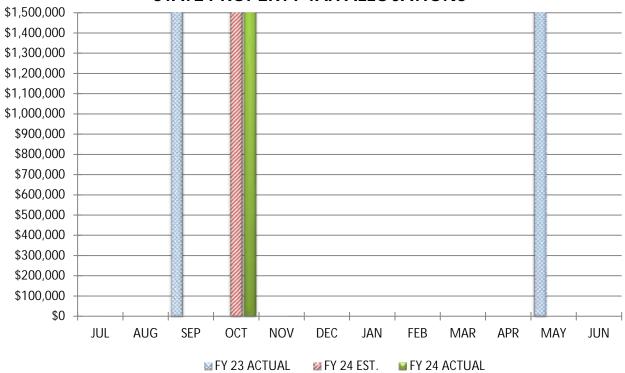


COMPARISON OF STATE GRANTS-IN-AID (UNRESTRICTED & RESTRICTED)

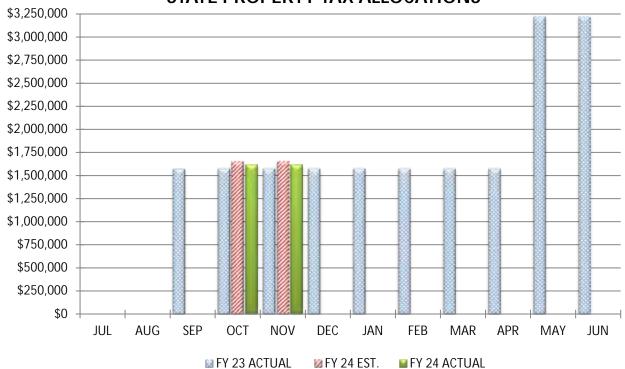
November 30, 2023

| | _ | MONTH | | YEAR-TO-DATE |
|-------------------------------|--------|------------|--------|--------------|
| Actual State Receipts | | \$528,828 | | \$3,188,846 |
| Estimated State Receipts | | \$548,204 | | \$2,931,245 |
| | | | | |
| Variance From Estimate | UNDER | (\$19,376) | OVER | \$257,601 |
| Variance From Estimate | UNDER | -3.53% | OVER | 8.79% |
| Actual Prior Year | | \$542,500 | | \$2,849,258 |
| Total 2023-2024 Estimate | | | | \$7,223,917 |
| Percent Of Total Estimate Rec | ceived | | | 44.14% |
| Percent Of Budget Year Comp | oleted | 5 ו | months | 41.67% |

COMPARISON OF TOTAL MONTHLY STATE PROPERTY TAX ALLOCATIONS



COMPARISON OF TOTAL YEAR-TO-DATE STATE PROPERTY TAX ALLOCATIONS

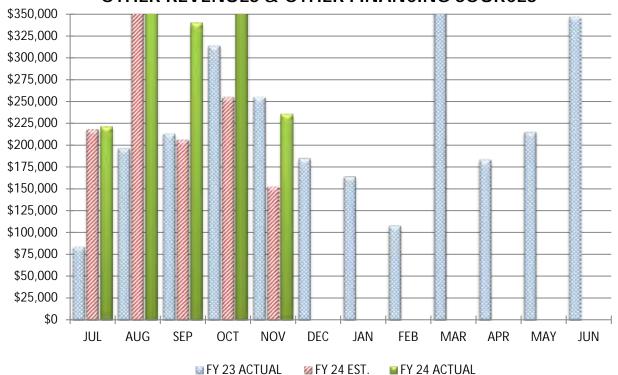


COMPARISON OF STATE PROPERTY TAX ALLOCATIONS

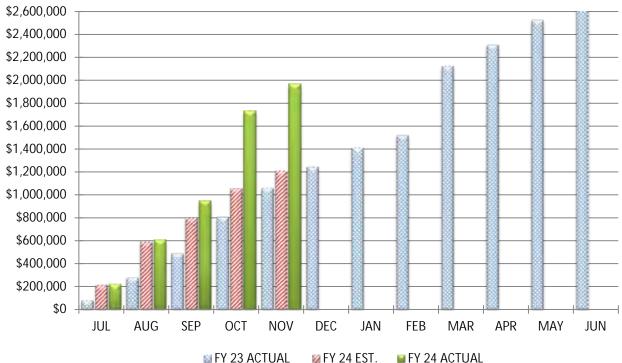
November 30, 2023

| | _ | MONTH | | YEAR-TO-DATE |
|--------------------------------|-------|---------|--------|--------------|
| Actual Tax Allocation Receipts | | \$1,037 | | \$1,620,481 |
| Estimated Tax Allocation Recei | pts | \$883 | | \$1,658,336 |
| | | | | |
| Variance From Estimate | OVER | \$154 | UNDER | (\$37,855) |
| Variance From Estimate | OVER | 17.45% | UNDER | -2.28% |
| Actual Prior Year | | \$841 | | \$1,580,802 |
| Total 2023-2024 Estimate | | | | \$3,387,624 |
| Percent Of Total Estimate Rece | eived | | | 47.84% |
| Percent Of Budget Year Compl | eted | 5 | months | 41.67% |

COMPARISON OF TOTAL MONTHLY OTHER REVENUES & OTHER FINANCING SOURCES



COMPARISON OF TOTAL YEAR-TO-DATE OTHER REVENUES & OTHER FINANCING SOURCES

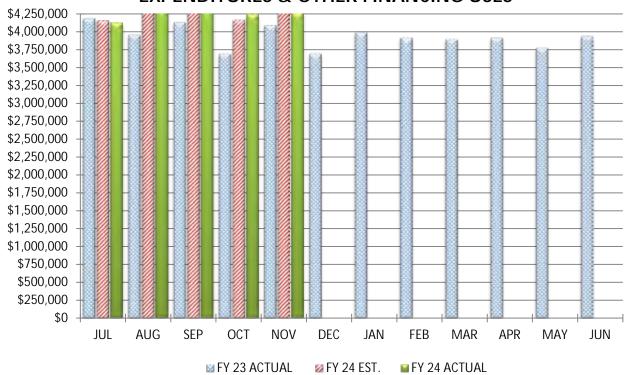


COMPARISON OF OTHER REVENUES & OTHER FINANCING SOURCES

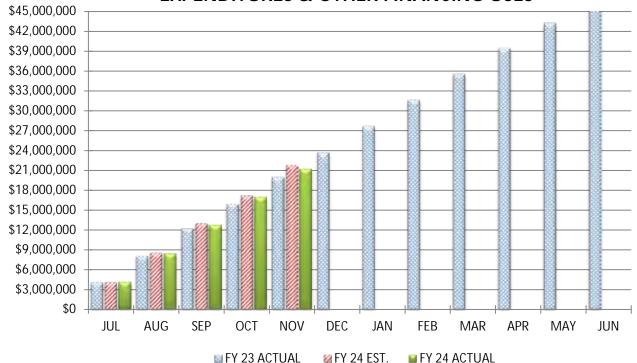
November 30, 2023

| | <u>-</u> | MONTH | | YEAR-TO-DATE |
|------------------------------|----------|-----------|--------|--------------|
| Actual Other Receipts | | \$235,860 | | \$1,969,183 |
| Estimated Other Receipts | | \$153,005 | | \$1,209,831 |
| | | | | |
| Variance From Estimate | OVER | \$82,855 | OVER | \$759,352 |
| Variance From Estimate | OVER | 54.15% | OVER | 62.77% |
| Actual Prior Year | | \$255,280 | | \$1,064,018 |
| Total 2023-2024 Estimate | | | | \$2,748,386 |
| Percent Of Total Estimate Re | ceived | | | 71.65% |
| Percent Of Budget Year Comp | oleted | 5 ו | months | 41.67% |

COMPARISON OF TOTAL MONTHLY EXPENDITURES & OTHER FINANCING USES



COMPARISON OF TOTAL YEAR-TO-DATE EXPENDITURES & OTHER FINANCING USES

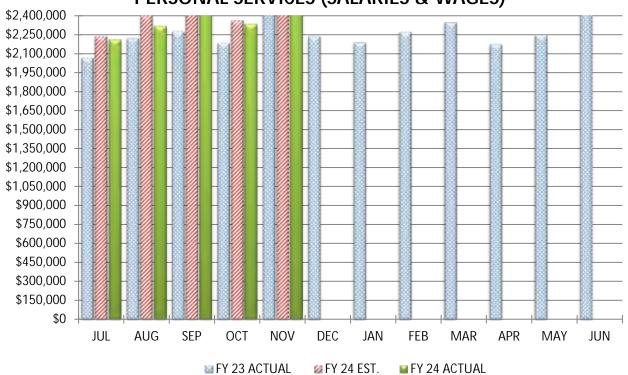


COMPARISON OF TOTAL EXPENDITURES & OTHER FINANCING USES

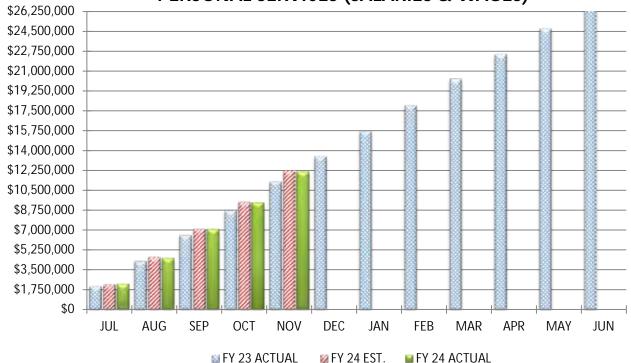
November 30, 2023

| | _ | MONTH | | YEAR-TO-DATE |
|-------------------------------|--------|-------------|--------|--------------|
| Actual Expenditures | | \$4,266,898 | | \$21,229,252 |
| Estimated Expenditures | | \$4,585,927 | | \$21,786,702 |
| | | | | |
| Variance From Estimate | UNDER | (\$319,029) | UNDER | (\$557,450) |
| Variance From Estimate | UNDER | -6.96% | UNDER | -2.56% |
| Actual Prior Year | | \$4,090,293 | | \$20,058,266 |
| Total 2023-2024 Estimate | | | | \$51,522,171 |
| Percent Of Total Estimate Spe | ent | | | 41.20% |
| Percent Of Budget Year Comp | oleted | 5 | months | 41.67% |

COMPARISON OF TOTAL MONTHLY PERSONAL SERVICES (SALARIES & WAGES)



COMPARISON OF TOTAL YEAR-TO-DATE PERSONAL SERVICES (SALARIES & WAGES)

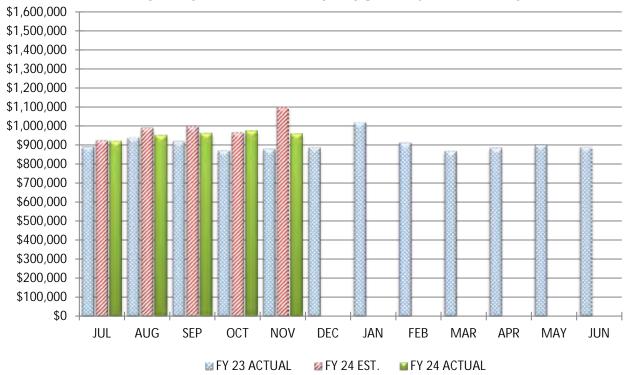


COMPARISON OF PERSONAL SERVICES (SALARIES & WAGES)

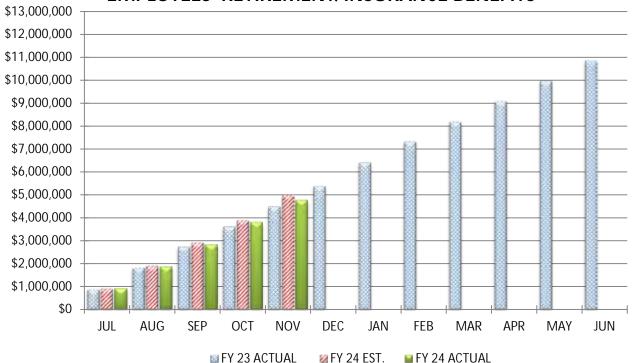
November 30, 2023

| | _ | MONTH | | YEAR-TO-DATE |
|----------------------------------|-------|-------------|--------|--------------|
| Actual Wage Expenditures | | \$2,727,084 | | \$12,127,103 |
| Estimated Wage Expenditures | | \$2,744,818 | | \$12,212,466 |
| | | | | |
| Variance From Estimate | UNDER | (\$17,734) | UNDER | (\$85,363) |
| Variance From Estimate | UNDER | -0.65% | UNDER | -0.70% |
| Actual Prior Year | | \$2,537,667 | | \$11,290,793 |
| Total 2023-2024 Estimate | | | | \$29,453,373 |
| Percent Of Total Estimate Spe | nt | | | 41.17% |
| Percent Of Budget Year Completed | | 5 | months | 41.67% |

COMPARISON OF TOTAL MONTHLY EMPLOYEES' RETIREMENT/INSURANCE BENEFITS



COMPARISON OF TOTAL YEAR-TO-DATE EMPLOYEES' RETIREMENT/INSURANCE BENEFITS

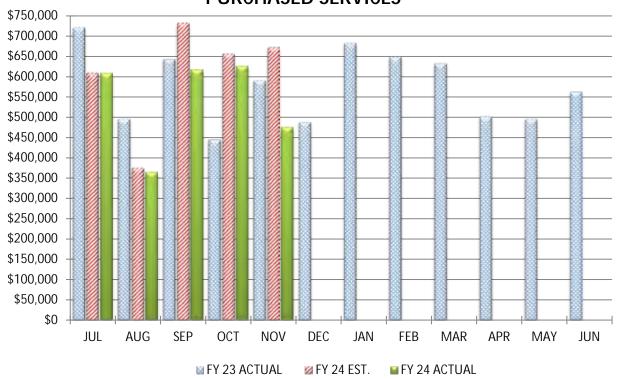


COMPARISON OF EMPLOYEES' RETIREMENT/INSURANCE BENEFITS

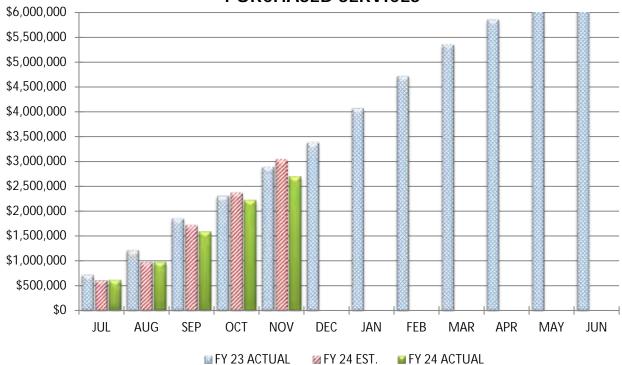
November 30, 2023

| | _ | MONTH | | YEAR-TO-DATE |
|---------------------------------------|-------|-------------|--------|--------------|
| Actual Fringe Benefit Expenditures | | \$959,632 | | \$4,767,479 |
| Estimated Fringe Benefit Expenditures | | \$1,098,418 | | \$4,980,074 |
| | | | | |
| Variance From Estimate | UNDER | (\$138,786) | UNDER | (\$212,595) |
| Variance From Estimate | UNDER | -12.64% | UNDER | -4.27% |
| Actual Prior Year | | \$879,929 | | \$4,504,340 |
| Total 2023-2024 Estimate | | | | \$12,044,992 |
| Percent Of Total Estimate Spe | nt | | | 39.58% |
| Percent Of Budget Year Completed | | 5 | months | 41.67% |

COMPARISON OF TOTAL MONTHLY PURCHASED SERVICES



COMPARISON OF TOTAL YEAR-TO-DATE PURCHASED SERVICES



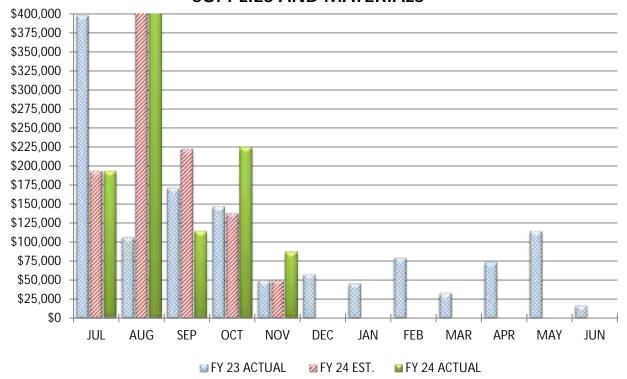
COMPARISON OF PURCHASED SERVICES

November 30, 2023

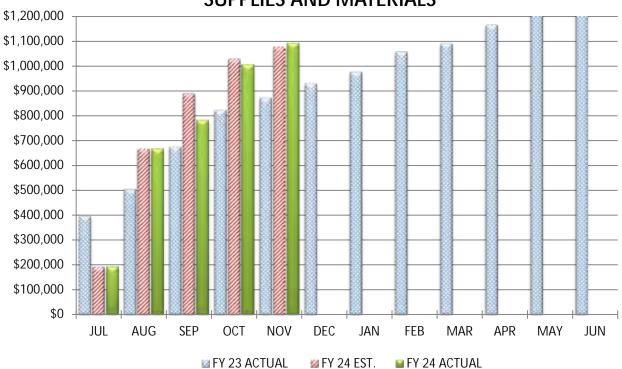
| | | MONTH | | YEAR-TO-DATE |
|----------------------------------|-------|-------------|-------|--------------|
| Actual Service Expenditures | | \$475,381 | | \$2,691,672 |
| Estimated Service Expenditures | | \$672,532 | | \$3,047,477 |
| | | | | |
| Variance From Estimate | UNDER | (\$197,151) | UNDER | (\$355,805) |
| Variance From Estimate | UNDER | -29.31% | UNDER | -11.68% |
| Actual Prior Year | | \$590,643 | | \$2,898,603 |
| Total 2023-2024 Estimate | | | | \$7,874,942 |
| Percent Of Total Estimate Sp | pent | | | 34.18% |
| Percent Of Budget Year Completed | | 5 months | | 41.67% |

COMMENTS: We are on target with our annual estimates. We are noting significant increases compared to last year in this line due to increases in utilities and insurance costs for our additional buildings on top of general inflationary increases from most service providers. We have planned for increases in these areas in our fiscal year 2023 budget, but we will have to watch this cost area throughout the year.

COMPARISON OF TOTAL MONTHLY SUPPLIES AND MATERIALS



COMPARISON OF TOTAL YEAR-TO-DATE SUPPLIES AND MATERIALS



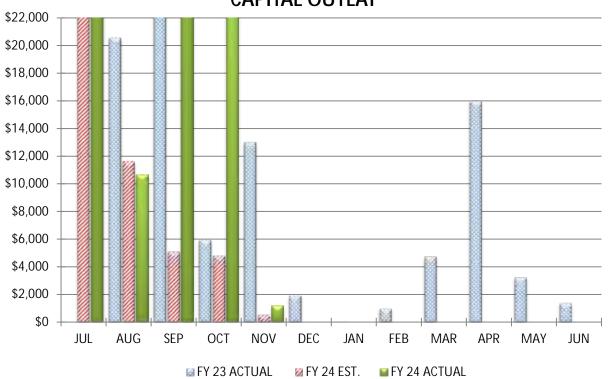
COMPARISON OF SUPPLIES AND MATERIALS

November 30, 2023

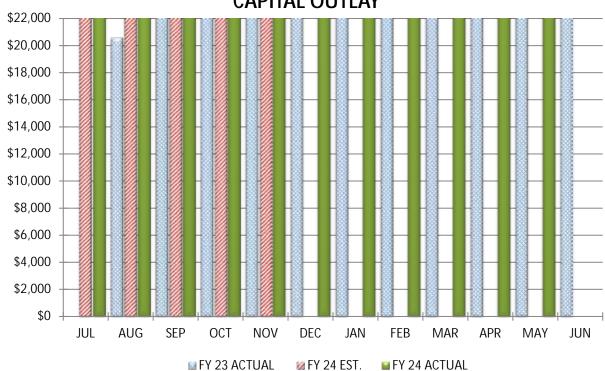
| | _ | MONTH | | YEAR-TO-DATE |
|----------------------------------|------|----------|--------|--------------|
| Actual Material Expenditures | | \$87,058 | | \$1,093,696 |
| Estimated Material Expenditures | | \$49,919 | | \$1,078,824 |
| | | | | |
| Variance From Estimate | OVER | \$37,139 | OVER | \$14,872 |
| Variance From Estimate | OVER | 74.40% | OVER | 1.38% |
| Actual Prior Year | | \$49,622 | | \$873,597 |
| Total 2023-2024 Estimate | | | | \$1,304,913 |
| Percent Of Total Estimate Spent | | | | 83.81% |
| Percent Of Budget Year Completed | | 5 | months | 41.67% |

COMMENTS: We are on target with our annual estimates. We are noting significant increases compared to last year in this line specifically due to bus fuel and our software subscriptions on top of general inflationary increases for many supply and material items. We have planned for increases in these areas in our fiscal year 2023 budget, but we will have to watch this cost area throughout the year.

COMPARISON OF TOTAL MONTHLY CAPITAL OUTLAY



COMPARISON OF TOTAL YEAR-TO-DATE CAPITAL OUTLAY

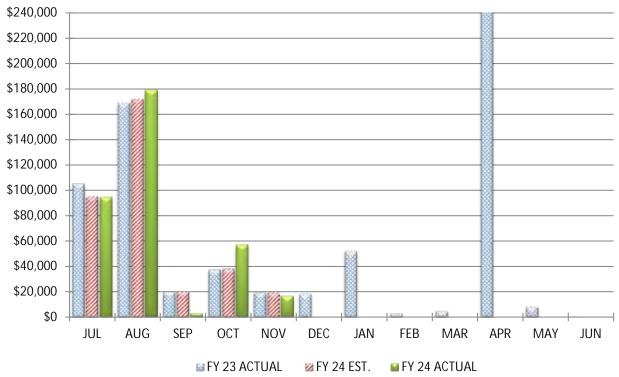


COMPARISON OF CAPITAL OUTLAY

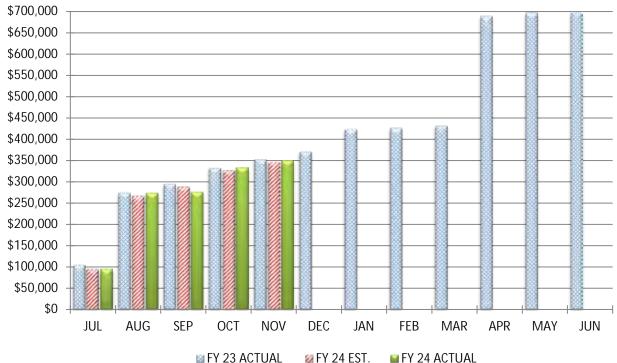
November 30, 2023

| | _ | MONTH | | YEAR-TO-DATE |
|----------------------------------|------|----------|--------|--------------|
| Actual Equipment Expenditures | | \$1,204 | | \$199,378 |
| Estimated Equipment Expenditures | | \$543 | | \$122,122 |
| | | | | |
| Variance From Estimate | OVER | \$661 | OVER | \$77,256 |
| Variance From Estimate | OVER | 121.68% | OVER | 63.26% |
| Actual Prior Year | | \$13,034 | | \$138,618 |
| Total 2023-2024 Estimate | | | | \$135,090 |
| Percent Of Total Estimate Spent | | | | 147.59% |
| Percent Of Budget Year Completed | | 5 1 | months | 41.67% |

COMPARISON OF TOTAL MONTHLY OTHER EXPENDITURE OBJECTS & OTHER FINANCING USES



COMPARISON OF TOTAL YEAR-TO-DATE OTHER EXPENDITURE OBJECTS & OTHER FINANCING USES



COMPARISON OF OTHER EXPENDITURE OBJECTS & OTHER FINANCING USES

November 30, 2023

| | _ | MONTH | | YEAR-TO-DATE | | |
|-------------------------------|-------|-----------|----------|--------------|--|--|
| Actual Other Expenditures | | \$16,539 | \$16,539 | | | |
| Estimated Other Expenditures | | \$19,697 | | \$345,739 | | |
| | | | | | | |
| Variance From Estimate | UNDER | (\$3,158) | OVER | \$4,185 | | |
| Variance From Estimate | UNDER | -16.03% | OVER | 1.21% | | |
| Actual Prior Year | | \$19,398 | | \$352,315 | | |
| Total 2023-2024 Estimate | | | | \$708,861 | | |
| Percent Of Total Estimate Spe | | | 49.36% | | | |
| Percent Of Budget Year Comp | leted | 5 | months | 41.67% | | |

COMMENTS: We are on target with our annual estimates.



RECEIPTS, EXPENDITURES, AND FUND BALANCES REPORT AND

MONTHLY SUMMARY CHECK REGISTER

Big Walnut Local Schools Fund Report - November 30, 2023

| Code | Fund Description | FY Beginning Balance | MTD Actual Receipts | FYTD Actual Receipts | MTD Expended | FYTD Expended | Current Balance | FY Encumbrances | FYTD Unencumbered |
|----------------|--|-------------------------|------------------------|-------------------------|------------------|------------------|------------------|-----------------|----------------------|
| 001 | GENERAL | \$ 25,566,321.85 | \$ 765,724.81 | \$ 26,880,202.45 | \$ 4,266,897.76 | \$ 21,229,251.60 | \$ 31,217,272.70 | \$ 3,438,782.16 | \$ 27,778,490.54 |
| 002 | BOND RETIREMENT | 6,196,558.56 | 298.88 | 4,597,949.13 | 6,376,020.13 | 6,427,917.37 | 4,366,590.32 | 2,414,293.88 | 1,952,296.44 |
| 003 | PERMANENT IMPROVEMENT | 1,473,097.26 | 40.66 | 1,030,355.08 | 327,576.04 | 760,531.56 | 1,742,920.78 | 533,442.76 | 1,209,478.02 |
| 004 | BUILDING | 1,306,979.59 | 5,412.60 | 43,898.26 | 79,722.00 | 189,760.02 | 1,161,117.83 | 861,578.05 | 299,539.78 |
| 006 | FOOD SERVICE | 965,247.84 | 232,414.92 | 620,881.24 | 172,714.68 | 733,709.21 | 852,419.87 | 416,364.91 | 436,054.96 |
| 012 | ADULT EDUCATION | 4,019.80 | 0.00 | 0.00 | 0.00 | 0.00 | 4,019.80 | 0.00 | 4,019.80 |
| 014 | ROTARY-INTERNAL SERVICES | 9,184.92 | 4,505.65 | 13,420.97 | 0.00 | 0.00 | 22,605.89 | 24,110.00 | (1,504.11) |
| 018 | PUBLIC SCHOOL SUPPORT | 138,321.47 | 2,466.72 | 48,040.20 | 10,390.28 | 28,611.66 | 157,750.01 | 28,220.65 | 129,529.36 |
| 019 | OTHER GRANT | 6,408.95 | 2,125.00 | 2,125.00 | 0.00 | 55.06 | 8,478.89 | 4,067.38 | 4,411.51 |
| 022 | DISTRICT CUSTODIAL | 189,363.54 | 4,040.95 | 145,953.16 | 4,130.49 | 40,300.61 | 295,016.09 | 10,105.61 | 284,910.48 |
| 028 | SPECIAL EDUCATION FUND | 892.58 | 0.00 | 0.00 | 0.00 | 0.00 | 892.58 | 0.00 | 892.58 |
| 070 | CAPITAL PROJECTS | 58,861.22 | 0.00 | 0.00 | 0.00 | 0.00 | 58,861.22 | 0.00 | 58,861.22 |
| 200 | STUDENT MANAGED ACTIVITY | 166,341.40 | 15,354.83 | 54,431.58 | 15,984.02 | 49,505.00 | 171,267.98 | 88,080.06 | 83,187.92 |
| 300 | DISTRICT MANAGED ACTIVITY | 173,444.71 | 10,927.84 | 277,907.83 | 33,577.33 | 316,802.29 | 134,550.25 | 100,521.09 | 34,029.16 |
| 401 | AUXILIARY SERVICES | 166,807.36 | 117,510.93 | 232,192.64 | 14,361.50 | 310,108.02 | 88,891.98 | 149,099.48 | (60,207.50) |
| 451 | DATA COMMUNICATION FUND | 0.00 | 6,300.00 | 6,622.70 | 0.00 | 0.00 | 6,622.70 | 0.00 | 6,622.70 |
| 499 | MISCELLANEOUS STATE GRANT FUND | 350,317.73 | 0.00 | 0.00 | 86,828.59 | 94,141.07 | 256,176.66 | 231,561.83 | 24,614.83 |
| 507 | ELEMENTARY AND SECONDARY SCHOOL EMERGENCY RELIEF FUND | (125,403.89) | 27,895.05 | 616,510.20 | 72,930.22 | 707,962.92 | (216,856.61) | 0.00 | (216,856.61) |
| 516 | IDEA PART B GRANTS | (58,732.57) | 189,922.98 | 327,536.83 | 59,809.01 | 414,909.84 | (146,105.58) | 159,874.85 | (305,980.43) |
| 551 | LIMITED ENGLISH PROFICIENCY | 0.00 | 3,641.94 | 3,641.94 | 375.57 | 4,017.51 | (375.57) | 1,474.58 | (1,850.15) |
| 572 | TITLE I DISADVANTAGED CHILDREN | 0.00 | 45,438.60 | 45,438.60 | 18,175.44 | 63,614.04 | (18,175.44) | 0.00 | (18,175.44) |
| 584 | DRUG FREE SCHOOL GRANT FUND | (6,603.73) | 1,755.68 | 14,735.48 | 3,102.26 | 11,490.53 | (3,358.78) | 1,800.00 | (5,158.78) |
| 587 | IDEA PRESCHOOL- HANDICAPPED | 0.00 | 7,532.15 | 7,532.15 | 3,012.86 | 9,038.58 | (1,506.43) | 0.00 | (1,506.43) |
| 590 | IMPROVING TEACHER QUALITY | (31,889.39) | 18,205.38 | 50,094.77 | 2,276.84 | 20,482.22 | (2,276.84) | 9,450.35 | (11,727.19) |
| Grand Total | | \$ 36,549,539.20 | \$ 1,461,515.57 | \$ 35,019,470.21 | \$ 11,547,885.02 | \$ 31,412,209.11 | \$ 40,156,800.30 | \$ 8,472,827.64 | \$ 31,683,972.66 |

| Check # | Check Type | Vendor # Primary Name | Date | Amount | Reconcile Date Status Void Date | Туре |
|---------|--------------|--|------------|--------------|---------------------------------|----------------------|
| | 0 Electronic | | 11/15/2023 | \$ 9,600.00 | OUTSTANDING | PAYROLL |
| | 0 Electronic | | 11/15/2023 | 1,555,373.32 | OUTSTANDING | PAYROLL |
| | 0 Electronic | | 11/15/2023 | 9,799.80 | OUTSTANDING | PAYROLL |
| | 0 Electronic | 900001 PNC Bank - Visa | 11/16/2023 | 32,282.12 | OUTSTANDING | ACCOUNTS_PAYA BLE |
| | 0 Electronic | 955000 The Bank of New York Mellon | 11/20/2023 | 4,924,085.13 | OUTSTANDING | ACCOUNTS_PAYA BLE |
| | 0 Electronic | 955200 The Bank of New York Mellon | 11/20/2023 | 1,001,335.00 | OUTSTANDING | ACCOUNTS_PAYA BLE |
| | 0 Electronic | 900050 Huntington Trust Company | 11/20/2023 | 450,600.00 | OUTSTANDING | ACCOUNTS_PAYA BLE |
| | 0 Electronic | 910000 STATE TEACHERS | 11/20/2023 | 157,863.51 | OUTSTANDING | ACCOUNTS_PAYA BLE |
| | 0 Electronic | 920000 SCHOOL EMPLOYEES | 11/20/2023 | 60,378.94 | OUTSTANDING | ACCOUNTS_PAYA BLE |
| | 0 Electronic | 900500 Payroll Account | 11/20/2023 | 39,632.71 | OUTSTANDING | ACCOUNTS_PAYA BLE |
| | 0 Electronic | | 11/30/2023 | 1,288,597.17 | OUTSTANDING | PAYROLL |
| | 0 Electronic | | 11/30/2023 | 3,665.88 | OUTSTANDING | PAYROLL |
| | 0 Electronic | 910000 STATE TEACHERS | 11/30/2023 | 107,478.49 | OUTSTANDING | ACCOUNTS_PAYA BLE |
| | 0 Electronic | 991739 Anthem Blue Cross Blue Sheild | 11/30/2023 | 547,615.20 | OUTSTANDING | ACCOUNTS_PAYA BLE |
| | 0 Electronic | 900500 Payroll Account | 11/30/2023 | 35,632.75 | OUTSTANDING | ACCOUNTS_PAYA BLE |
| | 0 Electronic | 920000 SCHOOL EMPLOYEES | 11/30/2023 | 43,671.06 | OUTSTANDING | ACCOUNTS_PAYA BLE |
| | 0 Electronic | 900800 Delta Dental Plan of Ohio, Inc | 11/30/2023 | 14,275.80 | OUTSTANDING | ACCOUNTS_PAYA BLE |
| | 0 Electronic | 900025 Dearborn Life Insurance Co | 11/30/2023 | 1,718.19 | OUTSTANDING | ACCOUNTS_PAYA BLE |
| 1310 | 97 Check | 300 Discount School Supply | 11/9/2023 | 22.99 | OUTSTANDING | ACCOUNTS_PAYA BLE |
| 1310 | 98 Check | 755 LONDON HIGH SCHOOL | 11/9/2023 | 150.00 | OUTSTANDING | ACCOUNTS_PAYA BLE |
| 1310 | 99 Check | 1036 PERRY ProTECH, Inc. | 11/9/2023 | 163.55 | OUTSTANDING | ACCOUNTS_PAYA BLE |
| 1311 | 00 Check | 1046 KE-WA-PA SALES & SERVICE | 11/9/2023 | 18,755.62 | OUTSTANDING | ACCOUNTS_PAYA BLE |
| 1311 | 01 Check | 1064 Multi Ventures Limited | 11/9/2023 | 38,460.00 | OUTSTANDING | ACCOUNTS_PAYA BLE |
| 1311 | 02 Check | 1115 Del-Co Water Co. | 11/9/2023 | 3,736.64 | OUTSTANDING | ACCOUNTS_PAYA BLE |
| 1311 | 03 Check | 2502 City of Sunbury | 11/9/2023 | 9,102.63 | OUTSTANDING | ACCOUNTS_PAYA BLE |
| 1311 | 04 Check | 2504 American Electric | 11/9/2023 | 5,042.49 | OUTSTANDING | ACCOUNTS_PAYA BLE |
| 1311 | 05 Check | 3137 Tristar Transportation Co | 11/9/2023 | 6,491.41 | OUTSTANDING | ACCOUNTS_PAYA BLE |

| Check # Check Type | Vendor # Primary Name | Date | Amount | Reconcile Date Status | Void Date Type |
|--------------------|--|-----------|-----------|-----------------------|-----------------------------|
| 131106 Check | 4154 GOPHER SPORT | 11/9/2023 | \$ 983.82 | OUTSTANDING | ACCOUNTS_PAYA BLE |
| 131107 Check | | 11/9/2023 | 79.21 | OUTSTANDING | ACCOUNTS_PAYA BLE |
| 131108 Check | | 11/9/2023 | 47,522.00 | OUTSTANDING | ACCOUNTS_PAYA |
| 131109 Check | Ohio 5522 OSBA | 11/9/2023 | 725.00 | OUTSTANDING | BLE ACCOUNTS_PAYA |
| 131110 Check | 5725 BRICKER Graydon LLP | 11/9/2023 | 10,513.90 | OUTSTANDING | BLE ACCOUNTS_PAYA BLE |
| 131111 Check | 6471 Cardinal Bus Sales & | 11/9/2023 | 4,067.48 | OUTSTANDING | ACCOUNTS_PAYA BLE |
| 131112 Check | | 11/9/2023 | 500.00 | OUTSTANDING | ACCOUNTS_PAYA BLE |
| 131113 Check | 7354 ORIENTAL TRADING CO., INC. | 11/9/2023 | 111.93 | OUTSTANDING | ACCOUNTS_PAYA BLE |
| 131114 Check | 7798 Ohio Capital Conference - HS | 11/9/2023 | 208.00 | OUTSTANDING | ACCOUNTS_PAYA BLE |
| 131115 Check | 7804 BIG WALNUT ATHLETIC BOOSTERS | 11/9/2023 | 7,800.00 | OUTSTANDING | ACCOUNTS_PAYA BLE |
| 131116 Check | 7852 Really Good Stuff, LLC | 11/9/2023 | 576.75 | OUTSTANDING | ACCOUNTS_PAYA BLE |
| 131117 Check | 8898 Office Depot Dept #34063345 | 11/9/2023 | 245.83 | OUTSTANDING | ACCOUNTS_PAYA BLE |
| 131118 Check | 9111 Pyrinex, Inc. | 11/9/2023 | 1,085.00 | OUTSTANDING | ACCOUNTS_PAYA BLE |
| 131119 Check | 711066 Ohio Association for Gifted | 11/9/2023 | 650.00 | OUTSTANDING | ACCOUNTS_PAYA BLE |
| 131120 Check | | 11/9/2023 | 322.09 | OUTSTANDING | ACCOUNTS_PAYA BLE |
| 131121 Check | 711113 Read, Amy | 11/9/2023 | 51.25 | OUTSTANDING | ACCOUNTS_PAYA BLE |
| 131122 Check | 711170 Heavy Duty Service | 11/9/2023 | 459.60 | OUTSTANDING | ACCOUNTS_PAYA BLE |
| 131123 Check | 721012 Western Psychological Service | 11/9/2023 | 802.00 | OUTSTANDING | ACCOUNTS_PAYA BLE |
| 131124 Check | | 11/9/2023 | 344.40 | OUTSTANDING | ACCOUNTS_PAYA BLE |
| 131125 Check | 790326 Friends Office | 11/9/2023 | 1,933.95 | OUTSTANDING | ACCOUNTS_PAYA BLE |
| 131126 Check | 790394 Aziz, Ann | 11/9/2023 | 26.00 | OUTSTANDING | ACCOUNTS_PAYA BLE |
| 131127 Check | 791051 Auditor of State | 11/9/2023 | 12,368.00 | OUTSTANDING | ACCOUNTS_PAYA BLE |
| 131128 Check | 791311 Clifford C. Seiler, II | 11/9/2023 | 325.00 | OUTSTANDING | ACCOUNTS_PAYA BLE |
| 131129 Check | 791495 Professional | 11/9/2023 | 54,038.25 | OUTSTANDING | ACCOUNTS_PAYA |

| Check # Check Type | Vendor # Primary Name | Date | Amount | Reconcile Date Status | Void Date Type |
|--------------------|--|-----------|-----------|-----------------------|----------------------|
| | Speech Services | | | | BLE |
| 131130 Check | 791693 Ohio BCI & I | 11/9/2023 | \$ 595.50 | OUTSTANDING | ACCOUNTS_PAYA BLE |
| 131131 Check | 792107 Great America Leasing Corp | 11/9/2023 | 688.53 | OUTSTANDING | ACCOUNTS_PAYA BLE |
| 131132 Check | 792286 Britenstine Environmental | 11/9/2023 | 1,081.66 | OUTSTANDING | ACCOUNTS_PAYA BLE |
| 131133 Check | 792372 GLASSFORD, TAMMY | 11/9/2023 | 91.40 | OUTSTANDING | ACCOUNTS_PAYA BLE |
| 131134 Check | 792393 State Security, LLC | 11/9/2023 | 71,612.50 | OUTSTANDING | ACCOUNTS_PAYA BLE |
| 131135 Check | 792556 Consolidated Electric Coop Inc | 11/9/2023 | 20,804.00 | OUTSTANDING | ACCOUNTS_PAYA BLE |
| 131136 Check | 792556 Consolidated Electric Coop Inc | 11/9/2023 | 22,899.00 | OUTSTANDING | ACCOUNTS_PAYA BLE |
| 131137 Check | 792640 Beem's BP Distributing, Inc. | 11/9/2023 | 1,064.29 | OUTSTANDING | ACCOUNTS_PAYA BLE |
| 131138 Check | 793094 Johnson-Stuber, Christie | 11/9/2023 | 13.42 | OUTSTANDING | ACCOUNTS_PAYA BLE |
| 131139 Check | 793785 Fields, Jacob A. | 11/9/2023 | 270.00 | OUTSTANDING | ACCOUNTS_PAYA BLE |
| 131140 Check | 793894 United Dairy, Inc. | 11/9/2023 | 4,103.29 | OUTSTANDING | ACCOUNTS_PAYA BLE |
| 131141 Check | 793990 NAPA Auto Parts | 11/9/2023 | 185.57 | OUTSTANDING | ACCOUNTS_PAYA BLE |
| 131142 Check | 794503 Equiparts Corp | 11/9/2023 | 419.26 | OUTSTANDING | ACCOUNTS_PAYA BLE |
| 131143 Check | 794537 Mix, Amy | 11/9/2023 | 19.97 | OUTSTANDING | ACCOUNTS_PAYA BLE |
| 131144 Check | 794588 Lakes Golf & Country Club Inc. | 11/9/2023 | 2,310.00 | OUTSTANDING | ACCOUNTS_PAYA BLE |
| 131145 Check | 795072 E.G. Systems, LLC | 11/9/2023 | 2,688.48 | OUTSTANDING | ACCOUNTS_PAYA BLE |
| 131146 Check | 795298 Big Walnut Apparel | 11/9/2023 | 11,541.85 | OUTSTANDING | ACCOUNTS_PAYA BLE |
| 131147 Check | | 11/9/2023 | 270.00 | OUTSTANDING | ACCOUNTS_PAYA BLE |
| 131148 Check | 795449 J & J Enterprises- Westerville | 11/9/2023 | 327.79 | OUTSTANDING | ACCOUNTS_PAYA BLE |
| 131149 Check | 795553 Background InvestigationBure au | 11/9/2023 | 1,000.05 | OUTSTANDING | ACCOUNTS_PAYA BLE |
| 131150 Check | 991327 Precision Fields, LLC | 11/9/2023 | 10,640.00 | OUTSTANDING | ACCOUNTS_PAYA BLE |
| 131151 Check | 991538 TP Mechanical Contractors, Inc. | 11/9/2023 | 2,990.00 | OUTSTANDING | ACCOUNTS_PAYA BLE |
| 131152 Check | 991546 Saathoff, Chad | 11/9/2023 | 42.68 | OUTSTANDING | ACCOUNTS_PAYA BLE |
| 131153 Check | 991658 Chardon Laboratories, Inc. | 11/9/2023 | 710.00 | OUTSTANDING | ACCOUNTS_PAYA BLE |

| Check # Check Type | Vendor # Primary Name | Date | Amount F | Reconcile Date Status | Void Date Type |
|--------------------|--|------------|-------------|-----------------------|----------------------|
| 131154 Check | 991769 National Automotive Parts Association | 11/9/2023 | \$ 2,685.20 | OUTSTANDING | ACCOUNTS_PAYA BLE |
| 131155 Check | | 11/9/2023 | 129.68 | OUTSTANDING | ACCOUNTS_PAYA BLE |
| 131156 Check | 991833 The Chillicothe Telephone Company, dba: Horizon Telcom | 11/9/2023 | 1,500.00 | OUTSTANDING | ACCOUNTS_PAYA BLE |
| 131157 Check | 991847 The Final Floor, Inc. | 11/9/2023 | 3,300.00 | OUTSTANDING | ACCOUNTS_PAYA BLE |
| 131158 Check | 991868 Baker, Julie | 11/9/2023 | 23.71 | OUTSTANDING | ACCOUNTS_PAYA BLE |
| 131159 Check | 991875 Reida, Teresa, Ann | 11/9/2023 | 15.85 | OUTSTANDING | ACCOUNTS_PAYA BLE |
| 131160 Check | 991921 Horton, Christyne | 11/9/2023 | 774.50 | OUTSTANDING | ACCOUNTS_PAYA BLE |
| 131161 Check | 991928 Quench USA, Inc. | 11/9/2023 | 199.59 | OUTSTANDING | ACCOUNTS_PAYA BLE |
| 131162 Check | 992021 Holmes Rental & Sales, Inc. | 11/9/2023 | 82.62 | OUTSTANDING | ACCOUNTS_PAYA BLE |
| 131163 Check | · · | 11/9/2023 | 243,004.28 | OUTSTANDING | ACCOUNTS_PAYA BLE |
| 131164 Check | | 11/9/2023 | 2,903.00 | OUTSTANDING | ACCOUNTS_PAYA BLE |
| 131165 Check | | 11/9/2023 | 52.34 | OUTSTANDING | ACCOUNTS_PAYA BLE |
| 131166 Check | | 11/9/2023 | 40.87 | OUTSTANDING | ACCOUNTS_PAYA BLE |
| 131167 Check | 992152 Knox Associates Inc. | 11/9/2023 | 890.00 | OUTSTANDING | ACCOUNTS_PAYA BLE |
| 131168 Check | 992157 Safeware, Inc. | 11/9/2023 | 211,478.85 | OUTSTANDING | ACCOUNTS_PAYA BLE |
| 131169 Check | 992159 Young, William B DBA: B Young Excavating LLC | 11/9/2023 | 6,510.00 | OUTSTANDING | ACCOUNTS_PAYA BLE |
| 131170 Check | 992163 Great Minds PBC | 11/9/2023 | 14,972.80 | OUTSTANDING | ACCOUNTS_PAYA BLE |
| 131171 Check | 992166 Hall, Rebecca | 11/9/2023 | 270.00 | OUTSTANDING | ACCOUNTS_PAYA BLE |
| 131172 Check | 992176 Cleghorn, Sarah | 11/9/2023 | 59.88 | OUTSTANDING | ACCOUNTS_PAYA BLE |
| 131173 Check | 722009 Goodrich, Lucas | 11/15/2023 | 50.00 | OUTSTANDING | REFUND |
| 131174 Check | | 11/15/2023 | 65.00 | OUTSTANDING | REFUND |
| 131175 Check | | 11/15/2023 | 165.00 | OUTSTANDING | REFUND |
| 131176 Check | | 11/15/2023 | 220.00 | OUTSTANDING | REFUND |
| 131177 Check | 991017 Baucke, Kristen | 11/15/2023 | 220.00 | OUTSTANDING | REFUND |
| 131178 Check | 991406 Michel, Rachel | 11/15/2023 | 55.00 | OUTSTANDING | REFUND |
| 131179 Check | 991732 Cheadle, Sarah | 11/15/2023 | 75.00 | OUTSTANDING | REFUND |

| Check # Check Type | Vendor # Primary Name | Date | Amount | Reconcile Date Status | Void Date Type |
|--------------------|---------------------------------------|------------|-----------|-----------------------|----------------------|
| 131180 Check | 992002 Elwell, Mariana | 11/15/2023 | \$ 215.00 | OUTSTANDING | REFUND |
| 131181 Check | 992007 Wu, Chun | 11/15/2023 | 400.00 | OUTSTANDING | REFUND |
| 131182 Check | 992013 Vance, Jacob | 11/15/2023 | 110.00 | OUTSTANDING | REFUND |
| 131183 Check | 992181 Argabrite, Gladys | 11/15/2023 | 77.50 | OUTSTANDING | REFUND |
| 131184 Check | 992182 Duffey, Christina | 11/15/2023 | 77.70 | OUTSTANDING | REFUND |
| 131185 Check | 992183 Ambrose, Bunny | 11/15/2023 | 2.90 | OUTSTANDING | REFUND |
| 131186 Check | 992184 Akruzhnou, Anastasia | 11/15/2023 | 60.00 | OUTSTANDING | REFUND |
| 131187 Check | 992185 Blevins, Kristen | 11/15/2023 | 73.25 | OUTSTANDING | REFUND |
| 131188 Check | 992186 Green, Whitnie | 11/15/2023 | 100.00 | OUTSTANDING | REFUND |
| 131189 Check | 992188 Horn, Jan | 11/15/2023 | 200.00 | OUTSTANDING | REFUND |
| 131190 Check | 992189 Hibbard, Cory | 11/15/2023 | 165.00 | OUTSTANDING | REFUND |
| 131191 Check | 992190 Riegel, Samantha | 11/15/2023 | 165.00 | OUTSTANDING | REFUND |
| 131192 Check | 992191 Karshner, Michele | 11/15/2023 | 115.00 | OUTSTANDING | REFUND |
| 131193 Check | 992192 Peden, Hollie | 11/15/2023 | 175.00 | OUTSTANDING | REFUND |
| 131194 Check | 992193 Mendez, Maria | 11/15/2023 | 200.00 | OUTSTANDING | REFUND |
| 131195 Check | 992194 Pflieger, Chelsea | 11/15/2023 | 100.00 | OUTSTANDING | REFUND |
| 131196 Check | 992195 Seufer, Erica | 11/15/2023 | 97.50 | OUTSTANDING | REFUND |
| 131197 Check | 992196 McKinley, Shannah | 11/15/2023 | 44.00 | OUTSTANDING | REFUND |
| 131198 Check | 992197 Spillman, Michelle | 11/15/2023 | 110.00 | OUTSTANDING | REFUND |
| 131199 Check | 992198 Stanley, Sarah | 11/15/2023 | 165.00 | OUTSTANDING | REFUND |
| 131200 Check | 992199 Stewart, Carrie | 11/15/2023 | 50.65 | OUTSTANDING | REFUND |
| 131201 Check | 992200 Stout, Natalie | 11/15/2023 | 455.00 | OUTSTANDING | REFUND |
| 131202 Check | 992201 Romero, Monica | 11/15/2023 | 455.00 | OUTSTANDING | REFUND |
| 131203 Check | 992202 White, Justin | 11/15/2023 | 32.50 | OUTSTANDING | REFUND |
| 131204 Check | 992203 Eanes, Hayley | 11/15/2023 | 200.00 | OUTSTANDING | REFUND |
| 131205 Check | 992204 Osborne, Michelle | 11/15/2023 | 50.00 | OUTSTANDING | REFUND |
| 131206 Check | 565 STOOKSBURY, ANGIE | 11/21/2023 | 494.41 | OUTSTANDING | ACCOUNTS_PAYA BLE |
| 131207 Check | 1008 Rumpke of Ohio, Inc. | 11/21/2023 | 1,357.66 | OUTSTANDING | ACCOUNTS_PAYA BLE |
| 131208 Check | 1046 KE-WA-PA SALES & SERVICE | 11/21/2023 | 9,235.92 | OUTSTANDING | ACCOUNTS_PAYA BLE |
| 131209 Check | 1115 Del-Co Water Co. | 11/21/2023 | 212.50 | OUTSTANDING | ACCOUNTS_PAYA BLE |
| 131210 Check | 1536 Transportation Accessories Co | 11/21/2023 | 1,212.97 | OUTSTANDING | ACCOUNTS_PAYA BLE |
| 131211 Check | 1557 TruckPro, LLC | 11/21/2023 | 1,360.65 | OUTSTANDING | ACCOUNTS_PAYA BLE |
| 131212 Check | 1576 Pickaway County ESC | 11/21/2023 | 60.00 | OUTSTANDING | ACCOUNTS_PAYA BLE |
| 131213 Check | 1633 German's Bus Sales & Service | 11/21/2023 | 9,228.92 | OUTSTANDING | ACCOUNTS_PAYA BLE |
| 131214 Check | 2038 Gordon Food | 11/21/2023 | 61,478.55 | OUTSTANDING | ACCOUNTS_PAYA |


| Check # Check Type | Vendor # Primary Name | Date | Amount | Reconcile Date Status | Void Date | Туре |
|--------------------|--|--------------|-------------|-----------------------|------------|----------------------|
| | Service | | | | | BLE |
| 131215 Check | 2503 Columbia Gas Of Ohio | 11/21/2023 | \$ 4,431.67 | OUTSTANDING | | ACCOUNTS_PAYA BLE |
| 131216 Check | 3102 CAROLINA BIOLOGICAL SUPPLY | 11/21/2023 | 203.59 | OUTSTANDING | | ACCOUNTS_PAYA BLE |
| 131217 Check | 5237 ESC of Central Ohio | 11/21/2023 | 750.82 | OUTSTANDING | | ACCOUNTS_PAYA BLE |
| 131218 Check | 5264 Ohio Department Of Commerce | 11/21/2023 | 68.25 | OUTSTANDING | | ACCOUNTS_PAYA BLE |
| 131219 Check | 5503 BASA | 11/21/2023 | 375.00 | OUTSTANDING | | ACCOUNTS_PAYA BLE |
| 131220 Check | 5667 OASBO - Ohio Assoc. of School | 11/21/2023 | 150.00 | OUTSTANDING | | ACCOUNTS_PAYA BLE |
| 131221 Check | 5725 BRICKER Graydon LLP | 11/21/2023 | 7,170.00 | OUTSTANDING | | ACCOUNTS_PAYA BLE |
| 131222 Check | 5830 Lakeshore Learning Materials | 11/21/2023 | 149.96 | OUTSTANDING | | ACCOUNTS_PAYA BLE |
| 131223 Check | 5831 STERLING PAPER COMPANY | 11/21/2023 | 1,737.53 | OUTSTANDING | | ACCOUNTS_PAYA BLE |
| 131224 Check | 5947 Four O Corporation, DBA: RelaDyne | 11/21/2023 | 2,336.95 | OUTSTANDING | | ACCOUNTS_PAYA BLE |
| 131225 Check | 6335 Verizon Wireless | 11/21/2023 | 104.39 | OUTSTANDING | | ACCOUNTS_PAYA BLE |
| 131226 Check | 6372 Cintas Corp. Location #003 | 11/21/2023 | 94.24 | OUTSTANDING | | ACCOUNTS_PAYA BLE |
| 131227 Check | 6471 Cardinal Bus Sales & | 3 11/21/2023 | 124.38 | OUTSTANDING | | ACCOUNTS_PAYA BLE |
| 131228 Check | 7012 OCC Academic League | 11/21/2023 | 300.00 | OUTSTANDING | | ACCOUNTS_PAYA BLE |
| 131229 Check | 7028 Thomas Worthington High School | 11/21/2023 | 125.00 | VOID | 11/21/2023 | ACCOUNTS_PAYA BLE |
| 131230 Check | 7374 National FFA Organization | 11/21/2023 | 1,095.00 | OUTSTANDING | | ACCOUNTS_PAYA BLE |
| 131231 Check | 7374 National FFA Organization | 11/21/2023 | 84.00 | OUTSTANDING | | ACCOUNTS_PAYA BLE |
| 131232 Check | 7798 Ohio Capital Conference - HS | 11/21/2023 | 40.00 | OUTSTANDING | | ACCOUNTS_PAYA BLE |
| 131233 Check | 8551 Professional Binding Products | 11/21/2023 | 335.69 | OUTSTANDING | | ACCOUNTS_PAYA BLE |
| 131234 Check | 789683 Hay, Melissa | 11/21/2023 | 95.00 | VOID | 11/21/2023 | ACCOUNTS_PAYA BLE |
| 131235 Check | 790326 Friends Office | 11/21/2023 | 22.82 | OUTSTANDING | | ACCOUNTS_PAYA BLE |
| 131236 Check | 790444 Danne, Lisa | 11/21/2023 | 25.76 | OUTSTANDING | | ACCOUNTS_PAYA BLE |
| 131237 Check | 790489 WORTHINGTON | 11/21/2023 | 240.00 | VOID | 11/21/2023 | ACCOUNTS_PAYA |

| Check # Check Type | Vendor # Primary Name | Date | Amount | Reconcile Date Status | Void Date Type |
|--------------------|---|------------|-----------|-----------------------|----------------------|
| | KILBOURNE H.S. | | | | BLE |
| 131238 Check | 790857 WorkHealth | 11/21/2023 | \$ 144.00 | OUTSTANDING | ACCOUNTS_PAYA BLE |
| 131239 Check | 790888 Matt Ryan Mobile DJ | 11/21/2023 | 475.00 | OUTSTANDING | ACCOUNTS_PAYA BLE |
| 131240 Check | 791110 Rose Pest Solutions | 11/21/2023 | 725.00 | OUTSTANDING | ACCOUNTS_PAYA BLE |
| 131241 Check | 792223 Neola, Inc. | 11/21/2023 | 140.00 | OUTSTANDING | ACCOUNTS_PAYA BLE |
| 131242 Check | 792275 FRANK, ALAN | 11/21/2023 | 54.56 | OUTSTANDING | ACCOUNTS_PAYA BLE |
| 131243 Check | 792393 State Security, LLC | 11/21/2023 | 9,160.00 | OUTSTANDING | ACCOUNTS_PAYA BLE |
| 131244 Check | 792462 Roan, Jamie | 11/21/2023 | 55.09 | OUTSTANDING | ACCOUNTS_PAYA BLE |
| 131245 Check | 792741 Ace Truck Body, Inc. | 11/21/2023 | 748.18 | OUTSTANDING | ACCOUNTS_PAYA BLE |
| 131246 Check | 793649 Franklin Computer Srvs Group | 11/21/2023 | 2,706.00 | OUTSTANDING | ACCOUNTS_PAYA BLE |
| 131247 Check | 793710 Rush Truck Centers of Ohio, Inc. | 11/21/2023 | 449.16 | OUTSTANDING | ACCOUNTS_PAYA BLE |
| 131248 Check | 793732 Jet's Pizza | 11/21/2023 | 2,070.00 | OUTSTANDING | ACCOUNTS_PAYA BLE |
| 131249 Check | 793894 United Dairy, Inc. | 11/21/2023 | 5,026.12 | OUTSTANDING | ACCOUNTS_PAYA BLE |
| 131250 Check | 793897 Movie Licensing USA | 11/21/2023 | 3,447.00 | OUTSTANDING | ACCOUNTS_PAYA BLE |
| 131251 Check | 793906 Valley Tire Company | 11/21/2023 | 2,600.00 | OUTSTANDING | ACCOUNTS_PAYA BLE |
| 131252 Check | 794066 Nealon, Sarah | 11/21/2023 | 50.00 | OUTSTANDING | ACCOUNTS_PAYA BLE |
| 131253 Check | 794068 Roger E. Howard | 11/21/2023 | 5,243.84 | OUTSTANDING | ACCOUNTS_PAYA BLE |
| 131254 Check | 794374 Boehm, Dawn | 11/21/2023 | 9.75 | OUTSTANDING | ACCOUNTS_PAYA BLE |
| 131255 Check | 794503 Equiparts Corp | 11/21/2023 | 4,960.84 | OUTSTANDING | ACCOUNTS_PAYA BLE |
| 131256 Check | 794698 The Bowling Club at Ohio State | 11/21/2023 | 240.00 | OUTSTANDING | ACCOUNTS_PAYA BLE |
| 131257 Check | 794762 Ruling Our Experiences | 11/21/2023 | 2,400.00 | OUTSTANDING | ACCOUNTS_PAYA BLE |
| 131258 Check | 795030 TWHS Bowling Club | 11/21/2023 | 125.00 | OUTSTANDING | ACCOUNTS_PAYA BLE |
| 131259 Check | 795054 Columbus Kenworth Inc. | 11/21/2023 | 83.10 | OUTSTANDING | ACCOUNTS_PAYA BLE |
| 131260 Check | 795072 E.G. Systems, LLC | 11/21/2023 | 720.00 | OUTSTANDING | ACCOUNTS_PAYA BLE |
| 131261 Check | 795116 R & R Services | 11/21/2023 | 500.00 | OUTSTANDING | ACCOUNTS_PAYA |

| Check # Check Type | Vendor # Primary Name | Date | Amount | Reconcile Date Status | Void Date | Туре |
|--------------------|---|------------|-----------|--|------------|----------------------|
| | Plus LLC | ' | , | <u>. </u> | , | BLE |
| 131262 Check | 795142 Westerville Central Athletic | 11/21/2023 | \$ 260.00 | VOID | 11/21/2023 | ACCOUNTS_PAYA BLE |
| 131263 Check | 795283 PaySchools | 11/21/2023 | 204.30 | OUTSTANDING | | ACCOUNTS_PAYA BLE |
| 131264 Check | 795298 Big Walnut Apparel | 11/21/2023 | 1,228.42 | OUTSTANDING | | ACCOUNTS_PAYA BLE |
| 131265 Check | 795321 Sunbelt Rentals, Inc. | 11/21/2023 | 931.88 | OUTSTANDING | | ACCOUNTS_PAYA BLE |
| 131266 Check | 795326 Vasu Communications, Inc. | 11/21/2023 | 1,038.14 | OUTSTANDING | | ACCOUNTS_PAYA BLE |
| 131267 Check | 795502 VEX Robotics, Inc. | 11/21/2023 | 728.16 | OUTSTANDING | | ACCOUNTS_PAYA BLE |
| 131268 Check | 795662 Olentangy Orange Ath Boosters | 11/21/2023 | 520.00 | OUTSTANDING | | ACCOUNTS_PAYA BLE |
| 131269 Check | 795667 Flourish Integrated Therapy, LLC | 11/21/2023 | 95.00 | OUTSTANDING | | ACCOUNTS_PAYA BLE |
| 131270 Check | 795685 US Bank National Association | 11/21/2023 | 19,493.02 | OUTSTANDING | | ACCOUNTS_PAYA BLE |
| 131271 Check | 795704 Payne, Layne | 11/21/2023 | 104.83 | OUTSTANDING | | ACCOUNTS_PAYA BLE |
| 131272 Check | 795814 Nauman, Heather | 11/21/2023 | 120.38 | VOID | 11/21/2023 | ACCOUNTS_PAYA BLE |
| 131273 Check | 795903 McVay Ventures Inc. dba: Wm Caxton Printing Co. | 11/21/2023 | 754.40 | OUTSTANDING | | ACCOUNTS_PAYA BLE |
| 131274 Check | 991546 Saathoff, Chad | 11/21/2023 | 42.68 | OUTSTANDING | | ACCOUNTS_PAYA BLE |
| 131275 Check | 991599 WEX Health, Inc. | 11/21/2023 | 948.15 | OUTSTANDING | | ACCOUNTS_PAYA BLE |
| 131276 Check | 991607 Haskins, Christina | 11/21/2023 | 24.94 | OUTSTANDING | | ACCOUNTS_PAYA BLE |
| 131277 Check | 991690 Clark, Alyssa | 11/21/2023 | 99.95 | OUTSTANDING | | ACCOUNTS_PAYA BLE |
| 131278 Check | 991712 Parker, Francesca | 11/21/2023 | 232.42 | OUTSTANDING | | ACCOUNTS_PAYA BLE |
| 131279 Check | 991725 The Powell Company | 11/21/2023 | 1,076.19 | OUTSTANDING | | ACCOUNTS_PAYA BLE |
| 131280 Check | 991754 I Am Boundless, Inc. | 11/21/2023 | 6,838.00 | OUTSTANDING | | ACCOUNTS_PAYA BLE |
| 131281 Check | 991769 National Automotive Parts Association | 11/21/2023 | 1,171.85 | OUTSTANDING | | ACCOUNTS_PAYA BLE |
| 131282 Check | | 11/21/2023 | 1,714.79 | OUTSTANDING | | ACCOUNTS_PAYA BLE |
| 131283 Check | 991856 Maxim Healthcare Staffing Services | 11/21/2023 | 5,623.20 | OUTSTANDING | | ACCOUNTS_PAYA BLE |

| Check # Check Type | Vendor # Primary Name | Date | Amount | Reconcile Date Status | Void Date | Туре |
|--------------------|---|------------|------------------|-----------------------|------------|----------------------|
| | Inc. | • | | · | ' | |
| 131284 Check | | 11/21/2023 | \$ 375.00 | OUTSTANDING | | ACCOUNTS_PAYA BLE |
| 131285 Check | 991871 Flahive, Kindra Marie | 11/21/2023 | 76.96 | OUTSTANDING | | ACCOUNTS_PAYA BLE |
| 131286 Check | 991872 Williams, Anthony B. DBA: Michaels Angels Transportation Services, LLC | 11/21/2023 | 4,720.00 | OUTSTANDING | | ACCOUNTS_PAYA BLE |
| 131287 Check | 991893 White, Destiny Renee | 11/21/2023 | 33.80 | OUTSTANDING | | ACCOUNTS_PAYA BLE |
| 131288 Check | | 11/21/2023 | 1,971.32 | OUTSTANDING | | ACCOUNTS_PAYA BLE |
| 131289 Check | 991913 Laux, Anna | 11/21/2023 | 28.00 | OUTSTANDING | | ACCOUNTS_PAYA BLE |
| 131290 Check | 991948 Transfinder Corportaion | 11/21/2023 | 48.44 | OUTSTANDING | | ACCOUNTS_PAYA BLE |
| 131291 Check | - | 11/21/2023 | 94.42 | OUTSTANDING | | ACCOUNTS_PAYA BLE |
| 131292 Check | 991980 S&S Midwest Fire Protection LLC | 11/21/2023 | 10,670.35 | OUTSTANDING | | ACCOUNTS_PAYA BLE |
| 131293 Check | 992029 Blooket LLC | 11/21/2023 | 35.88 | OUTSTANDING | | ACCOUNTS_PAYA BLE |
| 131294 Check | 992131 TOWLIFT Inc, DBA: B&B Forklift Service | 11/21/2023 | 755.95 | OUTSTANDING | | ACCOUNTS_PAYA BLE |
| 131295 Check | 992132 Garrard, Courtney | 11/21/2023 | 61.97 | OUTSTANDING | | ACCOUNTS_PAYA BLE |
| 131296 Check | 992139 Kelly, Emma | 11/21/2023 | 47.33 | OUTSTANDING | | ACCOUNTS_PAYA BLE |
| 131297 Check | 992161 eMath Instruction Inc. | 11/21/2023 | 300.00 | OUTSTANDING | | ACCOUNTS_PAYA BLE |
| 131298 Check | 992177 CustomInk Parent, LLC | 11/21/2023 | 343.20 | OUTSTANDING | | ACCOUNTS_PAYA BLE |
| 131299 Check | 992178 Nipper, Adrienne | 11/21/2023 | 37.64 | OUTSTANDING | | ACCOUNTS_PAYA BLE |
| 131300 Check | 795814 Nauman, Heather | 11/21/2023 | 60.19 | OUTSTANDING | | ACCOUNTS_PAYA BLE |
| 131301 Check | 795030 TWHS Bowling Club | 11/21/2023 | 125.00 | OUTSTANDING | | ACCOUNTS_PAYA BLE |
| 131302 Check | 795120 Westerville Central HighSchool | 11/21/2023 | 260.00 | VOID | 11/21/2023 | ACCOUNTS_PAYA BLE |
| 131303 Check | 795142 Westerville Central Athletic | 11/21/2023 | 260.00 | OUTSTANDING | | ACCOUNTS_PAYA BLE |
| 131304 Check | 992179 Wolves Athletic Association | 11/21/2023 | 240.00 | OUTSTANDING | | ACCOUNTS_PAYA BLE |
| Grand Total | | | \$ 11.371.908.69 | | | |

Grand Total \$ 11,371,908.69





COMPARISON OF FISCAL YEAR 2024 YTD APPROPRIATIONS WITH FISCAL YTD ACTUAL -ALL FUNDS (EXCLUDING GENERAL FUND)

AND

INVESTMENT REPORT FOR ALL FUNDS

| Notes | BOE Temporary Appropriation | 09/15/2023 First Amendment | BOE Approved Appropriation | Prior FY Encumbrance | FYTD Expendable | FYTD Expenditures | Current Encumbrances | Unencumbered Balance | Unencumbered Percent |
|--|--------------------------------|----------------------------------|-------------------------------|-------------------------|--------------------|----------------------|-------------------------|-------------------------|-------------------------|
| 001 - GENERAL FUND | 51,874,312 | - | 51,874,312 | 612,827 | 52,487,138 | 21,229,252 | 3,438,782 | 27,819,105 | 53% |
| 002 - BOND RETIREMENT | 8,790,314 | 115,617 | 8,905,931 | - | 8,905,931 | 6,427,917 | 2,414,294 | 63,720 | 1% |
| 003 - PERMANENT IMPROVEMENT | 2,810,835 | - | 2,810,835 | 277,011 | 3,087,846 | 760,532 | 533,443 | 1,793,871 | 58% |
| 004 - BUILDING IMPROVEMENT | 609,000 | - | 609,000 | 796,505 | 1,405,505 | 189,760 | 861,578 | 354,167 | 25% |
| 006 - FOOD SERVICE | 2,142,793 | - | 2,142,793 | 18,387 | 2,161,180 | 733,709 | 416,365 | 1,011,106 | 47% |
| 014 - ROTARY-INTERNAL SERVICES | 25,000 | - | 25,000 | - | 25,000 | - | 24,110 | 890 | 4% |
| 018 - PUBLIC SCHOOL SUPPORT | 128,700 | 1,100 | 129,800 | 7,662 | 137,462 | 28,612 | 28,221 | 80,630 | 59% |
| 019 - OTHER GRANT | 6,267 | 130 | 6,397 | - | 6,397 | 55 | 4,067 | 2,275 | 36% |
| 022 - DISTRICT AGENCY | 233,527 | 12,000 | 245,527 | 3,630 | 249,158 | 40,301 | 10,106 | 198,752 | 80% |
| 070 - CAPITAL PROJECTS | 52,316 | - | 52,316 | - | 52,316 | - | - | 52,316 | 100% |
| 200 - STUDENT MANAGED ACTIVITY | 135,781 | 6,300 | 142,081 | 14,082 | 156,163 | 49,505 | 88,080 | 18,578 | 12% |
| 300 - DISTRICT MANAGED STUDENT ACTIVITY | 524,191 | 3,193 | 527,383 | 7,223 | 534,606 | 316,802 | 100,521 | 117,283 | 22% |
| 401 - AUXILLIARY SERVICES | 451,182 | - | 451,182 | 157,545 | 608,727 | 310,108 | 149,099 | 149,519 | 25% |
| 439 - EARLY CHILDHOOD EDUCATION | | 276,250 | 276,250 | - | 276,250 | - | - | 276,250 | 100% |
| 451 - DATA COMMUNICATION FUND | 12,600 | - | 12,600 | - | 12,600 | - | - | 12,600 | 100% |
| 467 - STUDENT WELLNESS AND SUCCESS | - | - | - | - | - | - | - | - | |
| 499 - MISCELLANEOUS STATE GRANT FUND | 349,758 | - | 349,758 | 6,860 | 356,618 | 94,141 | 231,562 | 30,915 | 9% |
| 507 - ESSER FUND | 1,172,062 | - | 1,172,062 | 252,994 | 1,425,056 | 707,963 | - | 717,093 | 0% |
| 516 - IDEA PART-B GRANT | 1,090,302 | 68,787 | 1,159,089 | 78,981 | 1,238,070 | 414,910 | 159,875 | 663,286 | 54% |
| 551 LIMITED ENGLISH PROFICIENCY | 10,791 | 1,436 | 12,226 | - | 12,226 | 4,018 | 1,475 | 6,734 | 55% |
| 572 - TITLE I | 165,297 | (6,411) | 158,886 | - | 158,886 | 63,614 | - | 95,272 | 60% |
| 584 - TITLE IV ACADEMIC ENRICHMENT | 26,630 | 3,680 | 30,310 | - | 30,310 | 11,491 | 1,800 | 17,019 | 56% |
| 587 - EARLY CHILDHOOD SPECIAL EDUCATION GRANT | 26,592 | 523 | 27,116 | - | 27,116 | 9,039 | - | 18,077 | 67% |
| 590 - TITLE II-A IMPROVING TEACHER QUALITY | 88,034 | 5,509 | 93,543 | 11,831 | 105,375 | 20,482 | 9,450 | 75,442 | 72% |
| 599 - MISCELLANEOUS FEDERAL GRANTS | | | | | <u> </u> | | | | 100% |
| TOTAL ALL FUNDS | 18,851,973 | 488,114 | 19,340,086 | 1,632,711 | 20,972,798 | 10,182,958 | 5,034,045 | 5,755,795 | 27% |
| # The community have adaptive a great an extractive to d | 70,726,284 | | 71,214,398 | 2,245,538 | 73,459,936 | 31,412,209 | 8,472,828 | 33,574,899 | |

^{# -} The accounts have adequate current or anticipated resources and appropriation modifications will be made to account for this and other necessary appropriations.

BIG WALNUT LOCAL SCHOOL DISTRICT INVESTMENT PORTFOLIO

November 30, 2023

| | NO | ovember 30, 20 |)23 | | | | |
|--|-------------------------|------------------------------|-----------------|--------------|----------------------|-----------------|----------------------------|
| | | | <u>Purchase</u> | <u>Yield</u> | | Days to | Est. Interest |
| <u>Institution</u> | Instrument Type | <u>Cost Basis</u> | <u>Date</u> | <u>Rate</u> | <u>Maturity Date</u> | <u>Maturity</u> | Remaining |
| INTERIM FUNDS - General Operating Funds | | | | | | | |
| <u>Fifth Third Securities, Inc Investments</u> | | | | | | | |
| 5) U.S. Treasury Note | U.S. Treasurer | \$520,019.53 | 12/15/2021 | 0.65% | 12/31/2023 | 31 | \$3,671.88 |
| 6) U.S. Treasury Note | U.S. Treasurer | \$511,816.41 | 12/15/2021 | 0.81% | 6/30/2024 | 213 | \$7,652.99 |
| 7) U.S. Treasury Note | U.S. Treasurer | \$394,556.25 | 12/15/2021 | 0.88% | 9/15/2024 | 290 | \$9,193.75 |
| U.S. Treasury Note | U.S. Treasurer | \$496,210.94 | 11/9/2023 | 4.38% | 10/31/2024 | 336 | \$21,875.00 |
| U.S. Treasury Note | U.S. Treasurer | \$496,425.78 | 11/9/2023 | 4.50% | 11/30/2024 | 366 | \$22,500.00 |
| U.S. Treasury Note | U.S. Treasurer | \$494,726.56 | 11/9/2023 | 4.25% | 12/31/2024 | 397 | \$21,250.00 |
| U.S. Treasury Note | U.S. Treasurer | \$494,238.28 | 11/9/2023 | 4.13% | 1/31/2025 | 428 | \$20,625.00 |
| U.S. Treasury Note | U.S. Treasurer | \$198,750.00 | 11/9/2023 | 4.63% | 2/28/2025 | 456 | \$9,250.00 |
| Fifth Third Investment Total Subt | otal | \$3,606,743.75 | | | | | |
| RedTree Investment Group - Investments | | | | | | | |
| • | Certificates of Deposit | \$243,756.00 | 11/23/2022 | 4.85% | 11/25/2024 | 361 | \$23,654.55 |
| City National Bank Univest Bank & Trust Co | Certificates of Deposit | \$243,756.00 \$248,751.00 | 12/29/2022 | 4.65% | 12/30/2024 | 396 | \$23,034.33 \$19,173.00 |
| Royal Bank of Canada (RBC) | Commercial Paper | \$246,751.00 \$962,247.78 | 6/30/2023 | 5.79% | 2/29/2024 | 390 91 | \$19,173.00 |
| National Bank of Canada | Commercial Paper | \$484,373.06 | 7/13/2023 | 5.75% | 1/31/2024 | 62 | \$0.00 |
| JP Morgan | Commercial Paper | \$958,000.00 | 7/6/2023 | 5.85% | 4/1/2024 | 123 | \$0.00 |
| Bank of Montreal | Commercial Paper | \$478,737.50 | 7/10/2023 | 5.92% | 4/1/2024 | 123 | \$0.00 |
| MUFG Bank | Commercial Paper | \$479,047.92 | 7/13/2023 | 5.90% | 4/5/2024 | 127 | \$0.00 |
| Natixis NY | Commercial Paper | \$239,563.20 | 7/14/2023 | 5.90% | 4/5/2024 | 127 | \$0.00 |
| TD USA | Commercial Paper | \$478,775.00 | 7/13/2023 | 5.91% | 4/8/2024 | 130 | \$0.00 |
| Canadian Imp Holding | Commercial Paper | \$239,425.00 | 7/13/2023 | 5.89% | 4/19/2024 | 141 | \$0.00 |
| MUFG Bank | Commercial Paper | \$239,428.89 | 7/24/2023 | 5.93% | 4/19/2024 | 141 | \$0.00 |
| Bank of America | Commercial Paper | \$240,500.00 | 10/4/2023 | 5.93% | 5/31/2024 | 183 | \$0.00 |
| Natixis NY | Commercial Paper | \$478,978.61 | 9/11/2023 | 5.94% | 6/3/2024 | 186 | \$0.00 |
| TD USA | Commercial Paper | \$239,481.25 | 9/7/2023 | 5.86% | 6/3/2024 | 186 | \$0.00 |
| Bank of America | Commercial Paper | \$240,381.25 | 10/5/2023 | 5.93% | 6/4/2024 | 187 | \$0.00 |
| Toyota Motor Credit | Commercial Paper | \$239,464.18 | 10/3/2023 | 5.89% | 6/28/2024 | 211 | \$0.00 |
| Natixis NY | Commercial Paper | \$240,488.06 | 11/2/2023 | 5.88% | 7/1/2024 | 214 | \$0.00 |
| Bank of America | Commercial Paper | \$344,747.70 | 10/17/2023 | 5.92% | 7/12/2024 | 225 | \$0.00 |
| Bank of America | Commercial Paper | \$479,637.50 | 11/30/2023 | 5.66% | 8/26/2024 | 270 | \$0.00 |
| City of Farview Park | Municipal Bond | \$165,000.00 | 7/1/2021 | 0.35% | 12/1/2023 | 1 | \$858.84 |
| Federal Farm Credit Bank | U.S. Gov't Agency Note | \$229,650.40 | 7/26/2023 | 5.39% | 9/26/2024 | 301 | \$0.00 |
| 3) Federal Home Loan Bank | U.S. Gov't Agency Note | \$150,000.00 | 6/28/2021 | 0.40% | 6/28/2024 | 211 | \$1,095.00 |
| 4) Federal Home Loan Bank | U.S. Gov't Agency Note | \$260,000.00 | 8/26/2021 | 0.54% | 8/26/2024 | 270 | \$2,782.00 |
| Federal Farm Credit Bank | U.S. Gov't Agency Note | \$134,046.50 | 9/30/2022 | 4.25% | 9/30/2025 | 670 | \$14,343.75 |
| Federal Home Loan Bank | U.S. Gov't Agency Note | \$189,910.70 | 1/26/2023 | 4.75% | 3/8/2024 | 99 | \$9,025.00 |
| Federal Home Loan Bank | U.S. Gov't Agency Note | \$250,000.00 | 1/30/2023 | 5.00% | 1/26/2024 | 57 | \$12,361.11 |
| Federal Farm Credit Bank | U.S. Gov't Agency Note | \$298,137.00 | 3/30/2023 | 3.88% | 3/30/2026 | 851 | \$34,875.00 |
| Federal Home Loan Bank | U.S. Gov't Agency Note | \$200,000.00 | 7/26/2023 | 6.00% | 4/26/2027 | 1243 | 401/0/0100 |
| Federal Home Loan Bank | U.S. Agency Notes | \$307,536.90 | 9/27/2023 | 5.53% | 3/25/2026 | 846 | |
| 1) U.S. Treasury Note | U.S. Treasurer | \$249,658.20 | 6/30/2021 | 0.42% | 4/15/2024 | 137 | \$1,875.00 |
| Government Debt - Federal Agen | cy Subtotal | \$9,989,723.60 | | | | | . , |
| • | - | | | | | | |
| Cash Accounts | Chapter CAA | #220 475 74 | 11/00/0000 | 0.0707 | 10/1/0000 | 4 | 40.00 |
| 1) First Commonwealth Bank | Checking - SM | \$229,175.74 | 11/30/2023 | 0.06% | 12/1/2023 | 1 | \$0.38 |
| 2) Federated Govt Obligations Is | Money Market | \$67,416.03 | 11/30/2023 | 2.10% | 12/1/2023 | 1 | \$3.88 |
| 3) First American Obligations Fund | Money Market | \$31,086.79 | 11/30/2023 | 2.10% | 12/1/2023 | 1 | \$1.79 |
| 4) Star Ohio - General | Money Market | \$10,439,742.58 | 11/30/2023 | 2.28% | 12/1/2023 | 1 | \$652.13 |
| Cash Account Subtotal Total Interim Funds | | \$10,767,421.14 | | | | | |
| rotai internii i unus | | ψ <u>24,303,000.4</u> 7 | | | | | |
| ACTIVE FUNDS - General Operating Funds | | | | | | | |
| 1) First Commonwealth Bank | Checking - General | \$15,637,332.45 | 11/30/2023 | 0.02% | 12/1/2023 | 1 | \$8.57 |
| 2) First Commonwealth Bank | Checking - Payroll | \$346,522.00 | 11/30/2023 | 0.00% | 12/1/2023 | 1 | \$0.00 |
| Total Active Funds | | \$15,983,854.45 | | | | | |
| Total Active and Interim Funds - General Op | erating | \$40,347,742.94 | | 2.15% | | 85 | \$4,818,731.75 |

BIG WALNUT LOCAL SCHOOL DISTRICT CONSTRUCTION - INVESTMENT PORTFOLIO

November 30, 2023

| <u>Institution</u> | Instrument Type | <u>Cost Basis</u> | <u>Purchase</u> <u>Date</u> | <u>Yield</u> <u>Rate</u> | <u>Maturity</u> <u>Date</u> | <u>Days to</u> <u>Maturity</u> | Est. Earnings Remaining |
|---|-----------------|-------------------|--------------------------------|-----------------------------|--------------------------------|-----------------------------------|----------------------------|
| May 2019 - Bond Proceeds | | | | | | | |
| 8) First American Treasury Obligations Fund | Money Market | \$943,294.24 | 11/30/2023 | 2.10% | 12/1/2023 | 1 | \$54.27 |
| 9) Star Ohio - Construction Fund | Money Market | \$87,625.26 | 11/30/2023 | 2.28% | 12/1/2023 | 1 | \$5.47 |
| Subtotal | | \$1,030,919.50 | | | | | |
| Total May 2019 - Bond Proceeds | | \$1,030,919.50 | | | | | |
| Grand Total Construction Proceeds | S | \$1,030,919.50 | | 2.12% | | 1 | \$5,010,059.74 |

BIG WALNUT LOCAL SCHOOL DISTRICT INVESTMENT EARNINGS REVENUE

November 30, 2023

| Fund | Month to Date | Year to Date |
|----------------------------------|---------------|--------------|
| | | |
| General Fund (001) | \$132,385.93 | \$545,832.68 |
| Building Project Fund (004-9017) | \$5,412.60 | \$43,898.26 |
| Food Service Fund (006) | \$2,186.99 | \$11,882.08 |
| Sunbury Meadows CDA (022-9200) | \$106.95 | \$360.10 |
| Auxillary Services Fund (401) | \$0.00 | \$1,547.39 |
| | | |
| Total All Funds | \$140,092.47 | \$603,520.51 |

| Thank you for your review of the November 2023 Big Walnut Local School District Financial Report. |
|---|
| |



Big Walnut Local School District 110 Tippett Court Sunbury, OH 43074